

Type II heterojunction tunnel diodes based on GaAs for multi-junction solar cells: Fabrication, characterization and simulation

Kevin Louarn, Chantal Fontaine, Alexandre Arnoult, Dimitri Hapiuk, Christophe Licitra, Thierry Taliercio, Yann Claveau, François Olivié, Nicolas Cavassilas, François Piquemal, et al.

▶ To cite this version:

Kevin Louarn, Chantal Fontaine, Alexandre Arnoult, Dimitri Hapiuk, Christophe Licitra, et al.. Type II heterojunction tunnel diodes based on GaAs for multi-junction solar cells: Fabrication, characterization and simulation. 2016 IEEE Nanotechnology Materials and Devices Conference (NMDC), Oct 2016, Toulouse, France. pp.7777108, 10.1109/NMDC.2016.7777108. hal-01436488

HAL Id: hal-01436488 https://amu.hal.science/hal-01436488

Submitted on 26 Mar 2020

HAL is a multi-disciplinary open access archive for the deposit and dissemination of scientific research documents, whether they are published or not. The documents may come from teaching and research institutions in France or abroad, or from public or private research centers.

L'archive ouverte pluridisciplinaire **HAL**, est destinée au dépôt et à la diffusion de documents scientifiques de niveau recherche, publiés ou non, émanant des établissements d'enseignement et de recherche français ou étrangers, des laboratoires publics ou privés.

Type II heterojunction tunnel diodes based on GaAs for multijunction solar cells: Fabrication, characterization and simulation.

K. Louarn, C. Chantal, A. Arnoult, D. Hapiuk, C. Licitra, T. Taliercio, Y. Claveau, F. Olivié, N. Cavassilas, F. Piquemal, A.Bounouh and G. Almuneau

Abstract— In this work, Molecular Beam Epitaxy (MBE) grown tunnel junctions (TJs) based on GaAs(Sb)(In) materials are experimentally and numerically studied. From simple GaAs TJs grown with various n-doping levels, we develop a semiclassical interband tunneling model able to quantify the magnitude of the tunneling current density, which shows that direct interband tunneling is the predominant tunneling mechanism in GaAs tunnel junctions instead of trap-assistedtunneling mechanisms. Numerical simulations based on non equilibrium perturbation theory through Non Equilibrium Green's Functions (NEGF) and a multi-band kp hamiltonian that includes both gamma and L valleys were performed by the IM2NP (Marseille) and confirmed this result. In order to further improve the performance of the TJs, we are fabricating a type II tunnel heterojunction based on GaAsSb and InGaAs materials.

I. INTRODUCTION

Tunnel junctions are key devices for multi-junctions solar cells (MJSCs), in which they ensure the electrical serie connection between each subcells. In MJSCs, the subcells are designed and stacked to absorb a specific spectral domain of the solar spectrum, which enhanced the global absorption of the solar cell and reduce the thermalization losses making it possible to reach efficiency as high as 46% [1]. TJs consist in a P+/ N+ junction made of degenerately doped materials, thus enabling a "broken-gap" like band diagram in which carriers can tunnel from one band to the other one. In this work, we investigate the nature of the predominant tunneling mechanism based on experimental GaAs TJs in order to propose an improved GaAsSb / InGaAs TJ.

II. EXPERIMENTS

A. Fabrication of GaAs and type II heterojunction

6 GaAs TJs with various n-doping levels were fabricated on n-doped GaAs:Si substrates using a Riber 412 MBE

- K. Louarn, C. Chantal, A. Arnoult,, F. Olivie and G. Almuneau are with the LAAS-CNRS, Université de Toulouse, CNRS, UPS, Toulouse, France (e-mail:kevin.louarn@laas.fr)
- K. Louarn and F. Piquemal are with the LNE, 29 avenue Roger Hennequin, F-78197, Trappes, France.
- A. Bounouh is with the CEA LIST, Centre d'études, F-91400, Gif-sur-Yvette, France.
- Y. Claveau and N.Cavassilas are with the IM2NP, UMR CNRS 7334, Aix-Marseille Universite, Technopole de Chateau-Gombert, Batiment Neel, 60 Rue Frederic Joliot Curie, 13453 Marseille, France
- D. Hapiuk and C. Licitra are with the Laboratoire des Technologies de la Microélectronique-UMR 5129 CNRS, CEA-Grenoble, Leti-DTS, 17 Rue des Martyrs, F-38054 Grenoble, France
- T. Taliercio is with the IES, UMR-CNRS 5214, cc082, Université Montpellier 2, 34095 Montpellier Cedex 5, France

system. The P+ doping levels were fixed to $3x10^{19}$ cm⁻³ whereas the N+ doping levels were fixed in the range of $[4x10^{18}\text{cm}^{-3} - 9x10^{18}\text{cm}^{-3}]$. The structure were mesa-isolated in 800 μ m diameters circles and TiAu contacts were deposited on the top and the back of the structure.

B. Characterization of the doping levels and the electron effective masses

All the doping levels were previously calibrated on especially designed Hall calibration samples. Because of the reported variation of the electron effective mass in Si doped GaAs due to the non-parabolicity of the conduction band [2], IR reflectometry and ellipsometry were performed by the CEA-LETI and the IES on these samples in order to track the frequency of the Brewster mode, which is doping levels and effective mass dependant.

III. EXPERIMENTAL AND NUMERICAL MODELS

A. Presentation of the semi-classical tunneling model

As pointed out in [3], the physical nature of the transport mechanisms in TJs has been a subject of debate in the literature. Recent literature suspect that trap related mechanisms could be the predominant tunneling effect in such devices [4]. However, we presented in previous work [5] a direct interband tunneling model model able to quantify the current-voltage characteristics of GaAs tunnel junction from reliable materials data when the coupling between the Conduction Band (CB) and the Light-Holes Valence Band (LH-VB) is carefully taken into account by the Flitener's formula for the tunneling probability evaluation. As presented in figure 1, the model succeed in quantifying the current density of a P + (3x10¹⁹ cm⁻³) / N+ (4.5x10¹⁸ cm⁻³) when uncertainties up to 4% are considered on the N+ doping level.

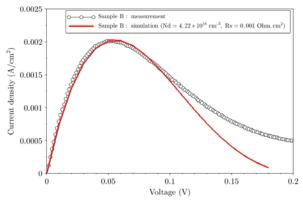


Figure 1: Experimental and simulated J-V characteristic of a GaAs TJ

B. Influence of the N+ doping level

The validity of the previously mentioned model was tested for a wide range of N+ doping levels. The evolution of the electron effective mass with the doping level in GaAs:Si was experimentally studied following the procedure described in II- B and taken into account in the modeling. The experimental evolution with the previously reported curve of [2] is represented in figure 1.

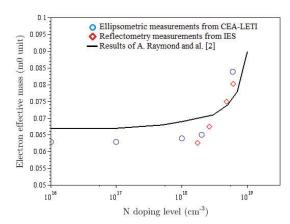


Figure 2: Electron effective mass dependence with N doping level in GaAs:Si

Such consideration of the electron effective mass evolution make it possible to accurately model TJs for N+ doping levels higher than $5x10^{18}$ cm⁻³, as shown on the example of figure 3.

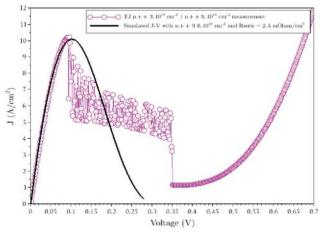


Figure 3:Experimental and simulated J-V characteristic of $a P + (3.10^{19} \text{ cm}^{-3}) / N + (9.10^{18} \text{ cm}^{-3}) \text{ TJ}$

C. Comparison with an NGEF based model

The previously reported experimental and numerical results were then confronted to a full quantum model developed by the IM2NP and based on the equilibrium perturbation theory through Non Equilibrium Green's Functions (NEGF) and a multi-band kp hamiltonian that includes both gamma and L valleys [6], in which no traps into the barrier are considered. As presented in figure 4, a

great agreement was found between the two simulated J-V characteristic and the experimental results for the TJ simulated in figure 1.

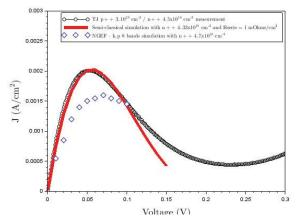


Figure 4: Comparison of the semi-classical model and the NGEF based model for the example of figure 1.

Such good matching between the two different models uphold the hypothesis that direct interband tunneling instead of trap assisted tunneling is the predominant tunneling mechanism in such GaAs TJs.

IV. CONCLUSION

Based on a wide range of experimental GaAs TJs devices, we had shown with the development of a simple semiclassical direct interband tunneling model and a full quantum approach that direct interband tunneling is probably responsible for the large current density in such devices. Based on this results, we are developing an improved TJ by the addition of In and Sb compounds in order to form a type II tunnel heterojunction.

ACKNOWLEDGMENT

This work was supported financially by the EURAMET agency in the frame of JRP ENG51 SolCell project, and by the ANRT-CIFRE. The authors also acknowledge the French RENATECH network for technological support. The EMRP is jointly funded by the EMRP participating countries within EURAMET and the European Union.

REFERENCES

- 1] F. Dimroth and al., *IEEE J. Photovoltaics* 6, no. 1, 343–49. (2016)
- [2] A Raymond, J L Robert and C Bernard, J. Phys. C: Solid State Phys., 12, 2289-2293 (1979)
- [3] Alex W. Walker, Olivier Th'eriault, Matthew M. Wilkins, *Member*, *IEEE*, Jeffrey F. Wheeldon, and Karin Hinzer, *IEEE journal of selected topics in Quantum Electronics*, 19, 4000508, (2013)
- [4] K. Jandieri, S. D. Baranovskii, O. Rubel, W. Stolz, F. Gebhard, W. Guter, M. Hermle, and A. W. Bett, *Appl. Phys. Lett.*, 92, 243504 (2008).
- [5] K. Louarn, C. Fontaine, A. Arnoult, F. Olivie, G. Lacoste, F. Piquemal, A. Bounoult, and G. Almuneau, Accepted in *Semicond. Sci. Tech.* (2016).
- [6] Nehari, K., N. Cavassilas, J.L. Autran, M. Bescond, D. Munteanu, and M. Lannoo, *SolidState Electron.* **50**, 4, 716 (2006).