

Mangrove soils: Who drives their recycling functions?

Mathieu Luglia, S. Criquet, Max Sarrazin, Fabio Ziarelli, Daniel Guiral

▶ To cite this version:

Mathieu Luglia, S. Criquet, Max Sarrazin, Fabio Ziarelli, Daniel Guiral. Mangrove soils: Who drives their recycling functions?. 4th International Multidisciplinary Conference on Hydrology and Ecology: Emerging Patterns, Breakthroughs and Challenges, May 2013, Rennes, France. 2013. hal-01451642

HAL Id: hal-01451642 https://amu.hal.science/hal-01451642

Submitted on 1 Feb 2017

HAL is a multi-disciplinary open access archive for the deposit and dissemination of scientific research documents, whether they are published or not. The documents may come from teaching and research institutions in France or abroad, or from public or private research centers. L'archive ouverte pluridisciplinaire **HAL**, est destinée au dépôt et à la diffusion de documents scientifiques de niveau recherche, publiés ou non, émanant des établissements d'enseignement et de recherche français ou étrangers, des laboratoires publics ou privés.




Mangrove soils Who drives their recycling functions?

Mathieu Luglia^{1*}, Stéven Criquet¹, Max Sarrazin², Fabio Ziarelli³, Daniel Guiral¹

¹ IMBE, UMR CNRS 7263/IRD 237/AMU/UAPV - Site de l'Etoile, FST de St-Jérôme, Case 421, F-13397 Marseille Cedex 20, France ² LAMA, US IRD 191 IMAGO - Centre IRD Guyane, F-97323 Cayenne Cedex, Guyane française ération des Sciences Chimiques de Marseille, FR 1739 AMU/CNRS - Site de l'Etoile, FST de St-Jérôme, Case 512, F-13397 Marseille Cedex 20, France ³ Spectropole, Fédération des Sciences Cl

* mathieu.luglia@imbe.fr

Introduction




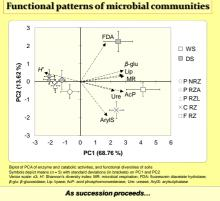
<text><text><text>



stage by micro-phytobenthos and mangrove of the rt of mud flat (Montabo's bay, january 2006)

Mangrove structure and plot characteristics





- * Enzyme activities and microbial respiration are higher
- Functional diversity shows an inverse pattern than enzy
- * No significant rhizospheric effect on functional patterns of P facies soils;
- * Functional patterns are maintained between the 2 hydro-

Conclusion

In pioneer stages, the microbial communities are fuelled and controlled by low contents and poor quality of soil TOC. Thus, they show low activities and are constrained to diversify their C-acquisition mechanisms resulting in high functional diversities. As mangrove succession proceeds inward, a TOC enrichment occurs which results in higher microbial activities. Concomitantly, an increased imprint of mangrove vegetation on SOM quality is revealed. These differences in organic sources and qualities lead to functional loss and specialization of thizospheric microbial communities and subsequently, evidence an enhancement of above-belowground functional linkages.

Objectives

Our objectives were to understand which environmental factors were the main drivers of the expression of microbial functions in these intertidal sediments. With this aim, we distinguished several classes of environmental factors potentially involved in regulation of microbial functions: > Mangrove evolutionary stages defined by 3 facies, *i.e.* pioneer (P, <1y), coppice (C, <5y) and young forest (F,

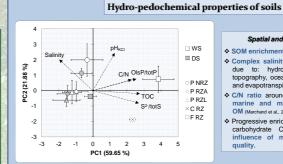
- <10y); Hydro-climatic conditions, *i.e.* two contrasted seasons: wet (WS) and dry (DS);
- Hydro- and pedochemical properties of soils, including qualitative characterization of soil OM (SOM) by SS ¹³C CP-MAS NMR spectroscopy;
- Rhizospheric effects.
- Functions of microbial communities investigated were:

 Interovation functional communities investigated were.
Wicrobial respiration (NR, Oxitop8):
Potential catabolic richness and diversity by community level physiological profiling (CLPP, Biolog EcoPlatesTM);
Activity of 6 enzymes involved in CNPS biogeochemical cycles. Activity of 6 enzym

- Types of soils investigated were Within P facies (3): a non-thizospheric soil (NRZ), thizospheric soils of Avicennia (RZA) and Laguncularia (RZL);
 C facies (1): an undifferentiated thizospheric soil (RZ); C facies (1): an undi
 F facies (1): RZ soil.

Study site

The study site is a fringing mangrove containing a mixed-species assemblage of Avicennia germinans and Laguncularia racemosa located in urban context in French Guiana (Montabo's bay, Cayenne). This mangrove results from a massive arrival of silt, which has begun to deposite since 2003, where 3 main facies occur corresponding to vegetation evolutionary stages.



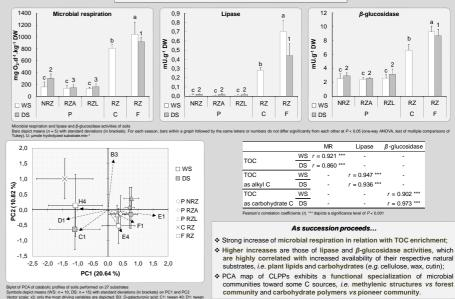
Spatial and seasonal variations

- SOM enrichment as succession proceeds; Complex salinity and nutrient fluctuations due to: hydro-climatic variation, micro topography, ocean-distance, vegetation cover and evapotranspiration, redox status (S²⁻);
- C/N ratio around 10 are representative of marine and micro-phytobenthos derived OM (Marchand et al., 2003; Debenay et al., 2007);
- Progressive enrichment of soils in alkyl C and carbohydrate C indicated an increa influence of mangrove inputs on SOM quality.

ets) on PC1 and PC2

			Molar C/N	TOC content (g.kg ⁻¹ DW)				Humification index
			Ratio	Total	As alkyl C	As carbohydrate C	As acid-soluble fraction	Ratio
ws .	Ρ	NRZ	11.9 ± 1.4 ab	14.7 ± 3.5 ^b	2.7	2.9	4.5	0.6
		RZA	10.4 ± 0.7 ^b	13.5 ± 1.5 ^b	3.8	2.4	2.9	1.0
		RZL	10.4 ± 0.8 ^b	12.9 ± 1.7 ^b	2.7	2.8	3.5	0.6
	С	RZ	11.9 ± 0.5 ab	19.9 ± 1.0^{a}	4.8	3.2	5.2	0.9
	F	RZ	12.0 ± 0.4 ^a	22.8 ± 1.6 ^a	6.9	4.8	4.2	1.0
DS		NRZ	10.4 ± 1.0 ^{ab}	13.7 ± 1.7 ^b	3.4	2.7	3.6	0.9
	Ρ	RZA	9.4 ± 0.8 ^b	12.3 ± 1.4 ^b	2.8	2.6	3.1	0.7
		RZL	9.6 ± 1.1 ab	13.3 ± 2.4 ^b	3.0	2.8	2.7	0.6
	F	RZ	11.1 ± 0.3 ^a	19.0 ± 1.5 ^a	6.1	3.8	3.6	1.1

Microbial function expression in relation with SOM



depicted; B3: D-ga ; H4: putression (in brackets) on PC1 and PC2 cturonic acid; C1: tween 40; D1: tv ale: x3; only the mos cyclodextrin: E4: L-t ng vanau. ine; F1: gly

Cretaces Curtia J.T., Montosh R.P., (1950) The interrelations of certain analytic and synthetic Debenay J.P., Jouanneau J.M., Sylvestre S., Weber O., Guiral D., (2007) Biological Logia M., Cingues S., Sarazai M., Zareli F., Guiral J. (2013) Functional patterns of Marchand C., Lailler-Vergès E., Batzer F., (2003) The composition of sodimentary of Marchand S., Lailler-Vergès E., Batzer F., (2003) The composition of sodimentary of Marchand C., Lailler-Vergès E., Batzer F., (2003) The composition of sodimentary of Marchand S., Lailler-Vergès E., Batzer F., (2003) The composition of sodimentary of Marchand C., Lailler-Vergès E., Batzer F., (2003) The composition of sodimentary of Marchand S., Lailler-Vergès E., Batzer F., (2003) The composition of sodimentary of Marchand S., Lailler-Vergès E., Batzer F., (2003) The composition of sodimentary of Marchand S., Lailler-Vergès E., Batzer F., (2003) The composition of sodimentary of Marchand S., Lailler-Vergès E., Batzer F., (2003) The composition of sodimentary of Marchand S., Lailler-Vergès E., Batzer F., (2003) The composition of sodimentary of Marchand S., Lailler-Vergès E., Batzer F., (2003) The composition of sodimentary of Marchand S., Lailler-Vergès E., Batzer F., (2003) The composition of sodimentary of Marchand S., Lailler-Vergès E., Batzer F., (2003) The composition of sodimentary of Marchand S., Lailler-Vergès E., Batzer F., (2003) The composition of sodimentary of Marchand S., Lailler-Vergès E., Batzer F., (2003) The composition of sodimentary of Marchand S., Lailler-Vergès E., Batzer F., (2003) The composition of sodimentary of the composition of the compositi origin of rhythmites in Journal of Coastal Research 23: 1431-1442 hangrove in French Guiana. Microbial Ecology, ngrove-fringed coast in French Guiana. Estuari

This work has been supported by the Programme Biodiversité Marine of the Direction de l'Environnement, de l'Aménagement et du Logement (DEAL) from French Guiana, and by the Institut de Recherche pour le Développement (IRD) from France