

Inertial Wave Turbulence Driven by Elliptical Instability

Thomas Le Reun, Benjamin Favier, Adrian J. Barker, Michael Le Bars

▶ To cite this version:

Thomas Le Reun, Benjamin Favier, Adrian J. Barker, Michael Le Bars. Inertial Wave Turbulence Driven by Elliptical Instability. Physical Review Letters, 2017, 119 (3), 10.1103/Phys-RevLett.119.034502. hal-01765103

HAL Id: hal-01765103 https://amu.hal.science/hal-01765103

Submitted on 13 Apr 2018

HAL is a multi-disciplinary open access archive for the deposit and dissemination of scientific research documents, whether they are published or not. The documents may come from teaching and research institutions in France or abroad, or from public or private research centers. L'archive ouverte pluridisciplinaire **HAL**, est destinée au dépôt et à la diffusion de documents scientifiques de niveau recherche, publiés ou non, émanant des établissements d'enseignement et de recherche français ou étrangers, des laboratoires publics ou privés.

Inertial Wave Turbulence Driven by Elliptical Instability

Thomas Le Reun, ¹ Benjamin Favier, ¹ Adrian J. Barker, ² and Michael Le Bars ¹

¹ Aix Marseille Univ, CNRS, Centrale Marseille, IRPHE UMR 7342, Marseille, France

² Department of Applied Mathematics, School of Mathematics, University of Leeds, Leeds LS2 9JT, United Kingdom (Received 2 November 2016; published 21 July 2017)

The combination of elliptical deformation of streamlines and vorticity can lead to the destabilization of any rotating flow via the elliptical instability. Such a mechanism has been invoked as a possible source of turbulence in planetary cores subject to tidal deformations. The saturation of the elliptical instability has been shown to generate turbulence composed of nonlinearly interacting waves and strong columnar vortices with varying respective amplitudes, depending on the control parameters and geometry. In this Letter, we present a suite of numerical simulations to investigate the saturation and the transition from vortex-dominated to wave-dominated regimes. This is achieved by simulating the growth and saturation of the elliptical instability in an idealized triply periodic domain, adding a frictional damping to the geostrophic component only, to mimic its interaction with boundaries. We reproduce several experimental observations within one idealized local model and complement them by reaching more extreme flow parameters. In particular, a wave-dominated regime that exhibits many signatures of inertial wave turbulence is characterized for the first time. This regime is expected in planetary interiors.

DOI: 10.1103/PhysRevLett.119.034502

The elliptical instability is a fundamental mechanism of importance in a wide range of fluid phenomena. Originally described in the context of strained vortices [1], it has been studied in various situations, such as in vortex dipoles and in wakes. More generally, it has been proposed as a general process to transfer energy to smaller scales in turbulence (see [2] and references within). It is important for geophysical fluid dynamics because it can drive flows in planetary cores subjected to tidal deformations [3-6]. It has been invoked to explain the magnetic field of the early Moon [7] and Earth [8]. This instability develops in rotating fluids when the streamlines are deformed into ellipses. Its linear growth, due to the resonance of two inertial waves with the elliptical basic flow, is well described both theoretically [2,9–11] and experimentally [3–5,12]. The nonlinear saturation of the elliptical instability remains poorly understood, but it is the relevant regime to describe vortex core breakdown [13], as well as dissipation and magnetic field generation in planetary cores [14].

Simulations and experiments of the elliptical instability exhibit a variety of nonlinear behaviors, depending on the values of the control parameters (the ellipticity of the streamlines and the viscosity) and on the geometry. The saturation of the instability can lead to either sustained flows [15–17] or cyclic behaviors between laminar and turbulent states [12,18–20], reminiscent of the "resonant collapse" of inertial waves observed by McEwan [21]. The presence or absence of geostrophic modes appears to be important, but the diversity remains to be explained in detail. Indeed, each inertial wave excited by elliptical instability of the base flow can be itself unstable to a triadic resonance with another pair of inertial waves [22]: these secondary instabilities have

been observed both numerically [17,23] and experimentally [24]. Whether these multiple resonances asymptotically lead to a wave turbulence regime [25,26], similar to the recently observed regimes with flexural waves in plates [27], gravity-capillary waves [28], and internal waves [29], remains to be seen. Barker and Lithwick [19], in their local model of the elliptical instability, nonetheless showed that strong geostrophic flows emerge during the saturation and disrupt the inertial wave resonances, leading instead to growth and decay cycles. This competition between dominant geostrophic modes and inertial waves is reminiscent of the duality observed in rotating turbulence where, on one hand, geostrophic flows are widely observed [30], and on the other hand, inertial waves have been shown to survive on top of the turbulent background [31–34]. Conversely from experiments and numerical simulations of rotating turbulence, where energy is injected arbitrarily into both vortices and inertial waves through an external artificial forcing, the elliptical instability provides a natural mechanism that initially injects energy into a few inertial waves only, whose properties can be theoretically predicted.

We focus here on the instabilities growing from a base flow made of solid body rotation at frequency Ω plus an elliptic deformation rotating at frequency n. Both solid-body rotation and deformation are aligned with the vertical axis. In the frame rotating with the deformation, the base flow U_b reads [19]

$$U_b = -\gamma \beta \begin{bmatrix} \sin(2\gamma t) & \cos(2\gamma t) & 0 \\ \cos(2\gamma t) & -\sin(2\gamma t) & 0 \\ 0 & 0 & 0 \end{bmatrix} \begin{bmatrix} x \\ y \\ z \end{bmatrix} = A(t)x, \quad (1)$$

034502-1

where we have introduced $\gamma \equiv (\Omega - n)$ and β the ellipticity. This base flow can be seen as a local model of a periodically strained vortex [10] or of a tidally deformed planetary core [19] and is a nonlinear inviscid solution of the Navier-Stokes equations written in the rotating frame. It is responsible for the parametric subharmonic excitation of two inertial waves with frequencies close to γ , provided $|\gamma| < 2\Omega$ [6]. The dynamics of the perturbation u around the base flow U_b is governed by the following set of equations:

$$\partial_t \mathbf{u} + (\mathbf{U}_b \cdot \nabla) \mathbf{u} + (\mathbf{u} \cdot \nabla) \mathbf{U}_b + (\mathbf{u} \cdot \nabla) \mathbf{u} + 2\Omega \times \mathbf{u}$$

= $-\nabla \Pi + \nu \nabla^2 \mathbf{u}$ (2)

$$\nabla \cdot \boldsymbol{u} = 0, \tag{3}$$

where Π is the modified pressure, ensuring the incompressibility of the dynamics, and ν is the constant kinematic viscosity. We assume that the flow is homogeneous, thus enabling us to carry out pseudospectral direct numerical simulations of Eqs. (2)–(3) in a so-called periodic shearing box. This is achieved using the SNOOPY code, introduced by Lesur [35] and adapted to the study of the elliptical instability by Barker [19]. The perturbed flow is solved in a cubic box of size L with periodic boundary conditions in all three directions. Lengths and time are normalized by L and Ω^{-1} , respectively. Simulations are initiated from a broadband noise for wave numbers $4 \le k/(2\pi) \le 20$, though we obtain the same results if we instead adopt white noise. The control parameters are the normalized differential rotation γ/Ω , the ellipticity β , which can be regarded as an input Rossby number, and the local Ekman number based on the box size $E \equiv \nu/(\Omega L^2)$. In the following, we choose $\beta = 5 \times 10^{-2}$, $10^{-6} \le E \le 10^{-5}$, and γ/Ω is set to 1.5. The spatial resolution is up to 512 grid points in each direction (see details in Supplemental Material [36]).

Contrary to previous global DNS [17,37], we focus on values of β as small as possible as it is below 10^{-3} in planetary interiors. The value of E is a compromise between our desire to make the flow fully turbulent but have the simulation well resolved. This number is usually

between 10^{-15} and 10^{-10} in planetary cores, essentially because of their massive size (see Supplemental Material for further information [36]). The ratio γ/Ω is set sufficiently high to avoid time scale separation between the forcing and rotation. The growth rate of the elliptical instability is an increasing function of $\gamma\beta$ [2]; the value 1.5 produces rapid turbulent saturation and ensures the selection of a mode with a reasonably small wavelength compared to L. Other forcing frequencies have been considered (see, e.g., Supplemental Material [36] for $\gamma/\Omega=1$), and the results are qualitatively unchanged.

Snapshots of the evolving flow are displayed in Fig. 1, with the kinetic energy of the fluctuating velocity field decomposed into the geostrophic and the residual nongeostrophic 3D components. As previously shown in [19], we first observe the exponential growth of a few planar waves [Fig. 1(a)], whose wave number $k_{\rm res}/(2\pi)$ is between 6 and 7, thus ensuring a reasonable scale separation between the small-scale resonating waves and the size of the periodic box. The growth rate of the instability is consistent with theoretical estimates [9,10], taking into account the bulk viscous damping. The geostrophic component grows at twice the instability growth rate, which confirms that it is driven by the direct nonlinear interactions of the resonant inertial waves and not by a secondary instability [22]. While the nonlinear interactions of inertial waves cannot lead to geostrophic modes with asymptotically low Rossby [39], this is not true for our simulation at a finite Rossby number. In the saturated phase, Fig. 1(b) reveals the emergence of strong columnar vortices aligned with and invariant along the axis of rotation, as observed in [[19] Fig. 5]. The energy stored in the geostrophic modes is comparable to the energy in the rest of the flow. Similarly to what is observed in forced rotating turbulence [31,40] or rapidly rotating thermal convection [41-43], a nonlocal inverse cascade of the geostrophic modes takes place until, at $t \approx 120$ rotations onwards, one single large-scale vortex, or condensate, remains [Fig. 1(c)]. Consequently, the kinetic energy of the nongeostrophic component drops by two orders of magnitude.

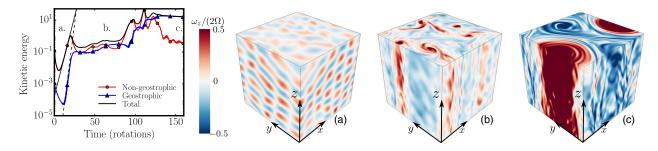


FIG. 1. Left: typical evolution of the volume-averaged kinetic energy for $E=10^{-5}$ and a 256^3 resolution from the exponential growth of a few waves (a) to its nonlinear saturation (b) and (c). Continuous and dashed lines account for exponential growth with rates 2σ and 4σ , respectively, with σ the theoretical viscous growth rate of the instability. The velocity amplitudes are normalized by $k_{\rm res}^{-1}\Omega$. Right: corresponding typical snapshots of the vertical vorticity normalized by the background vorticity.

Although they are the primary structures during the exponential growth phase of the instability, the latter result shows that inertial waves are no longer the main contribution to the flow during the late stages of the saturation. Following [31,32], we analyze how the kinetic energy is located around the dispersion relation of inertial waves given by $\omega = \pm 2\cos\theta$, where ω is the dimensionless frequency, and θ is the angle between the wave vector and the rotation axis. This is achieved by computing the spatiotemporal Fourier transform $\hat{u}(k,\omega)$ of the velocity field u(x, t) and summing contributions associated with the same angle θ . The spectral energy $|\hat{\boldsymbol{u}}(\theta,\omega)|^2$ resulting from this approach is displayed in Fig. 2. During the growth phase (t = 10 to t = 30 in Fig. 1), most of the energy is localized on the dispersion relation at the frequencies $\pm \gamma/\Omega$ [Fig. 2(a)], as expected from the temporal resonance condition with the base flow frequency 2γ [2,6]. In the early times of the saturated phase (t = 50 to t = 105 in Fig. 1), the geostrophic flow grows in amplitude, and departure from the dispersion relation is observed while the energy remains localized close to frequencies around γ/Ω [Fig. 2(b)]. We interpret this result as follows: the base flow excites one particular frequency (fixed by the initial resonance condition with the base flow), while the wave vectors adapt themselves to interact with the growing geostrophic modes, whose energy is localized at $\theta \approx \pi/2$. The geostrophic flow is dominantly cyclonic, as commonly observed in the rotating turbulence [44,45], and the increased apparent vorticity induces a shift toward larger values of θ . As the geostrophic vortices grow in amplitude in phase c (from t = 140 onwards in Fig. 1), no inertial wave can be clearly identified [Fig. 2(c)]. Correspondingly, the nongeostrophic kinetic energy decreases, as observed in Fig. 1. After a viscous time scale, the geostrophic correction to the base flow is eventually dissipated, leading to another resonance and so on (more details about these cycles can be found in [19]).

In the following, we question the universality of these results. Our simulations are designed to study locally the properties of the flow in a wider container. As the geostrophic modes are invariant along the rotation axis, they should connect with boundaries. This interaction induces a secondary flow known as Ekman pumping, which acts as a bulk friction on these modes. As is routinely done in quasigeostrophic models of rapidly rotating fluids [46] and in confined inertial wave turbulence [47], an additional term is, therefore, added to the dynamics of the geostrophic part of the flow u_G , which reads (in appropiate units) as [48]

$$\mathcal{F}[\boldsymbol{u}_G] = -\sqrt{E}(L/h)\boldsymbol{u}_G = -\sqrt{E}f_r\boldsymbol{u}_G. \tag{4}$$

Here, h is the height of the container along the rotation axis. In Fourier space, (4) is tantamount to adding a term $-f_r E^{1/2} \hat{\boldsymbol{u}}(\boldsymbol{k})$ for modes with $k_z = 0$. Several additional reasons exist for controlling the growth of geostrophic modes. First, columnar vortices are typically not observed in global simulations. Instead, geostrophic modes emerge as steady axisymmetric flows, which do not necessarily inhibit the instability mechanism [17] (but see [20]). Moreover, the inverse cascade shown in Fig. 1 inevitably leads to vortices of an extent similar to the size of the box. which is unphysical. The same issue arises in twodimensional turbulence, where it is solved adding largescale friction [49]. Lastly, additional physics, such as imposing a background magnetic field [15,43], can also be responsible for precluding the emergence of large-scale geostrophic flows. The friction coefficient f_r , which, in the case of Ekman pumping, stands for the ratio L/h, is left here as a parameter to control the relative importance of the geostrophic modes in the saturated flow. We expect other mechanisms of specific dissipation (see, e.g., magnetic [15,43], quadratic, scale dependant) to lead to similar results.

The simulations hereafter are carried out with $f_r = 10^{-2}$ and $f_r = 1$. We now set the Ekman number E to 3×10^{-6} and the resolution to 512^3 . These extreme parameters could not be reached previously since the transition from phase b to c (see Fig. 1) was then too difficult to resolve. For comparison, the simulations with friction corresponding to Fig. 1 can be found in Supplemental Material [36].

As displayed in Fig. 3, both relatively strong $(f_r = 1)$ and weak $(f_r = 10^{-2})$ selective damping of the geostrophic

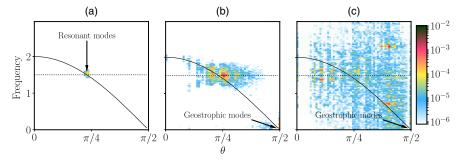


FIG. 2. Spectral energy [normalized by $(k_{\rm res}^{-1}\Omega)^2$] as a function of the frequency in spin units and the angle between the wave vector and the rotation axis θ for $k/(2\pi) \in [3,20]$. The three figures correspond to the three stages identified in Fig. 1. The continuous line represents the inertial wave dispersion relation, and the dotted one highlights the resonant frequency $\gamma/\Omega = 1.5$.

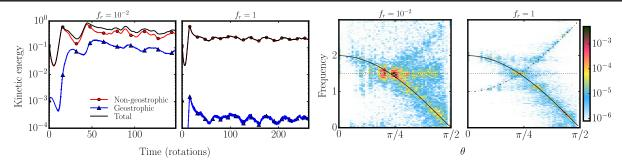


FIG. 3. Left: contributions to the kinetic energy of the flow for two different values of the friction parameter, with $E=3\times10^{-6}$ and 512^3 resolution. Right: corresponding spectral energies processed over the saturated phase. For $f_r=1$, the dashed line gives the location of secondary nonresonant interactions of the wave with the base flow $-2\cos\theta+2\gamma/\Omega$. The dotted horizontal lines locate the resonance frequency γ/Ω .

modes leads to significant reduction of the geostrophic energy, but it does not affect the total energy, which remains similar to what was obtained previously in the early saturation phase (denoted as b in Fig. 1). Moreover, the energy is maintained throughout the simulation. The kinetic energy of the flow is now sharply located around the dispersion relation, not only at the resonance frequency, but at many frequencies consistent with the dispersion relation of inertial waves. Other mirroring locations of the energy can be noticed (see dashed line in Fig. 3); they are understood as nonresonant interactions between the waves and the base flow with frequencies $-2\cos\theta + 2\gamma/\Omega$. Energy focusing along the dispersion relation was observed in [31], but in their case, energy was injected randomly into the system. In our case, all the waves excited at frequencies different from the resonant frequency must be produced by nonlinear resonant interactions; hence, energy focusing around the dispersion relation provides strong evidence to support the existence of inertial wave turbulence driven by elliptical instability.

We further investigate the creation of small scales when the geostrophic modes are subdominant by plotting the Rossby number as a function of the wave number k, computed as $\text{Ro}(k) = kE(k)^{1/2}/\Omega$, E(k) being the isotropic energy spectrum. This is displayed in Fig. 4 and

suggests that for asympotically low Ekman numbers, Ro(k) is constant and less than unity beyond the resonant scale. Hence, nonlinear interactions are weak, and rotation affects all scales; this result is completely different from the Zeman phenomenology of forced rotating turbulence [30], according to which, isotropic Kolmogorov-like turbulence should be recovered at small scales, but is consistent with the phenomenological approach of Zhou predicting a k^{-2} for the kinetic energy spectrum [50].

To conclude, our results not only clarify the various saturation regimes of the elliptical instability observed in experiments and numerical simulations, but they also provide a new approach to disentangle wave and vortices in any situation involving rotating turbulence. Depending on the relative importance of the geostrophic flows, one can observe intermittent behavior or quasistationary states close to inertial wave turbulence, provided that the input Rossby number (or equivalently β) is low enough. As shown here, the fundamental quantity to be considered is, therefore, the ratio between geostrophic flows and 3D modes, which depends on the specifics of the considered system and has been mostly neglected when comparing different rotating turbulence configurations. In previous experiments and simulations in spherical or ellipsoidal geometries, the geostrophic modes resulting from the nonlinear interactions

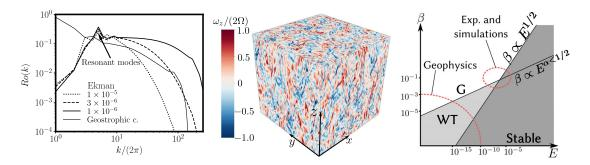


FIG. 4. Left: scale dependence of Rossby number for $\beta = 5 \times 10^{-2}$ and $f_r = 1$ for $E = 10^{-5}$, 3×10^{-6} , 10^{-6} ; results from the geostrophic saturation [Fig. 1(c)] are shown for comparison. Center: vertical vorticity in the $E = 10^{-6}$ case. Right: schematic diagram illustrating where the geostrophic and wave turbulence regimes can be expected, depending on β and E. WT and G stand for wave turbulence and geostrophic types of saturation, respectively.

of inertial waves manifest themselves as zonal flows, i.e., mean steady axisymmetric flows pervading the fluid interior [16,17,51-53] (see [54], however). Their amplitudes tend to be proportional to $\beta^2 E^{-\alpha}$, with α ranging from 0 to 2 [52,55,56], depending on the excitation frequency. Since the amplitude of the rms velocity scales like β [19,53], the ratio of the geostrophic zonal flows to the 3D modes is, therefore, proportional to $\beta E^{-\alpha}$. As the elliptical instability grows, provided $\beta > E^{1/2}$ [5], we conclude that for $\alpha < 1/2$, there exists a regime where inertial wave turbulence is expected at low β and E—see right panel of Fig. 4. Inertial wave turbulence can, therefore, be expected in planetary cores and more generally, in rotating turbulent flows. This new turbulence regime has to be studied in detail in order to understand both dynamos [57,58] and dissipation driven by the elliptical instability. In the general framework of rotating fluid turbulence, our study indicates that mechanisms controlling the growth of geostrophic modes completely determine the nature of turbulence between quasi-two-dimensional and wave turbulence.

We acknowledge support from the European Research Council (ERC) under the European Union's Horizon 2020 research and innovation program (Grant Agreement No. 681835-FLUDYCO-ERC-2015-CoG). We acknowledge support from IDRIS (Institut du Développement et des Ressources en Informatique Scientifique) for computational time on Turing (Projects No. 100508 and 100614) and from the HPC resources of Aix-Marseille Université (Projects No. 15b011 and 16b020), financed by the project Equip@Meso ANR-10-EQPX-29-01) of the Investissements d'Avenir, supervised by the Agence Nationale pour la Recherche. A. J. B. is supported by a Leverhulme Trust Early Career Fellowship.

- [1] B. J. Bayly, Phys. Rev. Lett. 57, 2160 (1986).
- [2] R. R. Kerswell, Annu. Rev. Fluid Mech. 34, 83 (2002).
- [3] L. Lacaze, P. Le Gal, and S. Le Dizès, Phys. Earth Planet. Inter. **151**, 194 (2005).
- [4] M. Le Bars, S. Le Dizès, and P. Le Gal, J. Fluid Mech. 585, 323 (2007).
- [5] M. Le Bars, L. Lacaze, S. Le Dizès, P. Le Gal, and M. Rieutord, Phys. Earth Planet. Inter. **178**, 48 (2010).
- [6] M. Le Bars, D. Cébron, and P. Le Gal, Annu. Rev. Fluid Mech. 47, 163 (2015).
- [7] M. Le Bars, M. A. Wieczorek, Ö Karatekin, D. Cébron, and M. Laneuville, Nature (London) 479, 215 (2011).
- [8] D. Andrault, J. Monteux, M. Le Bars, and H. Samuel, Earth Planet. Sci. Lett. **443**, 195 (2016).
- [9] A. D. D. Craik, J. Fluid Mech. 198, 275 (1989).
- [10] S. Le Dizès, Phys. Fluids 12, 2762 (2000).
- [11] D. Cébron, S. Vantieghem, and W. Herreman, J. Fluid Mech. 739, 502 (2014).

- [12] C. Eloy, P. Le Gal, and S. Le Dizès, Phys. Rev. Lett. 85, 3400 (2000).
- [13] N. Schaeffer and S. Le Dizès, J. Fluid Mech. 646, 471 (2010).
- [14] R. R. Kerswell and W. V. R. Malkus, Geophys. Res. Lett. 25, 603 (1998).
- [15] A. J. Barker and Y. Lithwick, Mon. Not. R. Astron. Soc. 437, 305 (2014).
- [16] A. M. Grannan, M. Le Bars, D. Cébron, and J. M. Aurnou, Phys. Fluids 26, 126601 (2014).
- [17] B. Favier, A. M. Grannan, M. Le Bars, and J. M. Aurnou, Phys. Fluids **27**, 066601 (2015).
- [18] W. V. R. Malkus, Geophys. Astrophys. Fluid Dyn. 48, 123 (1989).
- [19] A. J. Barker and Y. Lithwick, Mon. Not. R. Astron. Soc. 435, 3614 (2013).
- [20] A. J. Barker, Mon. Not. R. Astron. Soc. 459, 939 (2016).
- [21] M. D. McEwan, J. Fluid Mech. 40, 603 (1970).
- [22] R. R. Kerswell, J. Fluid Mech. 382, 283 (1999).
- [23] D. M. Mason and R. R. Kerswell, J. Fluid Mech. 396, 73 (1999).
- [24] C. Eloy, P. Le Gal, and S. Le Dizès, J. Fluid Mech. 476, 357 (2003).
- [25] S. Galtier, Phys. Rev. E 68, 015301(R) (2003).
- [26] F. Bellet, F. S. Godeferd, J. F. Scott, and C. Cambon, J. Fluid Mech. 562, 83 (2006).
- [27] B. Miquel and N. Mordant, Phys. Rev. Lett. 107, 034501 (2011).
- [28] Q. Aubourg and N. Mordant, Phys. Rev. Lett. 114, 144501 (2015).
- [29] C. Brouzet, E. V. Ermanyuk, S. Joubaud, I. Sibgatullin, and T. Dauxois, Europhys. Lett. **113**, 44001 (2016).
- [30] F. S. Godeferd and F. Moisy, Appl. Mech. Rev. 67, 030802 (2015).
- [31] E. Yarom and E. Sharon, Nat. Phys. 10, 510 (2014).
- [32] P. C. di Leoni, P. J. Cobelli, P. D. Mininni, P. Dmitruk, and W. H. Matthaeus, Phys. Fluids 26, 035106 (2014).
- [33] A. Campagne, B. Gallet, F. Moisy, and P.-P. Cortet, Phys. Rev. E **91**, 043016 (2015).
- [34] B. Favier, F. S. Cambon, and C. Godeferd, Phys. Fluids **22**, 015101 (2010).
- [35] G. Lesur and P.-Y. Longaretti, Mon. Not. R. Astron. Soc. **378**, 1471 (2007).
- [36] See Supplemental Material, at http://link.aps.org/supplemental/10.1103/PhysRevLett.119.034502 for further informations about the numerical methods and the control parameters along with additional simulations, which includes Refs. [37,38].
- [37] D. Cébron, M. Le Bars, J. Leontini, P. Maubert, and P. Le Gal, Phys. Earth Planet. Inter. **182**, 119 (2010).
- [38] D. Cébron, M. Le Bars, C. Moutou, and P. Le Gal, Astron. Astrophys. **539**, A78 (2012).
- [39] H. P. Greenspan, J. Fluid Mech. 36, 257 (1969).
- [40] A. Campagne, B. Gallet, F. Moisy, and P.-P. Cortet, Phys. Fluids **26**, 125112 (2014).
- [41] S. Stellmach, M. Lischper, K. Julien, G. Vasil, J. S. Cheng, A. Ribeiro, E. M. King, and J. M. Aurnou, Phys. Rev. Lett. 113, 254501 (2014).
- [42] B. Favier, L. J. Silvers, and M. R. E. Proctor, Phys. Fluids 26, 096605 (2014).

- [43] C. Guervilly, D. W. Hughes, and C. A. Jones, Phys. Rev. E 91, 041001 (2015).
- [44] F. S. Godeferd and L. Lollini, J. Fluid Mech. 393, 257 (1999).
- [45] L. M. Smith and Y. Lee, J. Fluid Mech. 535, 111 (2005).
- [46] N. Schaeffer and P. Cardin, Phys. Fluids 17, 104111 (2005).
- [47] J. F. Scott, J. Fluid Mech. 741, 316 (2014).
- [48] J. Pedlosky, Geophysical Fluid Dynamics (Springer, New York, 1987).
- [49] G. Boffetta and R. E. Ecke, Annu. Rev. Fluid Mech. 44, 427 (2012).
- [50] Y. Zhou, Phys. Fluids 7, 2092 (1995).
- [51] J. Noir, D. Cébron, M. Le Bars, A. Sauret, and J.M. Aurnou, Phys. Earth Planet. Inter. 204–205, 1 (2012).

- [52] C. Morize, M. Le Bars, P. Le Gal, and A. Tilgner, Phys. Rev. Lett. 104, 214501 (2010).
- [53] A. M. Grannan, B. Favier, M. Le Bars, and J. M. Aurnou, Geophys. J. Int. 208, 1690 (2017).
- [54] Y. Lin, P. Marti, J. Noir, and A. Jackson, Phys. Fluids 28, 066601 (2016).
- [55] A. Sauret, M. Le Bars, and P. Le Gal, Geophys. Res. Lett. 41, 6078 (2014).
- [56] B. Favier, A. J. Barker, C. Baruteau, and G. I. Ogilvie, Mon. Not. R. Astron. Soc. 439, 845 (2014).
- [57] H. K. Moffatt, J. Fluid Mech. 44, 705 (1970).
- [58] O. P. Bardsley and P. A. Davidson, J. Fluid Mech. 805, R2 (2016).