

Soil scarification favors natural regeneration of Pinus pinea in Lebanon forests: Evidences from field and laboratory experiments

Joseph Nakhoul, Mathieu Santonja, Catherine Fernandez, Stephane Greff, Anne Bousquet-Mélou, Sylvie Dupouyet, Nabil Nemer, Salim Kattar, Jihad Abboud, Bernard Prévosto

▶ To cite this version:

Joseph Nakhoul, Mathieu Santonja, Catherine Fernandez, Stephane Greff, Anne Bousquet-Mélou, et al.. Soil scarification favors natural regeneration of Pinus pinea in Lebanon forests: Evidences from field and laboratory experiments. Forest Ecology and Management, 2020, 459, pp.117840. 10.1016/j.foreco.2019.117840. hal-02436399

HAL Id: hal-02436399 https://amu.hal.science/hal-02436399

Submitted on 13 Jan2020

HAL is a multi-disciplinary open access archive for the deposit and dissemination of scientific research documents, whether they are published or not. The documents may come from teaching and research institutions in France or abroad, or from public or private research centers. L'archive ouverte pluridisciplinaire **HAL**, est destinée au dépôt et à la diffusion de documents scientifiques de niveau recherche, publiés ou non, émanant des établissements d'enseignement et de recherche français ou étrangers, des laboratoires publics ou privés. Title: Soil scarification favors natural regeneration of *Pinus pinea* in Lebanon forests:
 evidences from field and laboratory experiments

3

Authors: Joseph Nakhoul¹, Mathieu Santonja², Catherine Fernandez², Stéphane Greff², Anne
Bousquet-Mélou², Sylvie Dupouyet², Nabil Nemer³, Salim Kattar⁴, Jihad Abboud⁴, Bernard
Prévosto¹

7

8 Addresses:

- 9 1. INRAE, Aix Marseille Univ, UR RECOVER, 3275 route de Cézanne CS 40061, F-13182
- 10 Aix-en-Provence cedex 5, France.
- 11 2. Aix Marseille Univ, Avignon Université, CNRS, IRD, IMBE, Marseille, France.
- 12 3. Holy Spirit University of Kaslik USEK, Kaslik, Jounieh, Lebanon
- 13 4. Faculty of Agronomy, Lebanese University, Dekwaneh, Lebanon.

15 Abstract

Pinus pinea is an important species for ecological and economic reasons in the Mediterranean 16 area and especially in Lebanon. However, conditions of its natural regeneration have received 17 little attention. Our study aimed to test the influence of soil disturbances, predation and 18 19 autotoxicity on pine regeneration. A seed sowing field experiment was conducted in a mature stand in which two types of soil disturbances were tested (soil scarification and litter burning) 20 in presence or absence of predation. In addition, a laboratory experiment evaluating the 21 22 influence of litter (present, absent or burned) and green needle leachates (i.e. in order to mimic potential autotoxicity) on seed germination and seedling growth was conducted. Results 23 showed a strong effect of soil disturbance, in particular soil scarification which promoted 24 seedling emergence and early survival, whereas the role of predation was low. Forty to sixty 25 days after seed installation, seedling density peaked at 14.9 ± 0.4 seedling.m⁻² in the 26 27 scarification treatment, 13.1 ± 0.4 in the burning treatment and 8.4 ± 0.4 in the control treatment. However, an unexpected high mortality rate was recorded at the end of the field experiment in 28 29 all treatments, as after seven months seedling density dropped to 0.2 ± 0.02 . In the laboratory experiment, we emphasized an autotoxic effect of green needle aqueous extract on seed 30 germination and seedling growth in the presence of litter. This allelopathic effect could be 31 potentially linked to the presence of quinic acid which was measured as the major metabolite 32 33 detected in needle aqueous extracts. In conclusion, we recommend soil preparation treatments to favor seedling emergence in combination with thinning to achieve seedling development on 34 the long term. 35

36

Key words: Soil disturbances, allelopathic effect, seedling emergence, seedling survival,
germination, litter burning.

40 **1. Introduction**

Natural regeneration of a plant species is the renewal of a stand by its own seeds in a 41 natural way without intervention of any artificial agent (Ford-Robertson, 1971). This process 42 includes seed production and dispersal, seed germination, establishment and seedling growth 43 (Madsen and Larsen, 1997). Germination, which plays a major role in the success of natural 44 regeneration since it controls seedling emergence (Baskin and Baskin, 2001), is a physiological 45 process that allows the transition of latent life of a seed to seedling development and represents 46 47 a very vulnerable and sensitive phase (Harper, 1977). In the broadest sense, germination often refers to two main stages. The first stage includes the physiological events occurring in imbibed 48 seeds which led to the emergence of a radicle (germination *sensu stricto*) while the second stage 49 refers to the emergence of the aerial part (emergence). It is in fact an irreversible process 50 51 (Bewley and Black, 1994) and therefore any spatiotemporal disturbance will lead to death with 52 cascading negative impact on population recruitment (Harper, 1977; Silvertown and 53 Charlesworth, 2001). Also, it is considered as crucial as high mortality rates that happen during 54 it are linked to competition by the ground vegetation and/or predation (Harper, 1977; Nambiar 55 and Sands, 1993; Castro et al., 2002). A major ecological filter to overcome is a successful seedling establishment which is very connected to events happening in early life stages of plants 56 (Suding and Goldberg, 1999; Burt-Smith and Tilman, 2003) and dependent to both climatic and 57 58 soil characteristics (Rojo and Montero, 1996; Manso et al., 2009). In addition, seed germination and seedling establishment are under control of various environmental factors, including 59 essentially air temperature, soil humidity and light access (Mayer and Poljakoff-Mayber, 1989). 60 Thus, the success of regeneration including all these phases depends on various biotic and 61 abiotic factors. 62

63 Several studies investigating the influence of plant-plant interactions on natural 64 regeneration of pines have led to contrasted results. Both forest herbaceous and shrub layers as

well tree canopy can affect pine regeneration. For instance, an increase in shrub cover was 65 found detrimental to the natural regeneration of Pinus radiata (O'Brien et al., 2007). By 66 contrast, a study conducted on Pinus sylvestris showed an increasing negative effect of 67 competition between pine seedlings with increasing light intensities (Pardos et al., 2007). Tiscar 68 and Linares (2011) also reported that an intermediate canopy cover of *Pinus nigra* (40-60%) 69 could assist pine seedling establishment. Interestingly, Prévosto et al. (2015) reported a negative 70 effect of shrub on *Pinus halepensis* seedling emergence but, in the opposite, a positive effect 71 72 on seedling survival and growth. Litter on the forest floor can also play an important role in tree regeneration (Everham et al., 1996; Sayer, 2006; Baker and Murray, 2010). However, the role 73 of litter is complex as it can act as a mechanical and physiological barrier to seedling 74 establishment (e.g. litter thickness; Baker and Murray, 2010) but, in the opposite, sometimes 75 can play a positive role (e.g. limiting soil evaporation; Sayer, 2006). Management actions tend 76 77 to remove this barrier with operations such as prescribed burning or scarification. Prescribed burning modifies soil properties although physical and biological properties are more affected 78 79 than chemical properties (see Alcañiz et al., 2018 for a review). Litter is turned into ashes which 80 is usually detrimental to germination and early survival of pine seedlings (e.g. Reves and Casal, 2004; Sagra et al., 2018). In contrast, soil scarification is often found beneficial to seedling 81 establishment after seed fall due to a better contact seed-soil, improvement of nutrition 82 83 conditions, and limitation of the competition by the ground vegetation (e.g. Harrington and Edwards, 1999; Karlsson and Orlander, 2000; Nadelhoffer et al., 2000; Prévosto et al. 2012). 84

Plant-plant interactions such as competition for resources, facilitation, and allelopathy are one of the biotic factors which could influence regeneration (Callaway and Walker, 1997). A strong attention has been paid during the last decades to allelopathy, demonstrating the key implication of plant-plant chemical interaction as a driver of plant community structure and ecosystem functioning (Wardle *et al.*, 1998; Inderjit *et al.*, 2011; Meiners *et al.*, 2014). Seed

germination and seedling performance are the main life stages usually affected by 90 allelochemicals (i.e. phenolics or terpenoids), and frequent negative allelopathic effects are 91 inhibition of seed germination (Herranz et al., 2006; Fernandez et al., 2013), delay of seed 92 germination (Fernandez et al., 2013; Hashoum et al., 2017) and inhibition of seedling growth 93 (Santonja et al., 2018; Gavinet et al., 2019). Several plant physiological processes such as 94 photosynthesis, nutrient uptake, cell division or elongation can be influenced by the 95 allelochemicals released (Chou, 1999; Inderjit and Duke, 2003). In addition to direct effects on 96 97 target plant species, allelochemicals released can also inhibit seed germination and seedling establishment by affecting root symbionts and site quality through interference with 98 decomposition, mineralization and humification processes (Kuiters, 1990; Kainulainen et al., 99 2003). These allelopathic effects have been considered among causes of regeneration failure in 100 conifers forest (Bong-Seop, 1992; Mallik, 2003; Fernandez et al., 2008; Monnier et al., 2011). 101 102 Fernandez et al. (2008) showed that P. halepensis needle and root aqueous extracts strongly inhibited seed germination and seedling growth of P. halepensis. Bong-Seop (1992) also 103 104 demonstrated a negative effect of needle and root aqueous extract of Pinus densiflora on its 105 seed germination.

Pinus pinea (stone pine) is a very important and typical species in the Mediterranean 106 area because of its ecological and economical value, and one of the most valuable trees in the 107 108 reforestation programs in particular in Lebanon (MoE, 2014; Haroutunian et al., 2017). Natural 109 regeneration of the ageing *P. pinea* forests is thus a crucial step not only for economic purposes 110 but also to adapt the future forests to climate change by selecting the most adapted seedlings to 111 environmental conditions (Lucas-Borja, 2014). However, natural regeneration of P. pinea has hardly been achieved although some studies have been conducted in Greece (Ganatsas et al., 112 113 2008), Spain (Calama and Montero, 2007; Barbeito et al., 2008) and Tunisia (Adili et al., 2013). Factors controlling natural regeneration of this species were less studied than for other pine 114

species and allelopathic effects were never investigated. Although challenging, natural regeneration can be successfully enhanced by soil treatments which can remove the natural barrier formed by the litter layer and favor the contact between seeds and soil (Jäärats *et al.*, 2012). This positive effect was observed particularly in temperate forests (Mattson and Bergsten, 2003; Landhäusser, 2009) but also in Mediterranean ones (Prévosto *et al.*, 2012) and was even recommended for *P. pinea* (Adili *et al.*, 2013).

In this context, the objective of the present study was to analyze the influence of soil 121 122 disturbance on two main processes of P. pinea regeneration: seedling germination (sensu stricto) and emergence and, seedling growth and survival. In a first in situ experiment, we tested 123 if soil disturbances can affect emergence and early survival of P. pinea seedling in Lebanon 124 forests. Because predation is often of crucial importance in field conditions for the initial 125 establishment phase, its influence was also tested. We hypothesized that the soil treatment, by 126 127 removing the physical and chemical barrier of the litter, could favor these two processes. In a second laboratory experiment, we tested the influence of the interaction between soil treatment 128 129 and natural needle leachate on P. pinea seed germination and seedling growth. We hypothesized that P. pinea allelochemicals could exert an autotoxic effect on the early establishment phase 130 and that this effect could be modulated by soil conditions. 131

132

133 2. Material and Methods

134

2.1. Experiment 1: Response of Pinus pinea seed germination and early seedling survival to
soil treatments and predation in Lebanon forest

137

138 *2.1.1. Study site*

The study area was located in an 88-year-old *P. pinea* stand in Lebanon (33°57'2"N -35°38'9"E) most probably a forest plantation like most of the pine stands in the area although the status of the pine (native or planted) is debated. The site is at an altitude of 237 m a.s.l. on a flat terrain with sandy soil that is typical for stone pine stands in Lebanon. The stand did not experience any disturbance such as forest fire during the last 50 years. The tree layer was composed by *P. pinea* strictly and a weakly developed understory layer of *Quercus calliprinos* with a poor herbaceous layer dominated by *Cichorium intybus*.

146 The climate was Thermo-Mediterranean characterized by a hot and dry summer. The mean annual rainfall was 964 mm and the mean annual temperature was 18.6 °C (mean values 147 over the period 2008-2018, meteorological station of Zouk Mosbeh (33°57'02.0"N; 148 35°38'08.6"E°)). It is important to note that during the 200 days of the first experimental year, 149 rainfall (280 mm) was below the amount registered in the second year (800 mm). A 150 151 representative pure pine stand was chosen on a flat area with a closed cover. Its main dendrometric characteristics were a basal area of 48 m².ha⁻¹, a density of 625 individuals.ha⁻¹, 152 153 an average DBH per tree of 31.0 cm \pm 0.9 cm and mean height of 10.2 ± 0.2 m.

154

155 2.1.2. Field experiment and measurements of the early survival

Eighteen 1×1 m plots were installed in the selected stand and randomly distributed according to 3 soil treatments (control, litter burning, and soil scarification). Plots were separated by a buffer zone (1 to 2 m depending on site facilities). No treatment was applied for the control, *i.e.* the soil remained covered by a pine litter of approximately 3 cm thick. Litter burning was done in autumn 24 h before seed installation and after cutting shrubs, removing herbaceous layer while leaving litter in place. Fire was started using an ethanol solution to produce a homogeneous burning; it was performed carefully and was fully controlled. Soil scarification consisted in manually loosening forest floor and topsoil at an approximate depthof 20 cm with a multi-toothed soil tillage tool after removing the litter.

Although no study was conducted in this area on the importance of *P. pinea* postdispersal seed predation, by rodents and birds, it can be important due to the size and nutritional value of the seeds (Manso *et al.*, 2014). To consider this effect, a protection treatment was provided by wire mesh cages (30 cm \times 30 cm, 1 cm mesh size). Each plot was then divided in four 0.5 m \times 0.5 m subplots (2 with protection, 2 without protection) resulting in a total of 72 subplots.

Pinus pinea seeds were purchased from a local nursery (Native Nurseries LLC – Ain
Zhalta) and had a high germination rate (98%) with a mean seed weight of 0.9 g (information
provided by the nursery). In each subplot, 25 seeds were gently driven into the floor in a
systematic way (5 rows for 5 seeds each one spaced by 5 cm).

The experiment was repeated during two consecutive years. First year, we started in 15 December 2017 until 3rd of July 2018 and the second-year experiment began 11 November 2018 and finished in 8 June 2019. For the second year, the experiment was repeated using new undisturbed plots in the same stand in order to avoid any effect from the previous experiment.

Measurements were taken once per week (29 weeks in total). During the first year, only the total number of living seedlings in each subplot was recorded whereas during the second year the individual fate of each seed/seedling was recorded (emerged, alive or not). A seedling was considered emerged when the cotyledons were visible. Causes of death were difficult to assess: a large part of seedlings died obviously because of drought (brown and dried seedling) whereas, for some seedlings, the aerial part was removed without knowing exactly the cause of this phenomenon. Missing seedlings were also considered dead.

187 **2.2.** Experiment 2: Response of Pinus pinea seed germination and seedling growth to soil

188 treatments and needle leachate

This experiment was conducted in laboratory in order to improve our mechanistic understanding on the effects of (i) soil management practices, (ii) *P. pinea* needle leachates, (iii) and their interactions on *P. pinea* seed germination and seedling growth.

192

193 2.2.1. Material collection

194 Seeds of *P. pinea* were provided by the National Forests Office (France), and then stored
195 in a cold chamber at 4°C until the start of the experiment.

Soil and litter samples used as bioassay substrate were collected from a mature P. pinea 196 forest located at Montclam (Southeast France). Needle litter of the current year was collected 197 on the ground under the pine canopy, manually sorted and oven-dried at 40°C for 5 days. A part 198 199 of the litter was kept while the other part was used for used for the burning experiment. After drying, 3 cm thick of litter was put in containers (29 cm \times 23 cm) and burned using an inflamed 200 201 cord previously soaked with ethanol and removed immediately after ignition. The ashes were 202 collected while the rest of the litter was kept at room temperature until the start of the experiment. After needle litter removal, soil was collected until a 20 cm depth, air-dried, sieved 203 204 to a mesh size of 2 mm, and then stored at room temperature until the start of the experiment.

Green needles of *P. pinea* used to mimic natural leachates were collected from a *P. pinea* forest located at Coudoux (Southeast France). Green needles from several individuals were collected and then stored at -20°C until the beginning of the experiment in order to prevent compound degradation.

209

210 2.2.2. Laboratory bioassay

We mimicked both the natural field soil conditions (control treatment with soil + needle 211 212 litter) and the two soil management practices used in the field experiment (litter burning: soil + litter ash; soil scarification: soil without litter). We mimicked the effects of natural leachates 213 214 using green needle aqueous extracts because water-soluble compounds have been shown to be most involved in allelopathy (Reigosa et al. 1999; Fernandez et al. 2016), and more specifically 215 in autotoxicity process limiting plant species regeneration (Robles et al. 1999; Alias et al. 2006; 216 Fernandez et al. 2008). These aqueous extracts were prepared by soaking 222 g (fresh weight) 217 218 in 1000 mL of deionized water (10% dry weight, as plant material is 55% water) for 24 h at room temperature ($20 \pm 1^{\circ}$ C) in darkness (Fernandez *et al.* 2013; Hashoum *et al.* 2017). After 219 24 h, extracts were filtered through #42 Whatman® paper filter, a diluted extract at 2.5% was 220 prepared, and both extracts were stored at 4°C until use. Allelopathic bioassays are frequently 221 used with these two concentrations (e.g. Fernandez et al. 2013; Gavinet et al. 2019) and, by 222 223 consequence, we used both concentrations in order to compare our results to those of previous studies. While the bioassays performed with a 10% needle aqueous extract correspond to a high 224 225 allelochemical concentrations, the bioassays performed with 2.5% aqueous extract could more 226 realistically mimic the natural conditions (Fernandez et al. 2013).

Plastic microcosms (15 cm length \times 8 cm width \times 8 cm height) were first filled with 500.0 g DM of soil corresponding to a thickness of 4.5 cm allowing root development. For the substrate type mimicking natural field conditions (i.e. control treatment), 3.5 g DM of needle litter corresponding to a 3 cm litter layer was added. For the substrate type mimicking the litter burning treatment, 0.54 g of litter ash was added at the soil surface, corresponding to the ash obtained after burning 3.5 g of needle litter.

Each microcosm was sown with 10 *P. pinea* seeds that were previously soaked in water for 24 h at 3°C to start the imbibition process (Fernandez *et al.* 2008). All the microcosms were first watered with 250 mL of deionized water, and then watered with 100 mL of deionized water

(control) or green needle aqueous extracts (2.5% and 10%). Ten replicates were performed for 236 237 each treatment (3 substrate types \times 3 green needle aqueous extract concentrations) for a total of 90 microcosms. The bioassays were conducted under controlled conditions in climatic-238 controlled room (Panasonic, France) under optimal conditions favoring P. pinea seed 239 germination and seedling growth (Agrimi and Ciancio; 1993). First, we considered a 12 h: 12 240 h light: dark photoperiod, a 50% air humidity, a 20°C: 16°C light: dark temperature, and sealed 241 242 microcosms over the first week to favor seed germination. Second, we considered a 12 h: 12 h 243 light: dark photoperiod, a 80% air humidity, a 22°C: 18°C light: dark temperature and open microcosms to favor seedling growth. 244

245 Seed germination was monitored every day and used to compute total germination rate and germination speed. Germination rate was calculated as [(number of germinated seeds) / 246 (number of sown seeds)] \times 100 (Hashoum *et al.*, 2017; Santonja *et al.*, 2019). Germination 247 248 speed was calculated using the Kotowski velocity coefficient (Mazliak, 1982; Santonja et al., 2018) as: $Cv = 100 (\Sigma Ni / \Sigma Ni Ti)$, where Ni is the number of seeds germinated at time i, and Ti 249 250 is the number of days since the start of the experiment. The higher the velocity coefficient, the 251 faster the germination. A seed was considered as germinated when the protruding radicle achieved the length of 1 mm beyond the seed coat (Fernandez et al., 2013; Gavinet et al., 2019). 252 Regarding seedling growth, lengths and biomasses of root and shoot were measured for each 253 254 individual at the same age, i.e. 11 days after germination. Length was measured at a 1 mm accuracy and dry biomass was obtained after oven-dried plant material at 40°C for 3 days. In 255 addition, we calculated the root: shoot ratio for both seedling length and biomass. An increase 256 257 of this ratio corresponds to an increasing resource allocation to the root growth rather to the shoot growth while, in the opposite, a decrease of this ratio corresponds to an increasing 258 259 resource allocation to the shoot growth.

261 2.2.3. Chemical analysis of green needle aqueous extracts

Green needles aqueous extract at 10% DM used in bioassays was analyzed by liquid 262 chromatography (UHPLC Dionex Ultimate 3000, Thermo Scientific®) coupled to a Photo 263 Diode Array detector and a High-Resolution Mass Spectrometer equipped with an ESI source 264 (QqToF Impact II, Bruker Daltonics[®]). A volume of 5 µL of the filtered extract (RC syringe 265 filter 0.2 µm, Restek®) was injected on UHPLC. Separation occurs on an Acclaim RSLC C18 266 column (2.1 mm \times 150 mm, 2.2 μ m, Thermo Scientific®) with an elution rate of 0.5 mL min⁻¹ 267 268 at a constant temperature of 40°C. Chromatographic solvents were composed of A: H₂O, and B: acetonitrile with both 0.1% formic acid. The chromatographic program consisted of 5% B 269 during 2 min followed by a linear gradient up to 50% B during 7 min and then 2 min in isocratic 270 mode. The analysis was followed by an elution of 100% B during 2 min until a return to initial 271 conditions for column re-equilibration during 3 min for a total runtime of 16 min. UV spectra 272 273 were acquired at 254 nm and 340 nm and mass spectra were acquired in negative and positive modes from 50 to 1200 amu at 2 Hz with MS parameters as follows: capillary 2500 V, nebulizer 274 3.5 bar N₂, dry gas 12 L min⁻¹, dry temperature: 200°C. DDA-MS² spectrum at 40 eV was also 275 276 acquired in order to give complementary information on the major detected metabolites. Spectrometer was calibrated with formate/acetate solution forming clusters on studied mass 277 range to ensure mass accuracy. Raw formula (DataAnalysis version 4.3, Bruker Daltonics®) 278 279 and MS² mass spectra were compared to online database (Guijas *et al.* 2018).

280

281 2.3. Statistical analyses

Statistical analyses were performed with the R software (version 3.3.1). Significance was evaluated in all cases at P < 0.05. When necessary, normality and homoscedasticity of the data were checked using Shapiro-Wilk and Levene tests, respectively.

For the field experiment (first and second year), the effects of time, soil treatment, 285 286 protection and their interactions on the number of living seedlings were analyzed with a generalized linear mixed-effects model using a Poisson distribution to take into account that the 287 288 fact that data were not-independent count data (function glmer, package "lme4"). Subplots and plots were considered as random factors. In addition, for the second year, the effects of time, 289 290 soil treatment, protection and their interactions on seedling survival and emergence were tested 291 using Cox proportional-hazard regression models. These models estimate seedling survival or 292 emergence time according to the different factors and taking into account censored data (Cox 1972, package "Survival"). Comparisons of survival curves were achieved using multiple log-293 294 rank tests between pairs of treatments.

For the laboratory experiment, two-way ANOVAs, followed by Tukey HSD tests for post-hoc pairwise comparisons, were used to test the effects of substrate type (control, litter burning or soil scarification), green needle aqueous extract concentration (0, 2.5 or 10%), and their interactions on *P. pinea* seed germination (germination rate and velocity) and seedling growth (root and shoot length and biomass).

300

301 **3. Results**

302

303 3.1. Field Experiment

304

305 *3.1.1 Number of living seedlings according to the treatments (year 1 and year 2)*

Results of the generalized linear mixed models showed that both time, soil treatment and protection affected the number of living seedlings (Table 1). The significant time \times soil treatment and time \times protection interactions highlighted that the effects of soil treatment and protection varied across the course of the experiment. In addition, the absence of significant 310 soil treatment \times protection interaction suggested that both factors independently affect the seedling number. 311

The number of seedlings increased simultaneously for soil scarification and litter 312 313 burning treatments for both years to reach a peak after 40 days and then continuously decreased 314 until the end of the experiment (Fig. 1a and c). The values were slightly higher for soil scarification than for litter burning but became similar after 160 days. In contrast, the peak of 315 seedlings in the control treatment (i.e. in presence of an undisturbed litter layer) was less 316 317 pronounced and delayed (50-60 days) compared to the two other soil treatments.

We also recorded a slightly higher number of seedlings in the treatment with protection 318 319 than without it starting day 40 till the end of experiment (Fig. 1b and d). It was noticeable that at the end of the experiment mortality was extremely high: only 18 seedlings (all plots together) 320 were alive at the end of the experiment of the first year and 14 for the second year. 321

322

3.1.2 Seedling emergence and survival (year 2) 323

324 Soil treatment strongly influenced both seedling emergence and survival whereas 325 protection treatment only influenced seedling survival (Table 2).

The probability of non-emergence was clearly higher in the control treatment than in the 326 327 soil scarification and litter burning treatments throughout the course of the experiment (Fig. 2). Survival probability decreased regularly with time and was higher with than without 328 protection against predator (Fig. 3a). The probability of survival was the highest in the soil 329 scarification and litter burning treatments and the lowest in the control treatment (Fig. 3b). At 330 331 the end of the experiment, the survival was close to 0.

332

3.2. Laboratory experiment 333 334

3.2.1. Seed germination and seedling growth 335

Seed germination rate was on average 94% across all treatments and was not affected by substrate type or green needle aqueous extract (Table 3). Germination velocity was 5% higher with soil scarification compared to the control treatment (i.e. soil + litter) while a 10% needle aqueous extract reduced germination velocity by 4% (Table 3; Fig. 4a and b).

Shoot length was 9% lower with both litter burning and soil scarification compared to 340 the control treatment (Table 3; Fig. 4c and d). By contrast, root length was 8% higher with litter 341 342 burning and soil scarification compared to the control treatment and decreased with increasing 343 needle aqueous extract concentration (Table 3; Fig. 4e and f). Seedling total length was not affected by substrate type while a 10% needle aqueous extract reduced their growth by 15% 344 345 (Table 3). The root: shoot length ratio was 18% higher with litter burning and soil scarification treatments compared to the control treatment (Table 3). A 10% needle aqueous extract reduced 346 this ratio (Table 3), and this reduction was more marked with the litter burning and soil 347 348 scarification treatments compared to the control treatment (substrate type \times needle aqueous extract interaction, Table 3). 349

350 Substrate type and needle aqueous extract also interacted in their effects on both 351 seedling shoot, root and total biomasses (Table 3). A 10% needle aqueous extract reduced by 16% root biomass in the control treatment while, in the opposite, a 2.5% needle aqueous extract 352 353 increased by 12% root biomass with the soil scarification treatment (Fig. 5a). In a same way, shoot biomass was reduced by 12% at high extract concentration with the control treatment 354 while, in the opposite, shoot biomass was 18% higher at both low and high extract 355 concentrations with the soil scarification treatment (Fig. 5b). The interactive effect of substrate 356 357 type and needle aqueous extract on seedling total biomass followed the same trend as reported for shoot biomass (Supplementary Fig. S1). Finally, soil scarification increased by 8% the root: 358 359 shoot biomass ratio compared to the control treatment, while a 10% needle aqueous extract reduced this ratio by 12% (Table 3; Fig. 4g and h). 360

361

362 *3.2.2. Chemical analysis of green needle aqueous extracts*

The UV chromatogram at 254 nm revealed a major detected metabolite in the solution 363 364 at 48 s with a m/z of 191.0566 (100% of the Total Ion Chromatogram) in negative mode (Supplementary Fig. S2) that corresponds to the likely formula $C_7H_{11}O_6$ ([M-H]⁻, mass defect: 365 -2.9 ppm). The single search of this m/z in database suggests a possible correspondence with 366 quinic acid (C₇H₁₂O₆. Metlin ID: 3389, last accession 10/09/2019). The comparison of the 367 experimental MS² spectra with the one experimentally recorded in Metlin database supports the 368 369 proposed structure (Supplementary Table 1). No single ions were detected in positive mode for the same retention time. No major metabolites were detected at 340 nm. 370

371

372 **4. Discussion**

373

374 4.1. Germination and seedling emergence

375 In field study, the delayed peak of seedling number in control (i.e. litter presence) compared to the two soil treatments indicated that emergence velocity increased with soil 376 disturbance and was maximal for soil scarification. This result agreed with the lab experiment 377 where litter decelerated germination velocity. Seed germination and early seedling 378 establishment are highly sensitive to the presence of litter (Facelli and Pickett, 1991) with 379 generally increasing negative effect according to the increase of litter amount (Facelli and 380 381 Pickett, 1991; Xiong and Nilsson, 1999). In fact, several studies have shown the detrimental influence of litter on seed germination (Sayer, 2006; Fernandez et al., 2008; del Cerro Barja et 382 383 al., 2009; Lucas-Borja et al., 2012; Asplund et al., 2017; Liu et al., 2017). Litter constitutes a physical barrier for seed germination (Sayer, 2006; Liu et al., 2017) that prevents germinated 384 385 seeds from reaching light (López-Barrera and González-Espinosa, 2001) and limits radicle growth (Facelli and Picket, 1991). Moreover, upper litter layer can induce extremely hot and 386

387 dry conditions that can limit seed germination and seedling growth (Ellsworth *et al.*, 2004). A 388 chemical effect of litter cannot be excluded because the lab experiment clearly showed a negative effect of green needle aqueous extracts on seed germination velocity, which approach 389 390 natural leachates in the field (see section 4.3 below). In addition, several previous studies clearly 391 demonstrated allelopathic potentialities of both green needles and needle litter (e.g. Nektarios et al. 2005; Santonja et al. 2019) that can act simultaneously on target species under field 392 393 conditions. Emergence was slightly but significantly lower in the litter burning treatment than 394 in the soil scarification treatment (Fig. 2), a finding in line with the laboratory experiment showing a reduced germination velocity (although not significant) between these two 395 396 treatments (Fig. 4a). Reves and Casal (2004) found that the germination rate of four pine species (not including *P. pinea*) decreased with an increasing amount of ash in a laboratory experiment. 397 Similarly, Sagra et al. (2018) reported that ash was a limiting factor on seed germination and 398 399 seedling survival of *P. pinaster* in a field experiment. Such results could be explained by the 400 alteration of soil properties after controlled burning in particular a reduced soil moisture and 401 soil respiration and an increased soil temperature (Plaza-Álvarez et al., 2017).

402 Unexpectedly, we found no influence of protection against birds and rodents on emergence although post-dispersal predation is usually high in Mediterranean pine forests (e.g. 403 404 Ordóñez and Retana, 2004; Lucas-Borja et al., 2008) but an influence of protection treatment 405 was detected on seedling survival showing the presence of seedling predation. This lack of effect can be explained by the absence or a very low rate of predation by seed consumers in our 406 field conditions. Jackals and hyenas, effective predators of rodents (Mondal et al., 2012), are 407 408 frequently present in Lebanon forests (Tohme et al., 1975; Tohme and Tohme, 1983) and could limit the impact of predation. In addition, in our experiment seeds were not placed on the top 409 410 but within the litter and were therefore less exposed to predation.

412 4.2. Seedling early survival

A clear positive effect of the soil scarification and litter burning treatments were found on early survival in the field experiment. Previous studies, conducted on different pine species, have also shown the beneficial effect of soil scarification (Beland *et al.*, 2000; Nilsson *et al.*, 2006). This treatment enhances water supply by soil decompaction and by expanding soil volume reachable by the root system (Lincoln *et al.*, 2007). For instance, establishment of *P. sylvestris* regeneration was positively affected by soil scarification done before a rich seed fall occurs (Karlsson and Örlander, 2000).

After 200 days of field experiment, it was remarkable that almost all seedlings died. 420 Although, it was not possible to precisely determine the cause of death for each seedling, most 421 of them died because of drought. Drought impact was most likely reinforced by the low light 422 availability for this reputed light-demanding species since the field experiment was conducted 423 under a closed pine cover with a high pine density (625 individuals.ha⁻¹) and basal area (48 424 m².ha⁻¹). Using a modelling approach, Sagra et al. (2018) showed that survival of one-year-old 425 426 *P. pinea* seedling was the highest in moderate shade conditions (i.e. Global Site Factor of 0.5). 427 This was explained by the amelioration of the seedling water status which largely outweighed the negative impact of shade on carbon assimilation. However, in shadier conditions like ours, 428 429 seedlings were shown to be much more vulnerable to drought even to a moderate water stress 430 (Jiménez et al., 2009). More generally, it is well known that in early life stages drought is leading to high mortality of most of the Mediterranean woody species (e.g. Pardos et al., 2007; 431 Lucas-borja, 2014) including P. pinea (Gonçalves and Pommerening, 2011). Moreover, in a 432 433 study of the natural regeneration of P. pinea in Tunisia, Adili et al. (2013) noted the absence of young pine seedlings (<1 year) in small gaps with low transmittance (<20%). 434

Predation has also been reported as a factor affecting natural regeneration of *P. pinea* in
Italy (Masetti and Mencuccini 1991) and in Central Spain (Manso *et al.*, 2014). In our study,

predation played a slight but significant role on survival during the second year of the field experiment. *Apodemus sylvaticus* and *Mus musculus* are rodents of *Pinus nigra* observed in Spain (Lucas-borja *et al.*, 2010) and also found in Lebanese forests. In addition, emerged seedlings are also very easily detectable by the predators (including birds and rodents) in the absence of ground vegetation as it was observed in other studies (e.g. Sagra *et al.*, 2017). Predators activity is also largely influenced by climatic factors which could explain variation from year to year (Manso *et al.*, 2014).

In addition, fungal infections may cause pine seedlings disease and death (Raitelaityt *et al.*, 2016). Young stone pine seedlings are often attacked by *Melampsora pinitorqua* Rostr.
leading to its rapid dryness and death (Moriondo, 1951).

447

448 4.3. Potential allelopathic effects on seed germination and seedling growth

449 A delay in seed germination may have important biological implications, particularly under a Mediterranean climate where early-emerging species could be more competitive for 450 451 access to resources (Herranz et al., 2006; Fernandez et al., 2013). In addition, the successful 452 establishment of a species in the Mediterranean region is largely dependent on a well-developed root system for efficient capture of resources (Lloret et al., 1999; Green et al., 2005), 453 particularly when water uptake is a limiting factor. By consequence, as green needle aqueous 454 extract showed negative effects on both seed germination velocity, root length, root: shoot ratio 455 and root biomass in the present study, this chemically mediated interaction could strongly 456 impair P. pinea regeneration. These findings are in line with other findings that reported 457 autotoxic effects for other pine species such as P. halepensis (Fernandez et al., 2008) or P. 458 densiflora (Bong-Seop, 1992). 459

460 Litter presence and needle aqueous extract reduced root length and root: shoot ratio 461 while, in the opposite, shoot length was increased in presence of litter. Longer shoots and reduced roots in presence of litter can be explained by a stronger hypocotyl elongation due to stronger light interception by the thick litter at the expense of the root system (Facelli and Pickett, 1991). The presence of litter attenuated the positive effect of needle aqueous extract on root biomass observed in bare soil and enhanced the sensitivity of pine seedlings to needle aqueous extracts. Thus, seed germination and early seedling growth were significantly affected by *P. pinea* needle aqueous extract and this autotoxic effect was sometime amplified by litter.

Quinic acid was the major metabolite detected from *P. pinea* green needle aqueous 468 extract (Supplementary Table S1). Previous studies showed that quinic acid is constitutively 469 present in needles of several conifer species such as P. sylvestris (Luethy-Krause et al., 1990) 470 or Picea abies (Jensen, 1988). Other studies suggested that this compound may act as 471 allelochemical to inhibit both plant and microbial growth. Balah (2012), studying the 472 allelopathic potentialities of Jasonia montana, isolated the 3, 5-dicaffeoyl quinic acid and the 473 presence of this polyphenol in a pot experiment decreased Convolvulus arvensis biomass. 474 475 Chlorogenic acid, an ester of caffeic acid with quinic acid, is also recognized as a strong 476 allelochemical (Chou and Waller, 1980; Rice, 1984; Reigosa and Pazos-Malvido, 2007). For 477 example, Reigosa and Pazos-Malvido (2007) showed that chlorogenic acid exhibited strong inhibitory effect on Arabidopsis thaliana root growth. 478

479

480 **5. Conclusion**

The present study demonstrated that litter has detrimental physical and "potential" chemical effects on *P. pinea* regeneration. In addition, we also highlighted an autotoxic effect of green needle aqueous extract on seed germination and seedling growth that was amplified by needle litter presence. We highlighted that soil scarification can alleviate this negative impact of litter and enhance seed germination and seedling growth and survival. This method was proved effective and largely recommended in pine forest regeneration operations. 487 Moreover, controlled litter burning, which is by far a less commonly used in the Mediterranean region, seems also an appropriate method to regenerate P. pinea, as already shown for P. 488 halepensis (Prévosto and Ripert, 2008). Despite this positive impact of soil treatments, 489 490 seedlings mortality after several months was very high under a closed canopy. Amelioration of 491 survival can be improved by increasing light availability (Jiao-jun et al., 2003) and encouraging results on P. pinea regeneration were reported after heavy thinning (Adili et al., 2013). In 492 addition, the reduction of the pine cover could reduce the quantity and concentration of needle 493 494 leachates which are found detrimental on seed germination and early root growth. Hence, an ideal management of *P. pinea* stands should include soil preparation treatments, to enhance the 495 initial seedling installation and thinning to achieve regeneration development on a longer term. 496

497

498 Acknowledgements

We gratefully thank Laura Zanette and Florent Alexandre for their technical assistance during both material collection and laboratory experiment. This study was supported by the French-Lebanese program Hubert Curien Cèdre (French Ministry for Europe and Foreign Affairs, Project N° 39615PH).

503

504 **References**

- Adili, B., Hédi El Aouni, M., and Balandier, P., 2013. Unravelling the influence of light, litter
 and understorey vegetation on *Pinus pinea* natural regeneration. Forestry. 86: 297-304.
- Agrimi, M., and Ciancio, O., 1993. Le pin pignon (*Pinus pinea* L.). Silva Mediterranea, Comité
 des questions forestières méditerranéennes. FAO: Rome, Italy.
- 509 Alcañiz, M., Outeiro, L., Francos, M. and Úbeda, X., 2018. Effects of prescribed fires on soil
- 510 properties: A review. Science of Total Environment. 613-614: 944-957.

- Alias, J.C., Sosa, T., Escudero, J.C., and Chaves, N., 2006. Autotoxicity against germination
 and seedling emergence in *Cistus ladanifer* L. Plant and Soil. 282: 327-332.
- 513 Asplund, J., Hustoft, E., Nybakken, L., Ohlson, M., and Lie, M., 2017. Litter impair spruce
- 514 seedling emergence in beech forests: a litter manipulation experiment. Scandinavian Journal
- 515 of Forest Research. 33: 332-337.
- 516 Baker, A.C., and Murray, B. R., 2010. Relationships between leaf litter traits and the emergence
- and early growth of invasive *Pinus radiata* seedlings. Weed Research. 50: 586-596.
- 518 Balah, M., 2012. Allelopathic potential of *Jasonia montana* (wild plant) to control weeds of
- 519 family *Convolvulaceae*. Allelopathy Journal. 29: 93-106.
- Barbeito, I., Pardos, M., Calama, R., and Cañellas, I., 2008. Effect of stand structure on Stone
 pine (*Pinus pinea* L.) regeneration dynamics. Forestry. 81: 617-629.
- Baskin, C.C., Baskin, J.M., 2001. Seeds. Ecology, Biogeography, and Evolution of Dormancy
 and Germination. Academic Press, San Diego.
- Beland, M., Agestam, E., Eko, P.M., Gemmel, P., and Nilsson, U., 2000. Scarification and
 seedfall affects natural regeneration of Scots pine under two shelterwood densities and a
- 526 clear-cut in southern Sweden. Scandinavian Journal of Forest Research. 15: 247-255.
- 527 Bewley, J.D., and Black, M., 1994. Seeds: Physiology of development and germination. New
 528 York, 2nd Plenum Press.
- 529 Bong-Seop, K., 1992. Effect of pine allelochemicals on selected species in Korea. *In*: Rizvi, S.
- J. H., Rizvi, V. (Eds.), Allelopathy: Basic and Applied Aspects. Chapman and Hall, London.
 205-241.
- Burt-Smith, J. P., and Tilman, D., 2003. Seedling resistance to herbivory as a predictor of
 relative abundance in a synthesized prairie community. Oikos. 101: 345-353.
- 534 Calama, R., and Montero, G., 2007. Cone and seed production from stone pine (*Pinus pinea* L.)
- stands in Central Range (Spain). European Journal of Forest Research. 126: 23-35.

- Callaway, R.M., and Walker, L.R., 1997. Competition and facilitation: A synthetic approach to
 interactions in plant communities. Ecology. 78: 1958-1965.
- Castro, J., Zamora, R., and Hódar, J.A., 2002. Mechanisms blocking *Pinus sylvestris*colonization of Mediterranean mountain meadows. Journal of Vegetation Science. 13: 725731.
- 541 Chou, C. H., and Waller, G. R., 1980. Possible allelopathic constituents of *Coffea arabica*.
 542 Journal of chemical ecology. 6: 643-654.
- 543 Chou, C. H., 1999. Roles of allelopathy in plant biodiversity and sustainable agriculture.
 544 Critical Reviews in Plant Sciences. 18: 609-636.
- 545 del Cerro Barja, A., Martínez-García, E., Abellán, M., and López, R., 2009. Influence of stand
- density and soil treatment on the Spanish Black Pine (*Pinus nigra* Arn. ssp. *Salzmannii*)
 regeneration in Spain. Investigación agraria. Sistemas y recursos forestales. 18: 167-180.
- 548 Ellsworth, J.W., Harrington, R.A., and Fownes, J.H., 2004. Seedling emergence, growth, and
- allocation of Oriental bitterweet: effects of seed input, seed bank, and forest floor litter.
 Forest Ecology and Management. 190: 255-264.
- 551 Everham, E., Myster, R., and VanDeGenachte, E, 1996. Effects of light, moisture, temperature,
- and litter on the regeneration of five tree species in the tropical montane wet forest of PuertoRico. American Journal of Botany. 83: 1063-1068.
- Facelli, J.M., and Pickett, S.T.A., 1991. Plant litter: its dynamics and effects on plant
 community structure. The Botanical Review. 57: 1-32.
- 556 Fernandez, C., Voiriot, S., Mévy, J.P., Vila, B., Ormeño, E., Dupouyet, S., and Bousquet-
- 557 Mélou, A., 2008. Regeneration failure of *Pinus halepensis* Mill.: the role of autotoxicity and
- some abiotic environmental parameters. Forest Ecology and Management. 255: 2928-2936.
- 559 Fernandez, C., Santonja, M., Gros, R., Monnier, Y., Chomel, M., Baldy, V., and Bousquet-
- 560 Mélou, A., 2013. Allelochemicals of Pinus halepensis as drivers of biodiversity in

- Mediterranean open mosaic habitats during the colonization stage of secondary succession.
 Journal of Chemical Ecology. 39: 298-311.
- 563 Fernandez, C., Monnier, Y., Santonja, M., Gallet, C., Weston, L.A., Prévosto, B., Saunier, A.,
- Baldy, V., and Bousquet-Mélou, A., 2016. The impact of competition and allelopathy on the
- 565 trade-off between plant defense and growth in two contrasting tree species. Frontiers in Plant
- 566 Science 7. 1-14: 594.
- Ford-Robertson, F.C., 1971. Terminology of Forest Science, Technology, Practice and Products.
 English language version. The Multilingual Forestry Terminology Series No. 1.
- Ganatsas, P., Tsakaldimi, M., and Thanos, C.A., 2008. Seed and cone diversity and seed
 germination of *Pinus pinea* in Strofylia Site of the Natura 2000 Network. Biodiversity and
- 571 Conservation. 17: 2427-2439.
- 572 Gavinet, J., Santonja, M., Baldy, V., Hashoum, H., Peano, S., Tchong, T., Gros, R., Greff, S.,
- 573 Fernandez, C., and Bousquet-Mélou, A., 2019. Phenolics of the understory shrub Cotinus
- 574 *coggygria* as driver of Mediterranean oak forests diversity and dynamics. Forest Ecology
 575 and Management. 441: 262-270.
- Green, J.J., Dawson, L.A., Proctor, J., and Duff, E.I., 2005. Root dynamics in a tropical rain
 forest. Plant Soil. 276: 23-32.
- Guijas, C., Montenegro-Burke, J. R., Domingo-Almenara, X., Palermo, A., Warth, B., and
 Hermann, G., 2018. METLIN: A Technology Platform for Identifying Knowns and
 Unknowns. Analytical Chemistry. 90: 3156-3164.
- Gonçalves, A. and Pommerening, A., 2011. Spatial dynamics of cone production in
 Mediterranean climates: A case study of *Pinus pinea* L. in Portugal. Forest Ecology and
 Management. 266: 83-93.
- Haroutunian, G., Chojnachy, C.D., El Riachy, R., and Chojnacky, C.C., 2017. Reducing
 reforestation costs in Lebanon: Adaptive field trials. Forests. 8: 169.

- 586 Harper, J.L., 1977. Population biology of plants. London, Academic Press.
- Harrington, T.B., and Edwards, M.B., 1999. Understory vegetation, resource availability, and
 litterfall responses to pine thinning and woody vegetation control in longleaf pine
 plantations. Canadian Journal of Forest Research. 29: 1055-1064.
- 590 Hashoum, H., Santonja, M., Gauquelin, T., Saatkamp, A., Gavinet, J., Fernandez, C., and
- 591 Bousquet-Mélou, A., 2017. Biotic interactions in a Mediterranean oak forest: role of
- allelopathy along phenological development of woody species. European Journal of ForestResearch. 136: 699-710.
- Herranz, J.M., Ferrandis, P., Copete, M.A., and Martinez-Duro, 2006. Effect of allelopathic
 compounds produced by *Cistus ladanifer* on germination of 20 Mediterranean taxa. Plant
 Ecology. 184: 259-272.
- 597 Inderjit, and Duke, S.O., 2003. Ecphysiological aspects of allelopathy. Planta. 217: 529-539.
- Inderjit, Wardle, D., Karban, R., and Callaway, R.M., 2011. The ecosystem and evolutionary
 contexts of allelopathy. Trends in Ecology & Evolution. 26: 655-662.
- Jäärats, A., Sims, A. and Seemen, H. 2012. The effect of soil scarification on natural
 regeneration in forest microsites in Estonia. Baltic Forestry. 18: 133-143.
- Jensen, T. S., 1988. Variability of Norway spruce (*Picea abies* L.) needles; performance of
 spruce sawflies (*Gilpinia hercyniae* Htg.). Oecologia. 77: 313-320.
- Jiao-jun, Z., Takeshi, M., Feng-quin, L. and Yutaka, G., 2003. Effect of gap size created by
- thinning on seedling emergency, survival and establishment in a coastal pine forest. Forest
 Ecology and Management. 182: 339-354.
- Jiménez, M.D., Pardos, M., Puértolas, J., Kleczkowski, L.A., Pardos, J.A., 2009. Deep shade
 alters the acclimation response to moderate water stress in *Quercus suber*. Forestry. 82:285298.

- Kainulainen, P., Holopainen, T., and Holopainen, J.K., 2003. Decomposition of secondary
 compounds from needle litter of Scots pine grown under elevated CO₂ and O₃. Global
 Change Biology. 9: 295-304.
- 613 Karlsson, C., and Örlander, G., 2000. Soil scarification shortly before a rich seed fall improves
- 614 seedling establishment in seed tree stands of *Pinus sylvestris*. Scandinavian Journal of Forest
- 615 Research, 15: 256-266
- Kuiters, A.T., 1990. Role of phenolic substances from decomposing forest litter in plant–soil
 interactions. Acta Botanica Neerlandica. 39: 329-348.
- 618 Landhäusser, S.M., 2009. Impact of slash removal, drag scarification, and mounding on
- 619 lodgepole pinecone distribution and seedling regeneration after cut-to-length harvesting on
- high elevation sites. Forest Ecology and Management. 258: 43-49.
- Lincoln, M.C., Will, R.E., Morris, L.A., Carter, E.A., Markewitz, D., Britt, J.R., Cazell, B., and
- 622 Ford, V., 2007. Soil change and loblolly pine (*Pinus taeda*) seedling growth following site
- preparation tillage in the Upper Coastal Plain of the southeastern United States. Forest
 Ecology and Management. 242: 558-568.
- Liu, B., Daryanto, S., Wang, L., Li, Y., Liu, Q., Zhao, C., and Wang, Z., 2017. Excessive
 accumulation of chinese fir litter inhibits its own seedling emergence and early growth. A
 greenhouse perspective. Forests. 8(9): 341.
- 628 Lloret, F., Casanovas, C., and Penuelas, J., 1999. Seedling survival of Mediterranean shrubland
- species in relation to root:-shoot ratio, seed size and water and nitrogen use. Functional
 Ecology. 13: 210-216.
- López-Barrera, F., and González-Espinosa, M., 2001. Influence of litter on emergence and early
 growth of *Quercus rugosa*: a laboratory study. New Forests. 21: 59-70.
- 633 Lucas-Borja, M. E., del Cerro Barja, A., Ramón López Serrano, F., Abellán, M., and Garcia
- 634 Morote, F., 2008. Ordenación histórica y nueva propuesta para la gestión forestal del M.U.P.

- nº 106 "los Palancares y Agregados" (Cuenca). Cuadernos de la Sociedad Española de
 Ciencias Forestales, ISSN 1575-2410, Nº. 27, 2008 (Ejemplar dedicado a: Actas de la
 Reunión sobre Ordenación por Rodales). 49-54.
- Lucas-Borja, M.E., Silva-Santos, P., Fonseca, T., Tíscar, P.A., López-Serrano, F.R., AndrésAbellán, M., MartínezGarcía, E., and del Cerro-Barja, A., 2010. Modelling Spanish black
 pine postdispersal seed predation in Centraleastern Spain. Forest Systems. 19: 393-403.
- 641 Lucas-Borja, M.E., Fonseca, T., Louzada, J., Silva Santos, P., Martínez-García, E., and Abellán,
- 642 M., 2012. Natural regeneration of Spanish black pine [Pinus nigra Arn. ssp.salzmannii
- 643 (Dunal) Franco] at contrasting altitudes in a Mediterranean mountain area. Ecological
 644 Research. 27(: 913-921.
- Lucas-Borja, M., 2014. Climate change and forest natural regeneration in Mediterranean
 mountain areas. Forest Research. 3: 2.
- Luethy-Krause, B., Pfenninger, I., and Landolt, W., 1990. Effects of ozone on organic acids in
 needles of Norway spruce and Scots pine. Trees. 4: 198-204.
- Madsen, P., and Larsen, J.B., 1997. Natural regeneration of beech (*Fagus sylvatica* L.) with
 respect to canopy density, soil moisture and soil carbon content. Forest Ecology and
 Management. 97: 95-105.
- Mallik, A.U., 2003. Conifer regeneration problems in boreal and temperate forests with
 ericaceous understory: role of disturbance, seedbed limitation, and keystone species change.
 Critical Review in Plant Sciences. 22: 341-366.
- Manso González, R., Calama Sainz, R., Garriga García, E., and Pardos Mínguez, M. 2009.
- 656 Modelización de la dispersión primaria en *Pinus pinea* L. Una primera aproximación. *In*: 5°
- 657 Congreso Forestal Español. Mesa 2. Ávila, septiembre 2009.
- Manso, R., Pardos, M., and Calama R, 2014. Climatic factors control rodent seed predation in
- 659 *Pinus pinea* L. stands in Central Spain. Annals of Forest Science. 71: 873-883.

- Masetti, C. and Mencuccini, M. 1991. Régénération naturelle du pin pignon (*Pinus pinea* L.)
 dans la Pineta Granducale di Alberese (Parco Naturale della Maremma, Toscana, Italie).
 Ecol. Mediterr. 17: 103-118.
- Mattson, S., Bergsten, U., 2003. *Pinus contorta* in northern Sweden as affected by soil
 scarification. New Forests. 26: 217-231.
- Mayer, A.M., and Poljakoff-Mayber, A., 1989. The germination of seeds, 4th. (Ed.). Oxford,
 U.K., Pergamon Press.
- Mazliak, P., 1982. Physiologie Végétale: Croissance et Développement. Hermann, Paris. ISBN
 10: 2705659439 / ISBN 13: 9782705659431. 465.
- Meiners, S.J., Cadotte, M.W., Fridley, J.D., and Pickeet, S.T.A., 2014. Is successional research
- 670 nearing its climax? New approaches for understanding dynamic communities. Functional671 Ecology. 29: 154-164.
- MoE, 2014. Safeguarding and restoring Lebanon's woodland resources project. Technical
 report. Ministry of Environment. Beirut, Lebanon. December 2014.
- Mondal, P.C.K., Sankar, K., and Qureshi, Q., 2012. Food habits of golden jackal (*Canis aureus*)
- and striped hyena (*Hyaena hyaena*) in Sariska tiger reserve, western India. World Journal of
 Zoology. 7: 106-112.
- Monnier, Y., Vila, B., Montes, N., and Bousquet-Mélou, A., 2011. Fertilization and allelopathy
 modify *Pinus halepensis* saplings crown acclimation to shade. Trees. 25: 497-507.
- Moriondo, F., 1951. La ruggine curvatrice dei germogli sul pino domestico. L'Italia Forestale e
 Montana. 6: 314-17.
- Nadelhoffer, K.J., Norby, R., Fitter, A. and Jackson, R. 2000. The potential effects of nitrogen
- deposition on fine-root production in forest ecosystems. New Phytologist. 147: 131-139.
- Nambiar, E.K.S., and Sands, R., 1993. Competition for water and nutrients in forests. Canadian
- Journal of Forest Research. 23: 1955-1968.

- Nektarios, P.A., Economou, G., and Avgoulas, C., 2005. Allelopathic effects of *Pinus halepensis* needles on turfgrasses and biosensor plants. Hortscience. 40: 246-250.
- Nilsson, U., Orlander, G., and Karlsson, M., 2006. Establishing mixed forests in Sweden by
 combining planting and natural regeneration. Effects of shelterwoods and scarification.
 Forest Ecology and Management. 237: 301-311.
- 690 O'Brien, M. J., O'Hara, K. L., Erbilgin, N., and Wood, D. L., 2007. Overstory and shrub effects
- on natural regeneration processes in native *Pinus radiata* stands. Forest Ecology and
 management. 240: 178-185.
- Ordóñez, J., and Retana, J., 2004. Early reduction of post-fire recruitment of *Pinus nigra* by
 post-dispersal seed predation in different time-since-fire habitats. Ecography. 27: 449-458.
- 695 Pardos, M., Montes, F., Aranda, I., and Canellas, I. 2007. Influence of environmental conditions
- on germinant survival and diversity of Scots pine (*Pinus sylvestris* L.) in central Spain.
 European Journal of Forest Research. 126: 37-47.
- 698 Plaza-Álvarez, P.A., Lucas-Borja, M.E., Sagra, J., Moya, D., Fontúrbel, T., and de las Heras, J.,
- 699 2017. Soil respiration changes after prescribed fires in Spanish black pine (*Pinus nigra* Arn.
- ssp. *salzmannii*) monospecific and mixed forest stands. Forests 8.
- 701 Prévosto, B., and Ripert, C., 2008. Regeneration of *Pinus halepensis* stands after partial cutting
- in southern France: Impacts of different ground vegetation, soil and logging slash treatments.
- Forest Ecology and Management. 256: 2058-2064.
- Prévosto, B., Amandier, L., Quesney, T., de Boisgelin, G., and Ripert, C., 2012. Regenerating
 mature Aleppo pine stands in fire-free conditions: site preparation treatments matter. Forest
 Ecology Management. 282: 70-77.
- Prévosto, B., Gavinet, J., Ripert, C., and Fernandez, C., 2015. Identification of windows of
 emergence and seedling establishment in a pine Mediterranean forest under controlled
 disturbances. Basic and Applied Ecology. 16: 36-45.

- 710 Raitelaityt, K., Rutkauskas, A., Radzijevskaja, J., Zukauskiene, J., Markovskaja, S., and
- Paulauskas, A., 2016. The fungal pathogens causing diseases in pines. Biologija. 62: 276283.
- Reigosa, M.J., Sanchez-Moreiras, A., and Gonzalez, L., 1999. Ecophysiological approach in
 allelopathy. Critical Reviews in Plant Science. 18: 577-608.
- Reigosa, M. J., and Pazos-Malvido, E., 2007. Phytotoxic effects of 21 plant secondary
 metabolites on *Arabidopsis thaliana* germination and root growth. Journal of chemical
 ecology. 33: 1456-1466.
- Reyes, O., and Casal, M., 2004. Effects of forest fire ash on germination and early growth of
 four *Pinus* species. Plant Ecology Former. 'Vegetatio'. 175:81–89.
- Rice, E. L., 1984. Allelopathy. 2nd Edition, Academic Press, New York, 422.
- Robles, C., Bonin, G., and Garzino, S., 1999. Potentialités autotoxiques et allélopathiques de
 Cistus albidus L. Comptes Rendus de l'Académie des Sciences-Series III-Sciences de la Vie.
 322 : 677-685.
- Rojo, A., and Montero, G., 1996. El pino silvestre en la Sierra de Guadarrama. MAPA, Madrid.
 ISBN: 84-491-0203-0.
- 726 Sagra, J., Ferrandis, P., Plaza-Álvarez, P.A., Lucas-Borja, M.E., González-Romero, J., Alfaro-
- Sánchez, R., De las Heras, J., and Moya, D., 2018. Regeneration of *Pinus pinaster* Aiton
 after prescribed fires: Response to burn timing and biogeographical seed provenance across
 a climatic gradient. Science of the Total Environment. 637-638: 1550-1558.
- Santonja, M., Le Rouzic, B., and Thiebaut, G., 2018. Seasonal dependence and functional
 implications of macrophyte-phytoplankton allelopathic interactions. Freshwater Biology.
 63: 1161-1172.

- Santonja, M., Bousquet-Mélou, A., Greff, S., Ormeño, E., and Fernandez, C., 2019.
 Allelopathic effects of volatile organic compounds from *Pinus halepensis* needles and roots.
 Ecology and Evolution. 9: 8201-8213.
- Sayer, E., 2006. Using experimental manipulation to assess the roles of leaf litter in the
 functioning of forest ecosystems. Biological Reviews. 81: 1-31.
- Silvertown, J., and Charlesworth, D., 2001. Introduction to plant population biology. WileyBlackwell, fourth edition Osney Mead, Oxford..
- Suding, K.N., and Goldberg, D.E., 1999. Variation in the effect of vegetation and litter on
 recruitment across productivity gradients. Journal of Ecology. 87: 436-449.
- 742 Tíscar, P., and Linares, J.C., 2011. Structure and regeneration patterns of *Pinus nigra* ssp.
- salzmannii natural forests: a basic knowledge for adaptive management in a climate change
 scenario. Forests. 2: 1013-1030.
- Tohme, G., Zahreddine, G.N., and Neushwander, J., 1975. Quelques nouvelles données sur le
- statut actuel du loup *Canis lupus pallipes* Sykes, 1831 au Liban. Mammalia. 39: 510-513.
- Tohme, G., and Tohme, H., 1983. Quelques nouvelles données sur le statut actuel de l'hyène.
- 748 *Hyaena hyaena syriaca* Mat., 1900 (Carnivora) au Liban. Mammalia. 47: 345-351.
- Wardle, D.A., Zackrisson, O., and Nilsson, M.C., 1998. The charcoal effect in Boreal forests:
 mechanisms and ecological consequences. Oecologia. 115: 419-426.
- 751 Xiong, S.J. and Nilsson, C., 1999. The effects of plant litter on vegetation: a meta-analysis.
- 752 Journal of Ecology. 87: 984-994.

754 Tables

755

Table 1. Results of the generalized linear mixed models of the number of seedlings according to time, protection and soil treatment. df = degrees of freedom. *F*-values and associated *P*values (** for P < 0.01 and *** for P < 0.001) are indicated.

759

	Year 1			Year 2	
	df	F	Р	F	Р
Time	1	895.4	***	2303.6	***
Protection	1	0.7		10.5	***
Soil treatment	2	12.0	**	39.8	***
Protection× Time	1	6.4	**	42.2	***
Soil treatment × Time	1	60.8	***	46.4	***
Soil treatment \times Protection	2	0.8		0.1	

760

Table 2. Cox proportional-hazard regression models: influence of protection and soil treatments763on seedling emergence and survival. df = degrees of freedom. *F*-values and associated *P*-values764(*** for P < 0.001) are indicated.

	Emergence			Survival		
	df	χ^2	Р	χ^2	Р	
Protection	1	1.47		23.14	***	
Soil treatment	2	205.58	***	102.28	***	
Soil × Protection	2	1.78		0.32		

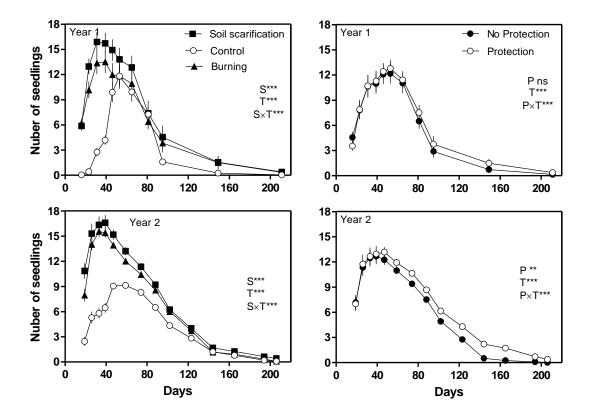
768	Table 3. Results of two-way ANOVAs testing for the effects of substrate type (control, litter
769	burning or soil scarification), green needle aqueous extract concentration (0, 2.5 or 5%), and
770	their interactions on <i>P. pinea</i> seed germination and seedling growth parameters. $df = degrees$
771	of freedom. <i>F</i> -values and associated <i>P</i> -values (* for $P < 0.05$, ** for $P < 0.01$ and *** for $P < 0.01$
772	0.001) are indicated.

	Substrate type Aqueous extract		Substrate \times Extract						
	df	F	Р	df	F	Р	df	F	Р
Seed germination									
Germination rate	2	1.6		2	0.5		4	0.7	
Germination velocity	2	5.3	**	2	4.2	*	4	0.2	
Seedling length									
Shoot length	2	30.8	***	2	2.3		4	2.0	
Root length	2	8.1	***	2	65.0	***	4	2.2	
Total length	2	1.5		2	54.1	***	4	1.7	
Root: shoot length ratio	2	27.1	***	2	38.8	***	4	2.5	*
Seedling biomass									
Shoot biomass	2	0.2		2	0.7		4	2.7	*
Root biomass	2	4.9	**	2	19.8	***	4	3.1	*
Total biomass	2	0.2		2	1.2		4	3.0	*
Root: shoot biomass ratio	2	5.0	**	2	10.6	***	4	0.7	

776 Figures

777

Fig. 1. Change of living seedling number with time (mean \pm SE) according to soil treatment (a, c) and to protection (b, d) during the year 1 (a, b) and year 2 (c, d). S, T and P indicate results of generalized linear mixed models testing for the effects of soil treatment, time and protection on seedling number, respectively. *P*-values are indicated with the respective symbols ** for *P* < 0.01, *** for *P* < 0.001 and ns for non-significant effect. Days are the number of days since installation of the seeds.



784

Fig. 2. Change of the probability of non-emergence with time according to soil treatment.Pairwise comparison between treatments are indicated.

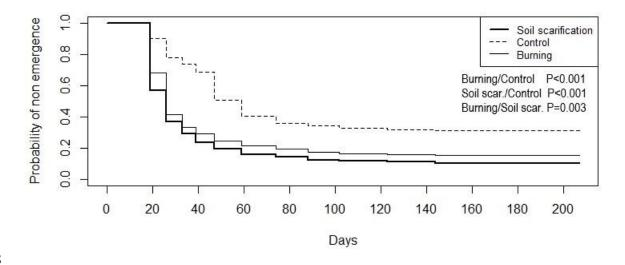
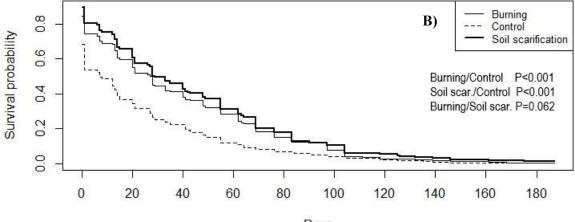


Fig. 3. Change of the probability of survival with time according to protection (a) and soiltreatment (b). Pairwise comparison between soil treatments are indicated.

- 792
- 793

0.8 794 Protection No Protection A) ____ Survival probability 0.6 P < 0.001 4.0 0.2 0.0 0 20 40 60 80 100 120 140 160 180



Days

Fig. 4. Seed germination velocity (a, b), seedling shoot length (c, d), seedling root length (e, f), and root: shoot biomass ratio (g, h) according to substrate type (a, c, e, g) and green needle aqueous extract concentration (b, d, f, h). Values are mean \pm SE; n = 30 for a and b; n = 267 to 286 for c, d, e, f, g and h. Different letters denote significant differences between treatments with b > a (post-hoc Tukey tests). LB = litter burning; SS = soil scarification.

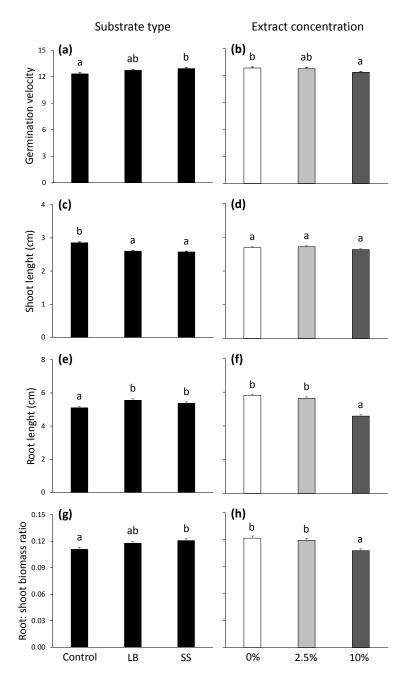
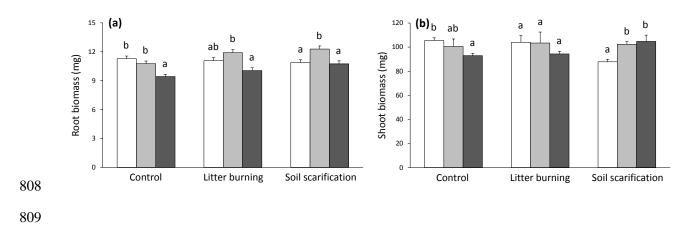


Fig. 5. Seedling root biomass (b) and shoot biomass (c) according to the substrate type \times needle aqueous extract interaction (Table 1). Values are mean \pm SE; n = 267 to 286. Different letters denote significant differences between extract concentrations according to the substrate type considered. White bar: control; light grey bar: 2.5% aqueous extract; dark grey bar: 10% aqueous extract.



810 Supplementary Table and Figures

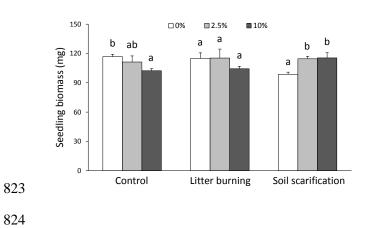
811

812 **Supplementary Table S1.** Comparison of the fragmentation pattern at 40eV of the major 813 metabolite detected in the green needle UV chromatogram (47 s, m/z 191.0566 in negative 814 mode) with the experimental MS² spectra at 40eV of quinic acid (Metlin database). I = fragment 815 intensity in percentage of the Total Ion Chromatogram.

816

		-				
Experimenta		Experimental MS ²				
fragmen	its	fragments of quinic acid				
m/z	I (%)	m/z	I (%)			
44.9986	23.8	44.9982	47			
55.0190	11.2	55.0191	25			
57.0347	14.6	57.0349	21			
58.0060	2.0	58.0055	1			
59.0138	32.9	59.0142	51			
60.0174	1.3	-				
67.0189	11.7	67.019	14			
68.9983	1.2	-				
69.0345	13.3	69.0349	15			
71.0137	12.3	71.0141	12			
71.0501	1.0	-				
72.9930	5.0	-				
73.0295	4.5	73.0297	4			
81.0345	9.9	81.0348	13			
83.0139	1.4					
83.0500	3.6	83.0505	4			
84.0216	2.4	84.0211	2			
85.0293	100	85.0296	98			
86.0326	6.9	-				
87.0085	19.9	87.0091	13			
93.0343	60.7	93.0346	75			
94.0376	6.1	-				
95.0135	1.2	-				
97.0291	2.0	97.029	2			
99.0450	1.4	99.0457	<1			
108.0215	12.8	108.021	16			
109.0292	10.3	109.029	10			
110.0324	1.0	-				

818 **Supplementary Fig. S1.** Seedling total biomass according to the substrate type \times needle 819 aqueous extract interaction (Table 1). Values are mean \pm SE; n = 267 to 286. Different letters 820 denote significant differences between extract concentrations according to the substrate type 821 considered.



Supplementary Fig. S2. UV chromatogram (a) of the green needle aqueous extract (10% DM)
analyzed by ultra-high performance liquid chromatography. Mass spectra (b) of the major
metabolite detected in negative mode at 47 s. Fragmentation mass spectra at 40 eV of the major
ion detected at 47 s.

