

# A multi-dimensional approach to the relationship between insight and aggressiveness in schizophrenia: Findings from the FACE-SZ cohort

A. Schandrin, J. Norton, Stephane Raffard, Bruno Aouizerate, F. Berna, L. Brunel, I. Chéreau-Boudet, T. d'Amato, H. Denizot, C. Dubertret, et al.

## ▶ To cite this version:

A. Schandrin, J. Norton, Stephane Raffard, Bruno Aouizerate, F. Berna, et al.. A multi-dimensional approach to the relationship between insight and aggressiveness in schizophrenia: Findings from the FACE-SZ cohort. Schizophrenia Research, 2019, 204, pp.38-45. 10.1016/j.schres.2018.07.029. hal-02473646

# HAL Id: hal-02473646 https://amu.hal.science/hal-02473646v1

Submitted on 22 Oct 2021

**HAL** is a multi-disciplinary open access archive for the deposit and dissemination of scientific research documents, whether they are published or not. The documents may come from teaching and research institutions in France or abroad, or from public or private research centers.

L'archive ouverte pluridisciplinaire **HAL**, est destinée au dépôt et à la diffusion de documents scientifiques de niveau recherche, publiés ou non, émanant des établissements d'enseignement et de recherche français ou étrangers, des laboratoires publics ou privés.



A multi-dimensional approach to the relationship between insight and aggressiveness in schizophrenia: findings from the FACE-SZ cohort

Schandrin  $A^{a,b}$ , Norton  $J^c$ , Raffard  $S^{a,c,d}$  Aouizerate  $B^{a,e}$ , Berna  $F^{a,f}$ , Brunel  $L^{a,g}$ , Chereau  $I^{a,h}$ , D'Amato  $T^{a,i}$ , Denizot  $H^{a,h}$ , Dubertret  $C^{a,j}$ , Dubreucq  $J^{a,k}$ , Faget  $C^{a,l}$ , Fond  $G^a$ , Gabayet  $F^{a,k}$ , Llorca  $PM^{a,h}$ , Mallet  $J^{a,j}$ , Misdrahi  $D^{a,e}$ , Passerieux  $C^{a,m}$ , Rey  $R^{a,i}$ , Schurhoff  $F^{a,g}$ , Urbach  $M^{a,m}$ , Bonnet  $S^d$ , Capdevielle  $D^{a,c,d}$ 

And the FACE-SZ (FondaMental Academic Centers of Expertise for Schizophrenia) group\*

- <sup>a</sup> Fondation FondaMental, Créteil, France.
- <sup>b</sup> Department of Adult Psychiatry, University Hospital of Nimes, Nimes, France.
- <sup>c</sup> Inserm 1061, Montpellier, France.
- <sup>d</sup> University Department of Adult Psychiatry, La Colombiere Hospital, CHRU Montpellier, University of Montpellier 1, Montpellier, France
- e Department of Adult Psychiatry, Charles Perrens Hospital, F-33076 Bordeaux, France; University of Bordeaux, France ; University of Bordeaux, Inserm, Magendie Neurocenter Pathophysiology of neural plasticity, U862, F-33000 Bordeaux, France f Strasbourg University Hospital, University of Strasbourg, INSERM U1114, Federation of
- Translational Psychiatry, Strasbourg, France
- g INSERM U955, Translational Psychiatry Team, DHU Pe PSY, Centre Expert Schizophrénie, Pôle de Psychiatrie et d'Addictologie des Hôpitaux Universitaires Henri Mondor, Paris Est University, 40 rue de Mesly, 94000 Créteil, France
- <sup>h</sup> Clermont-Ferrand University Hospital, EA 7280 Auvergne University, BP 69 63003 Clermont-Ferrand Cedex 1, France

- <sup>1</sup>University Claude Bernard Lyon 1, Le Vinatier Hospital Pole Est BP 300 39 95 bd Pinel 69678 BRON Cedex, France
- J AP-HP, Department of Psychiatry, Louis Mourier Hospital, Colombes, Inserm U894 Université Paris Diderot, Sorbonne Paris Cité, Faculté de médecine, France
- k Psychosocial Rehabilitation Reference Center, Alpes Isère Hospital, Grenoble, France
- <sup>1</sup> Department of Psychiatry (AP-HM), Sainte-Marguerite University Hospital, Marseille, France
- <sup>m</sup> Department of Adult Psychiatry, Versailles Hospital, Le Chesnay, France; HandiRESP Laboratory, EA4047, UFR Health Sciences Simone Veil, Université de Versailles Saint-Quentin-En-Yvelines, Montigny-le-Bretonneux, France

### \*Members of the FACE-SCZ Group

Andrianarisoa Ma,e, MD; Aouizerate Ba,b, MD PhD; Bazin Na,I, MD; Berna Fa,c, MD PhD; Blanc Oa,d, Msc; Brunel La,e, Msc; Bulzacka Ea,e, Msc; Capdevielle Da,f, MD PhD; Chereau-Boudet Ia,d, MD; Chesnoy-Servanin Ga,g, Msc; Danion Jma,c, MD; D'Amato Ta,g, MD PhD; Deloge Aa,h, MD PhD; Delorme Ca,i, Msc; Denizot Ha,d, MD; Dorey JMa,g, MD; Dubertret Ca,i, MD PhD; Dubreucq Ja,i, MD; Faget Ca,k, MD; Fluttaz Ca,i, Msc; Fond Ga, MD; Fonteneau Sa,l, Msc; Gabayet Fa,i, Msc; Giraud-Baro Ea,i, MD; Lacelle Da,d, Msc; Lançon Ca,k, MD PhD; Laouamri Ha, Msc; Leboyer Ma,e, MD PhD; Le Gloahec Ta,e, Msc; Le Strat Ya,i, MD PhD; Llorcaa,d PM, MD PhD; Mallet Ja,i, MD; Metairie Ea,k, Msc; Misdrahi Da,h, MD; Offerlin-Meyer Ia,c, PhD; Passerieux Ca,l, MD PhD; Peri Pa,k, Msc; Pires Sa,d, Msc; Portalier Ca,i, Msc; Ramet La,l, Msc; Rey Ra,g, MD; Roman Ca,i, Msc; Schandrin Aa,m, MD; Schürhoff Fa,e, MD PhD; Tessier Aa,h, Msc; Tronche Ama,d, MD; Urbach Ma,l, MD; Vaillant Fa,k, Msc; Vehier Aa,g, Msc; Vidailhet Pa,c, MD PhD; Vilà Ea,h, Msc; Yazbek Ha,f, Msc; Zinetti-Bertschy Aa,c, Msc.

## <sup>a</sup> Fondation Fondamental

- Department of Adult Psychiatry, Charles Perrens Hospital, F-33076 Bordeaux,
  France; University of Bordeaux, France; University of Bordeaux, Inserm, Magendie
  Neurocenter Pathophysiology of neural plasticity, U862, F-33000 Bordeaux, France
- <sup>c</sup> Strasbourg University Hospital, University of Strasbourg, INSERM U1114, Federation of Translational Psychiatry, Strasbourg, France
- <sup>d</sup> Clermont-Ferrand University Hospital, EA 7280 Auvergne University, BP 69 63003 Clermont-Ferrand Cedex 1, France
- e INSERM U955, Translational Psychiatry Team, DHU Pe PSY, Centre Expert Schizophrénie, Pôle de Psychiatrie et d'Addictologie des Hôpitaux Universitaires Henri Mondor, Paris Est University, 40 rue de Mesly, 94000 Créteil, France
- f University Department of Adult Psychiatry, La Colombiere Hospital, CHRU Montpellier, University of Montpellier 1, Inserm 1061, Montpellier, France
- g University Claude Bernard Lyon 1, Le Vinatier Hospital Pole Est BP 300 39 95 bd Pinel - 69678 BRON Cedex, France
- h Department of Adult Psychiatry, Charles Perrens Hospital, F-33076 Bordeaux, France; University of Bordeaux, France; University of Bordeaux, CNRS UMR 5287-INCIA, France
- <sup>i</sup> Psychosocial Rehabilitation Reference Center, Alpes Isère Hospital, Grenoble, France
- J AP-HP, Department of Psychiatry, Louis Mourier Hospital, Colombes, Inserm U894 Université Paris Diderot, Sorbonne Paris Cité, Faculté de médecine, France
- <sup>k</sup> Department of Psychiatry (AP-HM), Sainte-Marguerite University Hospital, Marseille, France
- <sup>1</sup> Department of Adult Psychiatry, Versailles Hospital, Le Chesnay, France; HandiRESP Laboratory, EA4047, UFR Health Sciences Simone Veil, Université de Versailles Saint-Quentin-En-Yvelines, Montigny-le-Bretonneux, France

<sup>m</sup> Department of Adult Psychiatry, University Hospital of Nimes, France.

# <u>Corresponding author:</u>

Aurelie SCHANDRIN, MD Address : CHU Carémeau, Pôle de psychiatrie 585, chemin du Mas de Lauze 30029 NÎMES cedex 9

Telephone: 00.33.4.66.68.34.26

Fax: 00.33.4.66.68.38.65

E-mail: aurelie.schandrin@chu-nimes.fr; schandrin.a@gmail.com

Word counts: Text body = 3130

#### 1. Introduction

Aggressiveness is a stigma frequently associated with schizophrenia (SZ) (Barry et al., 2013; Pescosolido et al., 2010). Although on a societal level the proportion of violent crime committed by patients with psychotic disorders is low (less than 10% of the total acts of violence) (Fazel et al., 2009a), there is widespread evidence of a greater risk of violence in SZ patients compared to the general population (Fazel et al., 2009a; Fazel and McGrath, 2014; Tiihonen et al., 1997). Risk factors for violence in SZ patients are increasingly studied to better prevent and handle acts of violence. Commonly reported risk factors are: male gender and younger age (Shaw et al., 2006), single status and unemployment (Elbogen and Johnson, 2009), being violently victimized in the past (Rund, 2018; Witt et al., 2013), previous acts of violence (Witt et al., 2015), deterioration or limitation of cognitive functions (Fullam and Dolan, 2008), anti-social personality (Abushua'leh and Abu-Akel, 2006), substance abuse (Fazel et al., 2010, 2009b; Rund, 2018), invasive psychotic symptoms mainly related to the positive dimension (Swanson et al., 2006), first episode of psychosis (Large and Nielssen, 2011; Nielssen and Large, 2010), non-adherence to psychiatric care (Witt et al., 2013) and lack of antipsychotics (Fazel et al., 2014; Swanson et al., 2008).

Findings on insight as a risk factor for aggressiveness are contradictory (Bonnet et al., 2016), due to considerable methodological and conceptual shortcomings, including heterogeneity in the definition and assessment of insight and violence, a minority of prospective studies and the lack of systematic consideration of possible confounding variables.

The meta-analyse of Witt in 2013 found that violence was strongly associated with a lack of insight (OR = 2.7) according to 6 studies (Witt et al., 2013). But this finding is based on a dichotomous approach to insight while it has been described as a multidimensional state, heterogeneous in its intensity and changing over time (Capdevielle et al., 2013; Raffard et al., 2008). For this reason, studies focusing on insight use multi-dimensional scales such as the Scale to assess Unawareness of Mental Disorder (SUMD) (Amador, 1990), the Insight and Treatment Attitudes Questionnaire (ITAQ) (McEvoy et al., 1981) and the Schedule for Assessment of Insight (SAI) (David et al., 1992). These scales explore the awareness of having a mental illness, of its symptoms and consequences, as well as treatment necessity. Insight is mainly negatively correlated with the severity of psychotic symptoms but positively correlated with depressive symptoms (Mintz et al., 2003a).

Several retrospective studies using a multidimensional approach found an negative

association between insight and violence (Buckley et al., 2004; Ekinci et al., 2012). In a prospective study in 1999, Arango also found a significant negative association in a sample of 63 SZ patients (Arango et al., 1999) but in a later longitudinal study of 46 SZ patients lower scores on the different insight dimensions were not predictors of acts of violence (Arango et al., 2006). In a cross-sectional multicentric US study of 1410 SZ patients measuring violent behaviour over a period of 6 months, no association was found with the different insight dimensions (Swanson et al., 2006).

Regarding aggressiveness, there is no consensual definition. It is often studied focusing only on violent acts with the « Over Aggression Scale » (OAS) (Yudofsky et al., 1986), or on risk factors with the « Historical, Clinical and Risk (HCR) management variables-20 » (Webster et al., 1997) and the MacArthur Community Violence Interview (Steadman et al., 1998). Few studies look beyond the instrumental dimension of aggressiveness and focus on a multi-dimensional approach as explored by the Buss-Perry Aggression Questionnaire (BPAQ) (Buss and Perry, 1992). It is important to take into account the emotional (anger) and cognitive (hostility) components of aggressiveness to better understand the processes that precede the acts of violence and the relationship with complex clinical states such as awareness of illness.

The objective of our study was to examine the relationship between insight and aggressiveness both as multidimensional concepts, in a cross-sectional study involving a large sample of SZ patients. We assume that the association between insight and aggressiveness will vary according to the dimensions.

#### 2. Methods

#### 2.1. Population

The FondaMental Academic Centers of Expertise for Schizophrenia (FACE-SZ) cohort is drawn from an on-going French national network of 10 schizophrenia expert centers (Bordeaux, Clermont-Ferrand, Colombes, Créteil, Grenoble, Lyon, Marseille, Montpellier, Strasbourg and Versailles), set up by the FondaMental Foundation (www.fondation-fondamental.org) (Schürhoff et al., 2015).

Stable patients aged 15 years and above were referred by their general practitioner or psychiatrist to the expert centers for an in-depth assessment. Those diagnosed with schizophrenia, schizoaffective disorder or schizophreniform disorder according to DSM-IV-

TR criteria were subsequently enrolled in the FACE-SZ cohort. The assessment protocol was approved by the relevant ethical review board (CPP-IIe de France IX, January 18th, 2010).

The cohort included 779 patients in September 2016 when the data were extracted, of which 113 were excluded (3 were aged above 65, 110 had missing data on the BPAQ). The analysis was carried out on 666 patients.

#### 2.2. Data collected

#### 2.2.1. General assessment

Each patient was evaluated at inclusion using standardized psychiatric, somatic and neuropsychological assessments and using dedicated electronic medical records. Patients were interviewed by members of the multidisciplinary team.

Socio-demographic data and clinical history were recorded: age, gender, education level, marital status, professional status, housing conditions, age of the first psychotic episode and of the first treatment, duration of untreated psychosis, recent psychotic episode, severity of current psychotic psychopathology, current treatment, substance abuse, depression and global functioning.

Diagnostic interviews were carried out by psychiatrists according to the Structured Clinical Interview for DSM-IV (SCID).

Psychotic and general psychopathology was assessed using Positive And Negative Syndrome Scale (PANSS) (Kay et al., 1987).

Current depressive symptoms were evaluated using the Calgary Depression Scale for Schizophrenia (CDSS). Clinical depression was defined as a score  $\geq 6$  (Addington et al., 1993). Global Assessment of Functioning (GAF) (Jones et al., 1995) was used to evaluate functioning.

#### 2.2.2. Aggressiveness measurement

Aggressiveness was measured using the validated French version (Bouchard, 2007) of the Buss–Perry Aggression Questionnaire (BPAQ), a 29-item self-report scale (Buss and Perry, 1992). It is considered to be a trait measure of individual aggressive tendencies. Replicated factor analysis yielded four scales: physical aggressiveness (9 items), verbal aggressiveness (5 items), anger (7 items), and hostility (8 items). Physical and verbal aggressiveness represent the instrumental dimensions of aggressiveness, anger the emotional dimension and hostility the cognitive dimension. Each of the 29 items is rated on a 5-point scale (1-5), with a total

BPAQ score ranging from 29 to 145 (9 to 45 for physical aggressiveness, 5 to 25 for verbal aggressiveness, 7 to 35 for anger, and 8 to 40 for hostility). High scores reflect higher levels of aggressiveness.

#### 2.2.3. Insight measurement

Insight was evaluated using the abbreviated version of the Scale to assess Unawareness of Mental Disorder (SUMD) (Amador, 1990; Michel et al., 2013), validated in French (Raffard et al., 2010). This version is a standardised expert-rating scale based on a patient interview and comprises 9 items concerning current awareness of the following states: 1) having a mental disorder, 2) consequences of a mental disorder, 3) effects of treatment, 4) hallucinatory experiences, 5) delusional ideas, 6) disorganised thoughts, 7) blunted affect, 8) anhedonia and 9) lack of sociability. Each item was rated as follows: not applicable (0), aware (1), slightly aware/unaware (2), and seriously unaware (3). Symptom awareness was explored only if the patient was sufficiently symptomatic (i.e. score  $\geq 3$  on the PANSS for the same item). For the last 6 items (symptom evaluation), symptom attribution was rated as follows: not applicable (0), correct attribution (1), partial attribution (2) and incorrect attribution (3). In our study, we calculated an average symptom awareness score by dividing the sum of scores on items 4 to 9 by the number of items with a score>0. Patients with ratings of 0 (Not applicable) for all 5 symptom items were reclassified as 1 (Aware). Scores of 0 and 1 were also grouped together for items 1, 2 and 3. Indeed, from a clinical perspective 'not applicable' is usually chosen when a low level of illness or symptoms or an absence of medication makes the investigation of insight not relevant.

The symptom attribution score was calculated by dividing the sum of scores on items 4 to 9 by the number of items with a score>0. Patients with all 5 items rated as 'not applicable' for attribution were considered as missing values as these scores reflected a heterogeneous group of patients who were, for each item, either symptom-free or lacking symptom awareness.

The Birchwood Insight Scale (BIS) was also used to evaluate insight (Birchwood et al., 1994). This brief self-report questionnaire is composed of 8 items with 3 possible answers (agree/disagree/not certain), grouped into 3 sub-scales: awareness of having a mental illness (2 items, score range 0-4), awareness or relabelling of symptoms (2 items, score range 0-4), awareness of necessity of treatment (4 items, score range 0-8).

#### 2.3. Statistical analysis

The patient sample is described in **Table 1** for the main socio-demographic and clinical variables. Percentages are given for categorical variables, and means with standard deviations or medians (min-max) for continuous variables after testing for normality with the Shapiro-Wilk test. The sub-categories of the SUMD and the BIS are described in **Table 2**.

As distributions of scores on the four sub-scales of the BPAQ were skewed (**Figures 1a to 1d**), associations between sub-scales were examined using Spearman correlation coefficients. For the comparative analyses, we chose to group scores into terciles and compare, for each sub-scale, the highest tercile (representing severe aggressiveness) to the lowest two terciles (**Table 3**). SUMD symptom awareness and attribution scores were also grouped into terciles. Ordinal scores on the BIS sub-scales were grouped into categories reflecting low, moderate, high levels of insight.

Univariate associations were tested using logistic regression models, adjusted for age, sex and diagnosis (schizophrenia versus other). Associations with p-values <0.10 in the univariate analysis were further examined in a multivariate analysis. Socio-demographic and clinical variables associated with at least one sub-type of aggressiveness (p<0.20) were entered as adjustment variables. Choices were made between strongly inter-correlated variables measuring similar concepts. A first model was run, adjusting for age, sex, diagnosis, education, duration of untreated psychosis and total PANSS score. A second model was run further adjusted for depression. The significance level was set at p<0.0125 to account for multiple testing with four dependant variables. Analyses were carried out using SAS version 9.4 (SAS Institute, Cary, NC, USA).

#### 3. Results

Patients included in the analysis (666) were compared to those excluded due to missing data on the BPAQ scale (110). There were no differences for the main socio-demographic and clinical variables except for global functioning (p=0.03) and PANSS positive scores (p=0.03), both showing more severe levels in excluded patients.

Of the patients, 74.8% were male and mean age was 31.9 years (SD 9.3) (Table 1). The main diagnosis (according to the DSM IV) was schizophrenia; 82% of patients had been hospitalised at least once and mean age at first hospital admission was 23.6 years (SD 7.1). Sixty point five per cent of patients reported a psychotic episode in the past year. The mean total PANSS score was 70.9 (SD 18.9) and general functioning score 49.1 (SD 13.0). One third (30.9%) of the sample had clinical depression.

The distributions of scores on the four aggressiveness sub-scales are presented in Figures 1a to 1d, with an indication for each sub-scale of the tercile cut-off values. Correlation coefficients between the sub-scales ranged from 0.43 between physical and verbal aggressiveness, to 0.52 between verbal aggressiveness and anger (all p-values<0.0001) (not shown).

The SUMD and BIS insight dimensions are described in Table 2. More than half of the patients were aware of their illness (50.6%), of the consequences of their illness (54.4%) or of the necessity for treatment (55%), as measured by the SUMD.

Hostility was the aggressiveness sub-scale the most strongly associated with insight (Table 3). Significant associations between SUMD and BIS insight dimensions and hostility showed positive relationships, with greater awareness in the severely aggressive terciles. Conversely SUMD awareness of the consequences of illness was related to lower anger, and BIS awareness of treatment necessity to lower verbal aggressiveness.

In the multivariate analysis, associations between the SUMD awareness dimensions and hostility remained significant in Model 1 with patients aware of their illness nearly twice as likely to show hostility than those seriously unaware (OR=2.52, 95% CI.: 1.42-4.46), but not when further adjusting for depression (Table 4). Similarly, in Model 1, patients aware of the consequences of their illness (OR=2.78, 95% CI.: 1.58-4.87) and of their symptoms (OR=2.45, 95% CI.: 1.54-3.91) were more likely to be hostile. Patients moderately aware of the consequences of their illness were more likely to exhibit both physical aggressiveness (OR=2.47, 95% CI.: 1.33-4.60) and anger (OR=2.63, 95% CI.: 1.42-4.86), even when adjusting for depression for anger.

PANSS hostility and PANSS insight were very weakly correlated (Spearman r=0.18, p<0.0001), with a trend towards hostile symptoms increasing with lack of insight. PANSS hostility, whether studied as an ordinal variable (score 1 to 7) or a binary variable (categories 1-2 versus 3+), was associated with none of the dimensions of the SUMD or the BIS.

## 4. Discussion

This study is one of the first to examine the relationship between insight and aggressiveness, both considered as multi-dimensional concepts, in a large sample of patients. Our findings suggest specific sub-types of aggressiveness are linked to specific insight dimensions.

Hostility is the dimension of aggressiveness the most strongly associated with the different dimensions of insight. We found that hostility increased with increasing awareness. To the best of our knowledge, this is the first study to examine the link between hostility measured by BPAQ and insight. Krakowski and Czobor (2012) found that patients in denial of their crime had lower global scores on the BPAQ; they did not however examine the relationships between insight and BPAQ, overall or for each dimension. They also found the opposite relationship between PANSS-measured hostility (G14) and insight (G12) (Krakowski and Czobor, 2012). Hostility as a psychotic symptom assessed by the clinician (PANSS) appears to differ from hostility as a trait measure of individual aggressive tendencies reported by the subject (BPAQ). Hostility as a symptom has frequently been associated with lack of insight (Czobor et al., 2015; Lera Calatayud et al., 2012; Volavka, 2014). Our findings support this inversed relationship between hostile symptoms and insight, both measured using the PANSS. Conversely in our study, BPAQ-measured hostility trait was associated positively with the awareness of having a disease, its consequences and symptoms. But these associations were no longer significant when adjusting for the potential confounding effect of depression, whether clinical depression (as shown in the tables) or depressive symptomatology (on a continuum). This suggests that depression may be a mediating factor on the pathway between insight and self-reported hostility.

In our sample, depression was common (30% of patients). It was found to be positively and strongly associated with better insight (except for awareness of treatment necessity), as in many previous studies (Belvederi Murri et al., 2015; Mintz et al., 2003b).

Self-stigma seems to be a relevant mediator of the association between better insight and depression among patients with schizophrenia (Belvederi Murri et al., 2016; Lien et al., 2016) and could be also a possible explanation for the link with hostility. As a consequence, patients having better insight and depression probably experience a higher level of self-stigma that could lead to the expression of an underlying hostile tendency (trait). We were not able to test this hypothesis that was beyond the scope of our study.

To our knowledge, there are no previous studies on anger and insight. Our findings from the multivariate analysis suggest that anger increases with awareness of the consequences of illness event when adjusting for depression, with the highest association found for patients who were partially aware.

A borderline significant relationship was found in Model 1 between awareness of the consequences of illness and physical aggressiveness with the strongest association being for those who were partially aware. Findings regarding physical aggressiveness run counter to previous studies in which the most physically aggressive patients lacked insight in all clinical

and cognitive dimensions (Arango et al., 1999; Buckley et al., 2004; Ekinci et al., 2012). However, these studies involved smaller sample sizes, sometimes measuring actual physical aggression rather than threat (Buckley), and did not always adjust for confounders. Moreover, once again it is the awareness of the consequences of illness insight dimension that is linked to aggressiveness. This strengthens our hypothesis that specific dimensions of insight could reveal different underlying aggressive tendencies.

Anger and physical aggression are more impulsive and reactional dimensions of aggressiveness, more related to emotional state and less related to cognitive processes. This could explain why they are more marked in intermediate and / or unstable states of insight.

These findings are important for setting up therapeutic programmes to improve insight. Although the direction of the associations cannot be established from our findings, anger and subsequent hostility must be taken into account as possible consequences of improving insight in patients with schizophrenia. The potential mediating effect of depression must also be considered, specifically for hostility. A longitudinal approach is necessary to better understand this relationship and its underlying mechanism.

Our study is original, as to the best of our knowledge it is the first to examine in a large patient sample the association between insight dimensions and different types of aggressiveness. Furthermore, insight was measured using two validated scales, one self-report and one clinician-administered, assessing different approaches to insight. Aggressiveness was also assessed using a validated scale, the BPAQ, which explores instrumental, emotional and cognitive dimensions. Additionally, we were able to adjust for a large number of potential confounders, including depression.

The main limitation is the cross-sectional design of our study. Consequently the causality of the associations between insight and aggressiveness cannot be established. We are not able to conclude that improving insight leads to expressing more aggressive traits. Despite its size, the sample is unlikely to be representative of patients with SZ, given that it was drawn from a cohort constituted from expert centers which were set up primarily to provide expert clinical assessments on request from other clinicians. Also, there was limited data on type of medication and substance abuse was recorded for a sub-sample only.

Our study confirms that a multi-dimensional approach to complex clinical concepts such as insight and aggressiveness is essential. From a therapeutic point of view, improving illness

awareness promotes better adherence to care (Czobor et al., 2015). However, alongside efforts to improve patient insight, it is important to take into account a possible increase in aggressiveness, notably hostility. Further studies are necessary to understand the underlying mechanisms of the associations between insight and aggressiveness dimensions.

## References

Abushua'leh, K., Abu-Akel, A., 2006. Association of psychopathic traits and symptomatology with violence in patients with schizophrenia. Psychiatry Res. 143, 205–211.

Addington, D., Addington, J., Maticka-Tyndale, E., 1993. Assessing depression in schizophrenia: the Calgary Depression Scale. Br. J. Psychiatry.

Amador, X.F., 1990. The scale to assess unawareness of mental disorder (SUMD). Columbia Univ. N. Y. State Psychiatr. Inst.

Arango, C., Bombín, I., González-Salvador, T., García-Cabeza, I., Bobes, J., 2006. Randomised clinical trial comparing oral versus depot formulations of zuclopenthixol in patients with schizophrenia and previous violence. Eur. Psychiatry 21, 34–40.

Arango, C., Calcedo Barba, A., González-Salvador, T., Calcedo Ordóñez, A., 1999. Violence in inpatients with schizophrenia: a prospective study. Schizophr. Bull. 25, 493–503.

Barry, C.L., McGinty, E.E., Vernick, J.S., Webster, D.W., 2013. After Newtown--public opinion on gun policy and mental illness. N. Engl. J. Med. 368, 1077–1081.

Belvederi Murri, M., Amore, M., Calcagno, P., Respino, M., Marozzi, V., Masotti, M., Bugliani, M., Innamorati, M., Pompili, M., Galderisi, S., Maj, M., 2016. The "Insight Paradox" in Schizophrenia: Magnitude, Moderators and Mediators of the Association Between Insight and Depression. Schizophr. Bull. 42, 1225–1233.

Belvederi Murri, M., Respino, M., Innamorati, M., Cervetti, A., Calcagno, P., Pompili, M., Lamis, D.A., Ghio, L., Amore, M., 2015. Is good insight associated with depression among patients with schizophrenia? Systematic review and meta-analysis. Schizophr. Res. 162, 234–247.

Birchwood, M., Smith, J., Drury, V., Healy, J., Macmillan, F., Slade, M., 1994. A self - report Insight Scale for psychosis: reliability, validity and sensitivity to change. Acta Psychiatr. Scand. 89, 62–67.

Bonnet, S., Lacambre, M., Schandrin, A., Capdevielle, D., Courtet, P., 2016. [Insight and psychiatric dangerousness: A review of the literature]. L'Encephale.

Bouchard, J., 2007. Validation de la version française du Aggression Questionnaire auprès de deux échantillons: étudiants universitaires (étude 1) et adultes non-recrutés en milieu universitaire (étude 2). Université du Québec à Chicoutimi.

Buckley, P.F., Hrouda, D.R., Friedman, L., Noffsinger, S.G., Resnick, P.J., Camlin-Shingler, K., 2004. Insight and Its Relationship to Violent Behavior in Patients With Schizophrenia. Am. J. Psychiatry 161, 1712–1714.

Buss, A.H., Perry, M., 1992. The aggression questionnaire. J. Pers. Soc. Psychol. 63, 452–459.

Capdevielle, D., Norton, J., Jaussent, I., Prud'homme, C., Raffard, S., Gelly, F., Boulenger, J.-P., Ritchie, K., 2013. A multi-dimensional approach to insight and its evolution in first-episode psychosis: A 1-year outcome naturalistic study. Psychiatry Res. 210, 835–841.

Czobor, P., Van Dorn, R.A., Citrome, L., Kahn, R.S., Fleischhacker, W.W., Volavka, J., 2015. Treatment adherence in schizophrenia: a patient-level meta-analysis of combined CATIE

and EUFEST studies. Eur. Neuropsychopharmacol. J. Eur. Coll. Neuropsychopharmacol. 25, 1158–1166.

David, A., Buchanan, A., Reed, A., Almeida, O., 1992. The assessment of insight in psychosis. Br. J. Psychiatry J. Ment. Sci. 161, 599–602.

Ekinci, O., Ugurlu, G.K., Albayrak, Y., Arslan, M., Caykoylu, A., 2012. The relationship between cognitive insight, clinical insight, and depression in patients with schizophrenia. Compr. Psychiatry 53, 195–200.

Elbogen, E.B., Johnson, S.C., 2009. The intricate link between violence and mental disorder: Results from the national epidemiologic survey on alcohol and related conditions. Arch. Gen. Psychiatry 66, 152–161.

Fazel, S., Buxrud, P., Ruchkin, V., Grann, M., 2010. Homicide in discharged patients with schizophrenia and other psychoses: A national case-control study. Schizophr. Res. 123, 263–269.

Fazel, S., Gulati, G., Linsell, L., Geddes, J.R., Grann, M., 2009a. Schizophrenia and Violence: Systematic Review and Meta-Analysis. PLoS Med 6, e1000120.

Fazel, S., Långström, N., Hjern, A., Grann, M., Lichtenstein, P., 2009b. Schizophrenia, substance abuse, and violent crime. JAMA 301, 2016–2023.

Fazel, S., McGrath, J.J., 2014. Violence and schizophrenia: risk factors and mediators. Schizophr. Res., Abstracts of the 4th Biennial Schizophrenia International Research Conference 153, Supplement 1, S30.

Fazel, S., Zetterqvist, J., Larsson, H., Långström, N., Lichtenstein, P., 2014. Antipsychotics, mood stabilisers, and risk of violent crime. The Lancet 384, 1206–1214.

Fullam, R.S., Dolan, M.C., 2008. Executive function and in-patient violence in forensic patients with schizophrenia. Br. J. Psychiatry J. Ment. Sci. 193, 247–253.

Jones, S.H., Thornicroft, G., Coffey, M., Dunn, G., 1995. A brief mental health outcome scale-reliability and validity of the Global Assessment of Functioning (GAF). Br. J. Psychiatry J. Ment. Sci. 166, 654–659.

Kay, S.R., Flszbein, A., Opfer, L.A., 1987. The positive and negative syndrome scale (PANSS) for schizophrenia. Schizophr. Bull. 13, 261.

Krakowski, M.I., Czobor, P., 2012. The denial of aggression in violent patients with schizophrenia. Schizophr. Res. 141, 228–233.

Large, M.M., Nielssen, O., 2011. Violence in first-episode psychosis: a systematic review and meta-analysis. Schizophr. Res. 125, 209–220.

Lera Calatayud, G., Herrero Sebastián, N., Aguilar García-Iturrospe, E., González Piqueras, J.C., Sanjuán Arias, J., Leal Cercós, C., 2012. Relationship between insight, violence and diagnoses in psychotic patients. Rev. Psiquiatr. Salud Ment. Engl. Ed. 5, 43–47.

Lien, Y.-J., Chang, H.-A., Kao, Y.-C., Tzeng, N.-S., Lu, C.-W., Loh, C.-H., 2016. Insight, self-stigma and psychosocial outcomes in Schizophrenia: a structural equation modelling approach. Epidemiol. Psychiatr. Sci. 1–10.

McEvoy, J.P., Aland, J., Wilson, W.H., Guy, W., Hawkins, L., 1981. Measuring Chronic Schizophrenic Patients' Attitudes Toward Their Illness and Treatment. Psychiatr. Serv. 32, 856–858.

Michel, P., Baumstarck, K., Auquier, P., Amador, X., Dumas, R., Fernandez, J., Lancon, C., Boyer, L., 2013. Psychometric properties of the abbreviated version of the Scale to Assess Unawareness in Mental Disorder in schizophrenia. BMC Psychiatry 13, 229.

Mintz, A.R., Dobson, K.S., Romney, D.M., 2003a. Insight in schizophrenia: a meta-analysis. Schizophr. Res. 61, 75–88.

Mintz, A.R., Dobson, K.S., Romney, D.M., 2003b. Insight in schizophrenia: a meta-analysis. Schizophr. Res. 61, 75–88.

Nielssen, O., Large, M., 2010. Rates of homicide during the first episode of psychosis and after treatment: a systematic review and meta-analysis. Schizophr. Bull. 36, 702–712.

Pescosolido, B.A., Martin, J.K., Long, J.S., Medina, T.R., Phelan, J.C., Link, B.G., 2010. "A disease like any other"? A decade of change in public reactions to schizophrenia, depression, and alcohol dependence. Am. J. Psychiatry 167, 1321–1330.

Raffard, S., Bayard, S., Capdevielle, D., Garcia, F., Boulenger, J., Gely-Nargeot, M., 2008. [Lack of insight in schizophrenia: a review. Part I: theoretical concept, clinical aspects and Amador's model]. L'Encephale 34, 597–605.

Raffard, S., Trouillet, R., Capdevielle, D., Gely-Nargeot, M.-C., Bayard, S., Larøi, F., Boulenger, J.-P., 2010. [French adaptation and validation of the scale to assess unawareness of mental disorder]. Can. J. Psychiatry Rev. Can. Psychiatr. 55, 523–531.

Rund, B.R., 2018. The association between schizophrenia and violence. Schizophr. Res., article in press

Schürhoff, F., Fond, G., Berna, F., Bulzacka, E., Vilain, J., Capdevielle, D., Misdrahi, D., Leboyer, M., Llorca, P.-M., FondaMental Academic Centers of Expertise for Schizophrenia (FACE-SZ) collaborators, 2015. A National network of schizophrenia expert centres: An innovative tool to bridge the research-practice gap. Eur. Psychiatry J. Assoc. Eur. Psychiatr. 30, 728–735.

Shaw, J., Hunt, I.M., Flynn, S., Meehan, J., Robinson, J., Bickley, H., Parsons, R., McCann, K., Burns, J., Amos, T., Kapur, N., Appleby, L., 2006. Rates of mental disorder in people convicted of homicide. Br. J. Psychiatry 188, 143–147.

Steadman, H.J., Mulvey, E.P., Monahan, J., Robbins, P.C., Appelbaum, P.S., Grisso, T., Roth, L.H., Silver, E., 1998. Violence by people discharged from acute psychiatric inpatient facilities and by others in the same neighborhoods. Arch. Gen. Psychiatry 55, 393–401.

Swanson, J.W., Swartz, M.S., Van Dorn, R.A., et al, 2006. A national study of violent behavior in persons with schizophrenia. Arch. Gen. Psychiatry 63, 490–499.

Swanson, J.W., Swartz, M.S., Van Dorn, R.A., Volavka, J., Monahan, J., Stroup, T.S., McEvoy, J.P., Wagner, H.R., Elbogen, E.B., Lieberman, J.A., 2008. Comparison of antipsychotic medication effects on reducing violence in people with schizophrenia. Br. J. Psychiatry 193, 37–43.

Tiihonen, J., Isohanni, M., Räsänen, P., Koiranen, M., Moring, J., 1997. Specific major mental disorders and criminality: a 26-year prospective study of the 1966 northern Finland birth cohort. Am. J. Psychiatry 154, 840–845.

Volavka, J., 2014. Aggression in Psychoses. Adv. Psychiatry 2014, 1–20.

Webster, C.D., Simon Fraser University, Mental Health, L., and Policy Institute, Forensic Psychiatric Services Commission of British Columbia, 1997. HCR-20: assessing risk for violence. Mental Health, Law, and Policy Institute, Simon Fraser University, in cooperation with the British Columbia Forensic Psychiatric Services Commission, Burnaby, B.C.

Witt, K., Lichtenstein, P., Fazel, S., 2015. Improving risk assessment in schizophrenia: epidemiological investigation of criminal history factors. Br. J. Psychiatry J. Ment. Sci. 206, 424–430.

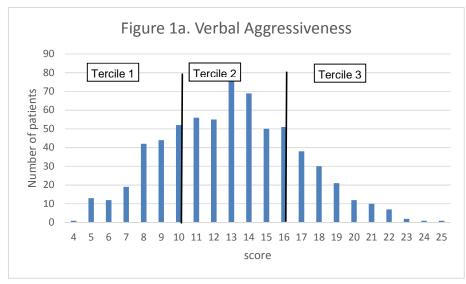
Witt, K., van Dorn, R., Fazel, S., 2013a. Risk Factors for Violence in Psychosis: Systematic Review and Meta-Regression Analysis of 110 Studies. PLoS ONE 8, e55942.

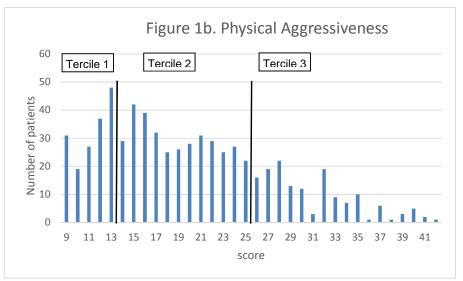
Witt, K., van Dorn, R., Fazel, S., 2013b. Risk Factors for Violence in Psychosis: Systematic Review and Meta-Regression Analysis of 110 Studies. PLoS ONE 8, e55942.

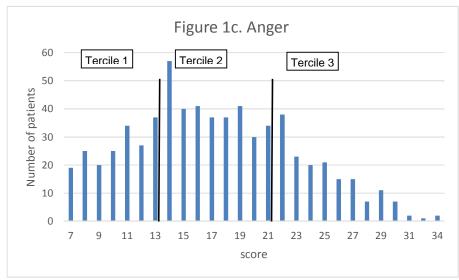
Yudofsky, S.C., Silver, J.M., Jackson, W., Endicott, J., Williams, D., 1986. The Overt Aggression Scale for the objective rating of verbal and physical aggression. Am. J. Psychiatry 143, 35–39.

Figures 1a, 1b, 1c, 1d. Description of the four types of aggressiveness (BPAQ)

# Q) (For colour reproduction)







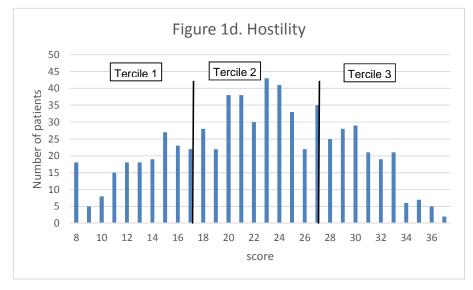


Table 1. Socio-demographic and clinical characteristics of the sample (N=666)

|  | N   | %           |
|--|-----|-------------|
| Age (mean, sd)                         | 666 | 31.9 (9.3)  |
| Sex (male)                             | 666 | 74.8        |
| Education:                             | 602 |             |
| Low                                    |     | 23.3        |
| Moderate (high school)                 |     | 34.7        |
| High (university)                      |     | 42.0        |
| Marital Status:                        | 592 |             |
| Single                                 |     | 85.1        |
| Married, living together               |     | 10.5        |
| Other (divorced, separated,            |     | 4.4         |
| widowed,)                              |     |             |
| Occupation:                            | 476 |             |
| Employed                               |     | 15.1        |
| Unemployed                             |     | 65.5        |
| Other (student, retired,)              |     | 19.3        |
| Living alone (yes)                     | 601 | 28.3        |
| Substance abuse (yes) *                | 419 | 30.3        |
| DSMIV diagnosis:                       | 666 |             |
| Schizophrenia                          |     | 75.4        |
| Schizoaffective disorder               |     | 22.8        |
| Schizophreniform disorder              |     | 1.8         |
| Age first psychotic episode (mean, sd) | 626 | 21.5 (6.5)  |
| Age first hospitalisation (mean, sd)   | 550 | 23.6 (7.1)  |
| Duration Untreated Psychosis (>1 yr)   | 558 | 33.4        |
| Depression (Calgary score>6)           | 592 | 30.9        |
| Global functioning score (mean, sd)    | 637 | 49.1 (13.0) |
| Psychotic episode in past year         | 574 | 60.5        |
| PANSS Scores (mean, sd):               |     |             |
| Positive                               | 648 | 14.7 (5.5)  |
| Negative                               | 647 | 20.6 (7.2)  |
| General Psychopathology                | 647 | 35.6 (10.1) |
| Total score                            | 646 | 70.9 (18.9) |
| Medication *:                          |     |             |
| Antipsychotic medication               | 490 | 79.6        |
| Anxiolytic medication                  | 490 | 23.1        |
| Hypnotic medication                    | 490 | 6.9         |
| Antidepressant medication              | 490 | 28.9        |

<sup>\*</sup> Available for a sub-sample of patients

Table 2. Description of the insight dimensions according to the SUMD (N=636) and the BIS (N=613)

|   | %         |
|---|-----------|
| Insight   |           |
| SUMD Insight dimensions:                            |           |
| Awareness of illness                                |           |
| Aware (1)   | 50.6      |
| Slightly aware/unaware (2)                          | 31.9      |
| Seriously unaware (3)                               | 17.5      |
| Awareness of consequences of illness*               |           |
| Aware (1)   | 54.4      |
| Slightly aware/unaware (2)                          | 28.5      |
| Seriously unaware (3)                               | 17.1      |
| Awareness of effect of medication*                  |           |
| Aware (1)   | 55.0      |
| Slightly aware/unaware (2)                          | 31.2      |
| Seriously unaware (3)                               | 13.8      |
| Schodsly dilaware (5)                               | 13.0      |
| Awareness of the 5 main symptoms (median, min-max)* | 1.5 (1-3) |
| Attribution of symptoms (median, min-max) (N=541)   | 2 (1-3)   |
| Birchwood insight dimensions:                       |           |
| Awareness of illness                                |           |
| Low (0,1,2)   | 20.2      |
| Moderate (3)  | 38.7      |
| High (4)  | 41.1      |
| Awareness of symptoms                               |           |
| Low (0,1)   | 32.3      |
| Moderate (2,3)                                      | 20.1      |
| High (4)  | 47.6      |
| Awareness of necessity of treatment                 |           |
| Low (<3)  | 18.9      |
| Moderate (3-4[)                                     | 38.8      |
| High ( <u>&gt;</u> 4)                               | 42.3      |

<sup>\*</sup>for these variables, patients with a score of 0 (not applicable) were reclassified as Aware (1), as this usually corresponds to an absence of consequences of illness, medication or symptoms. The number of patients concerned for each variable was 9, 17 and 28, respectively.

Table 3. Type of aggressiveness (tercile 1&2 versus 3) according to SUMD (N=636) and BIS insight dimensions (N=613): univariate logistic regression analysis, adjusted for sex, age and diagnosis (schizophrenia versus other)

|   |     | Verbal Aggressiveness |       | Physical Aggressiveness |       | Anger |       |       | Hostility |       |       |       |       |
|---|-----|-----------------------|-------|-------------------------|-------|-------|-------|-------|-----------|-------|-------|-------|-------|
|   | n   | 1-2                   | 3     |                         | 1-2   | 3     |       | 1-2   | 3         |       | 1-2   | 3     |       |
|   |     | %                     | %     | р                       | %     | %     | р     | %     | %         | р     | %     | %     | р     |
| SUMD Insight dimensions :               |     | (425)                 | (211) |                         | (425) | (211) |       | (423) | (213)     |       | (395) | (241) |       |
| Awareness of illness                    |     |                       |       |                         |       |       |       |       |           |       |       |       |       |
| Seriously unaware                       | 105 | 16.7                  | 16.1  |                         | 18.4  | 12.8  |       | 17.2  | 15.0      |       | 20.0  | 10.8  |       |
| Slightly aware/unaware                  | 203 | 30.6                  | 34.6  |                         | 32.2  | 31.3  |       | 33.6  | 28.7      |       | 33.2  | 29.9  |       |
| Aware                                   | 328 | 52.7                  | 49.3  | 0.49                    | 49.4  | 55.9  | 0.10  | 49.2  | 56.3      | 0.29  | 46.8  | 59.3  | 0.003 |
| Awareness of consequences of illness    |     |                       |       |                         |       |       |       |       |           |       |       |       |       |
| Seriously unaware                       | 109 | 17.2                  | 17.0  |                         | 18.8  | 13.7  |       | 18.7  | 14.1      |       | 20.5  | 11.6  |       |
| Slightly aware/unaware                  | 181 | 26.8                  | 31.8  |                         | 26.1  | 33.2  |       | 25.0  | 35.2      |       | 30.4  | 25.3  |       |
| Aware                                   | 346 | 56.0                  | 51.2  | 0.26                    | 55.1  | 53.1  | 0.05  | 56.3  | 50.7      | 0.009 | 49.1  | 63.1  | 0.002 |
| Awareness of effect of medication       |     |                       |       |                         |       |       |       |       |           |       |       |       |       |
| Seriously unaware                       | 88  | 12.9                  | 15.6  |                         | 14.6  | 12.3  |       | 14.9  | 11.7      |       | 15.7  | 10.8  |       |
| Slightly aware/unaware                  | 198 | 31.3                  | 30.8  |                         | 31.3  | 30.8  |       | 30.3  | 32.9      |       | 32.7  | 28.6  |       |
| Aware                                   | 350 | 55.8                  | 53.6  | 0.61                    | 54.1  | 56.9  | 0.64  | 54.8  | 55.4      | 0.54  | 51.6  | 60.6  | 0.07  |
| Awareness of 5 main symptoms (terciles) |     |                       |       |                         |       |       |       |       |           |       |       |       |       |
| Low –unaware                            | 231 | 35.1                  | 38.9  |                         | 37.2  | 34.6  |       | 36.2  | 36.6      |       | 41.5  | 27.8  |       |
| Moderate -slightly aware                | 186 | 28.7                  | 30.3  |                         | 27.7  | 32.2  |       | 30.0  | 27.7      |       | 28.4  | 30.7  |       |
| High - aware                            | 219 | 36.2                  | 30.8  | 0.31                    | 35.1  | 33.2  | 0.48  | 33.8  | 35.7      | 0.78  | 30.1  | 41.5  | 0.002 |
| Attribution of symptoms (terciles)*     |     |                       |       |                         |       |       |       |       |           |       |       |       |       |
| Low - Incorrect                         | 284 | 50.8                  | 55.7  |                         | 52.7  | 52.1  |       | 52.6  | 52.2      |       | 56.8  | 45.7  |       |
| Moderate - partially correct            | 145 | 27.1                  | 26.2  |                         | 26.2  | 28.0  |       | 27.3  | 25.8      |       | 24.9  | 29.8  |       |
| High - correct                          | 112 | 22.1                  | 18.0  | 0.45                    | 21.1  | 19.9  | 0.896 | 20.1  | 21.9      | 0.86  | 18.3  | 24.2  | 0.04  |
| Birchwood insight dimensions            |     | (407)                 | (206) |                         | (405) | (208) |       | (403) | (210)     |       | (372) | (241) |       |
| Awareness of illness                    |     |                       |       |                         |       |       |       |       |           |       |       |       |       |
| Low                                     | 124 | 19.9                  | 20.9  |                         | 22.0  | 16.8  |       | 22.6  | 15.7      |       | 24.2  | 14.1  |       |
| Moderate                                | 237 | 39.6                  | 36.9  |                         | 36.8  | 42.3  |       | 36.5  | 42.9      |       | 38.4  | 39.0  |       |
| High                                    | 252 | 40.5                  | 42.2  | 0.75                    | 41.2  | 40.9  | 0.24  | 40.9  | 41.4      | 0.09  | 37.4  | 46.9  | 0.005 |
| Awareness of symptoms                   |     |                       |       |                         |       |       |       |       |           |       |       |       |       |
| Low                                     | 198 | 30.7                  | 35.4  |                         | 33.1  | 30.7  |       | 34.2  | 28.5      |       | 35.5  | 27.4  |       |
| Moderate                                | 123 | 21.4                  | 17.5  |                         | 21.0  | 18.3  |       | 19.6  | 21.0      |       | 19.9  | 20.3  |       |
| High                                    | 292 | 47.9                  | 47.1  | 0.46                    | 45.9  | 51.0  | 0.38  | 46.2  | 50.5      | 0.28  | 44.6  | 52.3  | 0.09  |
| Awareness of necessity of treatment     |     |                       |       |                         |       |       |       |       |           |       |       |       |       |
| Low                                     | 116 | 15.2                  | 26.2  |                         | 18.5  | 19.7  |       | 19.8  | 17.2      |       | 19.6  | 17.8  |       |
| Moderate                                | 238 | 41.8                  | 33.0  |                         | 38.3  | 39.9  |       | 39.5  | 37.6      |       | 39.5  | 37.8  |       |
| High                                    | 259 | 43.0                  | 40.8  | 0.006                   | 43.2  | 40.4  | 0.98  | 40.7  | 45.2      | 0.45  | 40.9  | 44.4  | 0.65  |

Table 4. . Type of aggressiveness (tercile 1&2 versus 3) according to SUMD (N=539) and BIS insight dimensions (N=500): multivariate logistic regression analysis

| (N=500): multivariate logistic regression a | anaiysis<br>N |          |             |          | Model 2** |             |          |  |
|---|---------------|----------|-------------|----------|-----------|-------------|----------|--|
|   | IN            | OR       | 95% CI      | р        | OR        | 95% CI      | <u>р</u> |  |
| Verbal Aggressiveness                       |               | <u> </u> | 3070 3.     | <u> </u> | <u> </u>  | 0070 0.     | <u> </u> |  |
| BIS Awareness of necessity of treatment     |               |          |             |          |           |             |          |  |
| Low   | 95            | 1        |             |          |           |             |          |  |
| Moderate                                    | 193           | 0.48     | (0.28-0.82) |          |           |             |          |  |
| High  | 212           | 0.64     | (0.38-1.09) | 0.03     |           |             |          |  |
| 1.1911                                      | 212           | 0.04     | (0.56-1.09) | 0.03     |           |             |          |  |
| Physical Aggressiveness                     |               |          |             |          |           |             |          |  |
| SUMD Awareness of illness                   |               |          |             |          |           |             |          |  |
| Seriously unaware                           | 84            | 1        |             |          |           |             |          |  |
| Slightly aware/unaware                      | 176           | 1.76     | (0.95-3.29) |          |           |             |          |  |
| Aware                                       | 279           | 2.32     | (1.26-4.27) | 0.02     |           |             |          |  |
| SUMD Awareness of consequences              |               |          | ,           |          |           |             |          |  |
| Seriously unaware                           | 89            | 1        |             |          | 1         |             |          |  |
| Slightly aware/unaware                      | 149           | 2.57     | (1.38-4.77) |          | 2.47      | (1.33-4.60) |          |  |
| Aware                                       | 301           | 2.03     | (1.12-3.66) | 0.01     | 1.83      | (1.00-3.35) | 0.02     |  |
|   |               |          | (= 0.00)    | 0.0.     |           | (1.00 0.00) | 0.02     |  |
| Anger                                       |               |          |             |          |           |             |          |  |
| SUMD Awareness of consequences              |               |          |             |          |           |             |          |  |
| Seriously unaware                           | 89            | 1        |             |          | 1         |             |          |  |
| Slightly aware/unaware                      | 149           | 2.75     | (1.49-5.08) |          | 2.63      | (1.42-4.86) |          |  |
| Aware                                       | 301           | 1.92     | (1.07-3.45) | 0.005    | 1.71      | (0.94-3.10) | 0.006    |  |
| BIS Awareness of illness                    |               |          |             |          |           |             |          |  |
| Low   | 105           | 1        |             |          |           |             |          |  |
| Moderate                                    | 194           | 1.54     | (0.89-2.64) |          |           |             |          |  |
| High  | 201           | 1.67     | (0.97-2.89) | 0.17     |           |             |          |  |
|   |               |          |             |          |           |             |          |  |
| Hostility                                   |               |          |             |          |           |             |          |  |
| SUMD Awareness of illness                   |               |          |             |          |           |             |          |  |
| Seriously unaware                           | 84            | 1        |             |          | 1         |             |          |  |
| Slightly aware/unaware                      | 176           | 1.56     | (0.87-2.82) |          | 1.33      | (0.73-2.42) |          |  |
| Aware                                       | 279           | 2.52     | (1.42-4.46) | 0.003    | 1.95      | (1.08-3.50) | 0.044    |  |
| SUMD Awareness of consequences              |               |          |             |          |           |             |          |  |
| Seriously unaware                           | 89            | 1        |             |          | 1         |             |          |  |
| Slightly aware/unaware                      | 149           | 1.55     | (0.85-2.83) |          | 1.38      | (0.75-2.54) |          |  |
| Aware                                       | 301           | 2.78     | (1.58-4.87) | 0.0004   | 2.15      | (1.21-3.82) | 0.016    |  |
| SUMD Awareness of effect of medication      |               |          |             |          |           |             |          |  |
| Seriously unaware                           | 75            | 1        |             |          |           |             |          |  |
| Slightly aware/unaware                      | 172           | 1.22     | (0.67-2.23) |          |           |             |          |  |
| Aware                                       | 292           | 1.95     | (1.10-3.46) | 0.02     |           |             |          |  |
| SUMD Awareness of symptoms (terciles)       |               |          |             |          |           |             |          |  |
| Low –unaware                                | 196           | 1        |             |          | 1         |             |          |  |
| Moderate -slightly aware                    | 159           | 1.54     | (0.92-2.43) |          | 1.22      | (0.76-1.97) |          |  |
| High - aware                                | 184           | 2.45     | (1.54-3.91) | 0.0008   | 1.90      | (1.17-3.09) | 0.026    |  |
| SUMD Attribution of symptoms (terciles)     |               |          | ,           |          |           | ,           |          |  |
| Low - Incorrect                             | 243           | 1        |             |          |           |             |          |  |
| Moderate - partially correct                | 120           | 1.61     | (1.01-2.57) |          |           |             |          |  |
| High - correct                              | 97            | 1.88     | (1.15-3.09) | 0.021    |           |             |          |  |
| BIS Awareness of symptoms                   | ٠.            |          | (           | J.J.     |           |             |          |  |
| Low   | 162           | 1        |             |          |           |             |          |  |
| Moderate                                    | 94            | 1.28     | (0.75-2.18) |          |           |             |          |  |
| High  | 244           | 1.42     | (0.73-2.18) | 0.27     |           |             |          |  |
| BIS Awareness of illness                    | _ (7          | →∠       | (0.00 2.10) | 0.21     |           |             |          |  |
| Low   | 105           | 1        |             |          |           |             |          |  |
| Moderate                                    | 194           | 1.52     | (0.91-2.55) |          |           |             |          |  |
| High  | 201           | 2.09     | (1.24-3.52) | 0.020    |           |             |          |  |
|   | 201           | 2.09     | (1.24-3.32) | 0.020    | . ,       |             |          |  |

<sup>\*</sup>Model 1: adjusted for sex, age, diagnosis, education, duration untreated psychosis (>1 yr), PANSS total score \*\* Model 2: further adjusted for depression (score <a>6</a>