

Semantic compensation and novel word learning in university students with dyslexia

Maud Rasamimanana, Mylène Barbaroux, Pascale Colé, Mireille R Besson

▶ To cite this version:

Maud Rasamimanana, Mylène Barbaroux, Pascale Colé, Mireille R Besson. Semantic compensation and novel word learning in university students with dyslexia. Neuropsychologia, 2020, 139, pp.107358. 10.1016/j.neuropsychologia. 2020. 107358. hal-03170747

HAL Id: hal-03170747 https://amu.hal.science/hal-03170747v1

Submitted on 12 Sep 2024

HAL is a multi-disciplinary open access archive for the deposit and dissemination of scientific research documents, whether they are published or not. The documents may come from teaching and research institutions in France or abroad, or from public or private research centers.

L'archive ouverte pluridisciplinaire **HAL**, est destinée au dépôt et à la diffusion de documents scientifiques de niveau recherche, publiés ou non, émanant des établissements d'enseignement et de recherche français ou étrangers, des laboratoires publics ou privés.

Version of Record: https://www.sciencedirect.com/science/article/pii/S0028393220300282 Manuscript 29e624624cba6c9c58382b3a6850c1b4

Semantic compensation and novel word learning in university students with dyslexia

Maud Rasamimanana¹, Mylène Barbaroux¹, Pascale Colé² & Mireille Besson¹

¹Laboratoire de Neurosciences Cognitives, CNRS et Aix-Marseille Université, Fédération 3C and

Institute for Language and Communication in the Brain (ILCB)

²Laboratoire de Psychologie Cognitive, CNRS et Aix-Marseille Université, Fédération 3C and Institute

for Language and Communication in the Brain (ILCB)

Keywords: students with dyslexia, skilled readers, novel word learning, error rate, reaction

Times, N200 component, N400 component, sustained frontal negativity, LPC

Acknowledgment: We would like to thank all the students who participated in this experiment as well as Charles-Elie Dangremont for help in behavioral testing and Abdessadek El Ahmadi for precious advices related to statistical analyses. This work, carried out within the Laboratoire de Neurosciences Cognitives has benefitted from the support of the CNRS and from the French government through the Labex BLRI (ANR-11-LABX-0036) and the ILCB, managed by the French National Agency for Research (ANR), under the program

doctoral fellowship from the French Ministry of Research and Education.

Reprint requests should be sent to Pascale Colé, Laboratoire de Psychologie Cognitive,

"Investissements d'Avenir" (ANR-11-IDEX-0001-02). Mylène Barbaroux is supported by a

Université Aix Marseille, Centre Saint Charles, 3 Place Victor Hugo, Marseille, France, 13331,

or

via

e-mail:

pascale.cole@univ-amu.fr.

1

Highlights

- University students with dyslexia are impaired in phonological categorization tasks
- They showed additional evidence of persistent phonological deficits in the novel phonological tasks that were used here
- Phonological deficit does not prevent them from learning the meaning of novel words as well as control skilled readers do
- Students with dyslexia possibly mobilized more frontal resources to reach levels of performance similar to skilled readers when learning novel words
- Overall, results support the semantic compensation hypothesis in adults with dyslexia

Abstract

The aim of this experiment was to use behavioral and electrophysiological methods to compare university students with dyslexia and matched skilled readers in a novel word learning experiment that included phonological categorization tasks, a word learning phase and a test phase with matching and semantic tasks. Specifically, we aimed at disentangling two hypotheses. If phonological processing drives novel word learning and if phonological processing is impaired in students with dyslexia, they should perform lower than skilled readers not only in the phonological categorization tasks but also in the matching and semantic tasks. By contrast, if students with dyslexia use semantic knowledge to compensate for their phonological deficits, should be able to reach the same level of performance and show similar enhancements of the N200 and N400 components than skilled readers in the matching and semantic tasks. Results at both behavioral and electrophysiological levels showed that the phonological deficits evidenced in the phonological tasks did not impede students with dyslexia to learn the meaning of novel words, possibly because they mobilized more frontal resources than skilled readers. These results are discussed within a general framework of semantic compensation in adults with dyslexia.

1. Introduction

Developmental dyslexia (hereafter dyslexia) is a long-lasting reading deficit persisting in adulthood (Cavalli et al., 2018) and which is characterized by poor word decoding, low levels of reading fluency, and poor spelling performance (American Psychiatric Association, 2013). While the issue of whether these deficits are language specific or domain general (e.g., automatization deficit, poor working memory, reduced statistical learning ...) is still hotly debated (Ahissar et al., 2006; Banai & Ahissar, 2010; Jones et al, 2018; Kahta & Schiff, 2019; Nicolson & Fawcett, 1990; Oganian & Ahissar, 2012; Smith-Spark & Fisk, 2007; Vandermosten et al, 2019, but see Schmalz et al, 2017), the causes of dyslexia are likely to be multifactorial (Haft et al., 2016; Perry et al., 2019). Moreover, deficits in phonological processing have long been considered as one of the hallmarks of dyslexia in a majority of children with dyslexia (Ramus, 2003; Saksida et al., 2016; White et al., 2006). The specific nature of this phonological deficit is still under debate (Ramus, 2014; Szenkovits et al., 2016): whether caused by underspecified phonological representations (Boets et al., 2007; Noordenboos et al., 2012), by a delayed access to and retrieval of phonological codes (Boets et al., 2013; Ramus & Szenkovits, 2008) or by less sensitivity to statistical learning (Daikhin et al, 2017; Vandermosten et al, 2019). Whatever the nature of the phonological deficit, one consequence is that it may negatively impact the integration of task demands (Smith-Spark & Fisk, 2007) as well as the acquisition of novel phonological forms and consequently hinder the phonology-to-orthography mapping that is necessary in acquiring reading and writing skills (Ahissar et al., 2006; Kimppa et al., 2018; Thomson & Goswami, 2010). Nevertheless, there is also evidence suggesting that children with dyslexia may compensate for their phonological deficits by relying on morphological and semantic information during reading (Betjemann & Keenan, 2008; Elbro, 1989; Hennessey et al., 2012; Nobre & Salles, 2016; Quémart & Casalis, 2015). For instance, van der Kleij and collaborators used a picture-word priming design with 6th grade children to test for phonological and semantic priming effects (van der Kleij, et al., 2019). They found that semantic priming effects, but not phonological priming effects, were stronger in children with dyslexia than in typical readers. Moreover, semantic priming effects predicted word and pseudoword reading efficiency in children with dyslexia, with better reading skills in children showing larger semantic priming effects (for similar conclusion, see Van Rijthoven et al., 2018).

Preserved morphological and semantic processing in children may contribute to explain why some adolescents and young adults with dyslexia, showing persistent phonological deficits (Elbro et al., 1994; Elbro & Arnbak, 1996; Ramus et al., 2003; Martin et al., 2010), nevertheless manage to overcome their difficulties to reach a level of reading comprehension (Deacon et al., 2012; Hebert, et al., 2017), and of general knowledge sufficiently high to follow up high school and university studies (Elbro et al., 1994). For instance, it has been suggested that adults with dyslexia possibly involve in conscious compensation (Nicolson & Fawcett, 1990) to allocate more resources than skilled readers to semantic information (Robichon et al., 2002). More recently, it has been suggested that students with dyslexia are able to use semantic cues contained in morphemes (Cavalli et al., 2016a; 2017a; Law et al., 2015; 2017; Martin et al., 2013) and their enhanced vocabulary skills (Cavalli et al., 2016b) to compensate for their reading deficits. For instance, using oral tasks Cavalli et al. (2016a) found preserved morphological processing, together with impaired phonological processing in students with dyslexia compared to skilled readers strictly matched on educational level, non-verbal efficiency and vocabulary knowledge. The magnitude of the dissociation between phonological and morphological processing was correlated with reading performance: when the dissociation was strong and in favor of morphological processing skills, students with dyslexia showed higher reading scores. This set of results was taken as evidence for a compensation hypothesis based on morphological skills, possibly because morphemes composing words are short and frequent language units systematically associated with meaning, thereby facilitating access to word meaning during reading. In line with this proposal, Cavalli et al. (2017b) recently showed, using both lexical decision task and magnetoencephalography, that morphological effects were stronger over frontal regions and developed earlier (100-200 msec) in students with dyslexia than in skilled readers (around 400 ms). Thus, morphological codes of words are activated earlier in high-achieving adults with dyslexia than in skilled-readers, suggesting that morphological processing may play a special role as a compensatory mechanism in this population.

1.1. The present study

The aim of the present study was to go one step further in order to better understand the impact of phonological deficits on higher cognitive functions in university students with dyslexia. More precisely, we aimed at identifying some of the compensation processes that these individuals may have developed to overcome their deficits when processing oral language. In order to do so, we analyzed both behavioral and electrophysiological measures in a word learning design previously developed by Dittinger et al. (2016; 2017) that allows exploring different stages of word learning (phonological processing, learning picture-word associations and testing how well these associations are learned and integrated into semantic memory). To our knowledge, no electrophysiological studies have yet been conducted on novel word learning in adults with dyslexia and such studies are needed to

understand which neural processes are impaired and which are preserved in dyslexia. More precisely, university students with dyslexia and matched skilled readers were first presented with phonological categorization tasks in which they categorize novel monosyllabic words based on pitch (high or low), on vowel duration (short or long), on aspiration (/p/ or /p^h/ or on voicing (/b/ or /p/). Participants were then asked to learn the meaning of these novel monosyllabic words through picture-word associations (learning phase) and they were subsequently tested on whether they indeed learned the picture-word associations (matching task) and on whether learning generalized to new related pictures that they had not seen before in the experiment (semantic task).

Based on the results described above (e.g., Cavalli et al., 2016a; Martin et al., 2013) and those by Serniclaes et al. (2004) reporting speech sound discrimination and categorization deficits in adults with dyslexia (see also the meta-analysis by Noordenbos & Serniclaes, 2015 for phoneme identification deficits), we predicted that students with dyslexia should perform lower than skilled readers in the phonological categorization tasks. Of main interest was to examine the consequences of such phonological difficulties on subsequent tasks. If phonological processing drives more efficient novel word learning, via better phonological representation of the novel words and strengthened associations to word meaning, as predicted by the "phonetic-phonological-lexical continuity" or "cascading" hypotheses (Cooper & Wang, 2012, 2013; Dittinger et al., 2016, 2017; Wong & Perrachione, 2007), or via enhanced sensitivity to sound regularities (Daikhin et al, 2017; Vandermosten et al, 2019), phonological deficits in university students with dyslexia should negatively impact novel word learning. Therefore, dyslexic participants should perform lower than skilled readers not only in the phonological categorization tasks but also in the matching and

semantic tasks. By contrast, if students with dyslexia use semantic knowledge (morphological knowledge is one type of semantic knowledge) to compensate for their phonological deficits (Cavalli et al., 2016a; 2016b; 2017; Martin et al., 2013), they should reach the same level of performance than skilled readers in the matching and semantic tasks.

Turning to the electrophysiological aspects, novel word learning experiments with adult skilled readers typically focused on the N400 component, considered as a good index of semantic processing (Kutas & Hillyard, 1980; 1984). Main results revealed that the N400 component develops very rapidly (e.g., within a few minutes, Dittinger et al., 2016 or with a single word exposure, Borovsky et al., 2010) when novel words acquire meaning ("fast mapping, Carey, 1978) and that the N400 to novel words showed a frontal distribution (Borovsky et al., 2010; Mestres-Missé et al., 2007). This scalp distribution was taken to reflect the formation of new associations and/or the initial building-up of word representations in episodic memory (Rodriguez-Fornells, Cunillera, Mestres-Missé, & De Diego-Balaguer, 2009; Wagner et al., 1998). Interestingly, when the meaning of the novel words has been integrated into semantic networks (Borovsky et al., 2012; Batterink & Neville, 2011), the N400 showed the typical centro-parietal distribution (Kutas & Hillyard, 1980).

Moreover, in the Dittinger et al. (2016) experiment, an N200 component, taken to reflect early contextual influences (van den Brink et al., 2001) and phonological processing (Junge et al., 2012; Connolly & Phillips, 1994), also developed together with the N400 component. Because we used the same experimental design as Dittinger et al. (2016), that aimed at comparing novel word learning in professional musicians and in non-musicians (all

skilled readers), we expected that results in our group of skilled readers (non-musicians) would replicate the results of the non-musician skilled readers of Dittinger et al. (2016). Thus, based on previous results (Dittinger et al, 2016) we expected an N200 component to rapidly develop in the learning phase, with more negative N200 component in the second than in the first learning block. We also expected more negative N200 component for mismatch than for match words with no difference in N200 amplitude for semantically related and unrelated words. Turning to the N400 component, we expected more negative N400 over frontal sites in the learning phase and more negative N400 for unexpected words than for expected words over parietal sites in the matching task (mismatch vs match words) and in the semantic task (related vs unrelated words). Of most interest in the present study, was to compare results of skilled readers with results of university students with dyslexia. If between-group differences in the phonological categorization tasks influence results in the subsequent tasks, we expected the N200 and N400 components to be slower to develop and/or smaller in amplitude in university students with dyslexia compared to skilled-reader participants. By contrast, if adults with dyslexia use semantic compensatory strategies (Cavalli et al., 2016a; Martin et al., 2013) to overcome their phonological deficits, we expected non-significant between-group differences in the matching and semantic tasks. Finally, to fully analyze potential between-group differences in the ERPs, we also measured task-related effects on the early sensory components, N100 and P200, as well as on the Late Positive Component (LPC) that has been taken to reflect the integration of the meaning of newly-learned words into semantic memory (Batterink & Neville, 2011) and/or controlled semantic access (Bakker et al., 2015).

2. Method

2.1. Participants

A total of 32 participants, with 16 students with dyslexia and 16 skilled-reader students (8 women and 8 men in each group) from Aix-Marseille University took part in the study. All were French native speakers with no bilingual participants, they had a normal or corrected to normal vision, and had a non-verbal IQ (Raven's Matrices: Raven et al., 1998) within the normal range (above the 75th percentile). None of them reported neither neurological nor psychiatric disorder. All participants with dyslexia were recruited by the "Mission Handicap" of Aix-Marseille university and had received a formal diagnosis of dyslexia during primary or secondary school. None of the participants were musicians and the number of years involved in playing a musical instrument was not significantly different between students with dyslexia and skilled readers.

As reported in Table 1, the two groups were matched on chronological age (mean: 21.2 years old), educational level (mean: 2 years of higher education), vocabulary knowledge (the EVIP scale, Dunn et al., 1993), and non-verbal IQ. They were also matched on field of study (humanities and social science, psychology, biology, neuroscience, and mathematics).

Reading efficiency was assessed with a French reading test standardized for adults (*l'Alouette*, Cavalli et al., 2018), taking both accuracy and speed into account. Efficiency of the lexical and non-lexical reading routes (Pritchard et al., 2012) were assessed using respectively a one-minute word reading aloud test and a two-minute pseudo-word reading aloud test. The first test was composed of 120 words varying in length (from 4 to 7 letters) and frequency (from the French database lexique.org). The time limit to read these words was one minute. The second test was composed of 116 pseudowords words varying in

number of syllables (one or two) and length (from 5 to 7 letters). The time limit to read these pseudo-words was two minutes.

Phonological skills involved in reading were assessed through EVALEC's initial phoneme deletion task (Sprenger-Charolles, Colé, Béchennec, & Kipffer-Piquard, 2005). The two groups differed significantly in reading and phonological skills (Table 1).

Written consent was obtained before starting the experiment. The study received a prior approval from the Ethics Committee of Aix-Marseille University. Participants received a monetary compensation at the end of the experiment.

Table 1. Cognitive profile of readers with and without dyslexia. Efficiency scores were obtained by dividing accuracy scores with the averaged speed for each participant. T-values were obtained from paired student t-tests comparing the two groups of participants.

	Students with dyslexia (n=16)		Skilled reade	Skilled readers (n=16)		t values	
	Mean	SD	Mean	SD	t(30)	р	
Chronological age	21.4	2.22	21	1.61	0.61	0.54	
Year of higher Education	1.94	0.93	2.06	0.93	0.38	0.71	
Nonverbal IQ (Raven Matrices, max=58)	46.31	5.59	48.88	5.51	1.31	0.20	
Musical training experience	2.37	3.28	3.12	4.54	0.53	0.59	
Vocabulary (EVIP, max=51)	39.5	4.70	40	4.97	0.29	0.77	
Reading efficiency score (Alouette)	347.77	94.28	502.36	103.21	4.42	0.0001	
Word Reading (efficiency)	81.22	23.49	110.58	20.35	3.78	0.001	
Pseudo-Word Reading (efficiency)	82.51	44.16	141.39	42.99	3.82	0.001	
Phonological Awareness							
Accuracy	25.63	3.48	27.94	2.17	2.25	0.03	
Response Time (msec)	2048.24	500.5	1547.94	368.63	3.22	0.003	

2.2. Materials

We used the nine Thai monosyllabic words (/ba1/, /pa1/, /pha1/, /ba:1/, /pa:1/, /pha:1/, /pa:0/, /pha:0/, /pha:0/) that were recorded by a Thai-French bilingual woman for the Dittinger et al. (2016) experiment. The vowels varied in duration, with short (261 msec on average) and long vowels (531 msec in average), and in fundamental frequency, with lowtone (F0 = 175 Hz on average) and high-tone (218 Hz on average). Moreover, consonants varied in Voice Onset Time (VOT; /b/ = -144 msec vs. /p/, VOT = 3 msec vs. /ph/, VOT=77msec). Each word was recorded five times to reproduce the typical variability encountered in natural languages.

For the visual stimuli, we used the same pictures as in Dittinger et al. (2016). For the learning phase, we presented nine black and white line drawings of familiar objects with monosyllabic French names (i.e. ours/bear, fleur/lower, clé/key, chaise/chair, cloche/bell, oeil/eye, fraise/strawberry, train/train, verre/glass), that were controlled for name agreement, image agreement, familiarity, image complexity, age of acquisition, and frequency, based on the French normative measures for the Snodgrass & Vanderwart pictures (Alario and Ferrand, 1999). These same nine pictures were then presented in the matching task. For the semantic task, 60 new pictures were selected from the internet that were paired on each trial with one of the nine pictures presented in the learning phase and in the matching task. These new pictures were pretested with students from Aix-Marseille University (n = 60; age range = 19-25 years) who were asked to rate the semantic relatedness between new and "old" pictures (i.e., from the learning phase and matching task) on a scale from 1 to 5, with 1 being not related at all and 5 being very well related. Only picture pairs that were on average rated higher than 4 in related conditions and lower than 2 in unrelated conditions were accepted for the experiments (i.e., 54 new pictures out of 60).

2.3. Procedure

The experimental session included four phonological categorization tasks, presented at the beginning of the session, the learning phase, the matching task and the semantic task (see Figure 1). These different tasks were performed successively with a few minutes in between for the participants to rest and to explain them the instructions for each new task. Participants were seated in a Faraday cage, at about one meter from a computer screen. Auditory stimuli were presented binaurally, though headphones. Responses were recorded using two response buttons placed in each hand of the participants. Visual and Auditory stimuli presentation were controlled by the Presentation Software (Version 18.1, Neurobehavioral Systems, Berkeley).

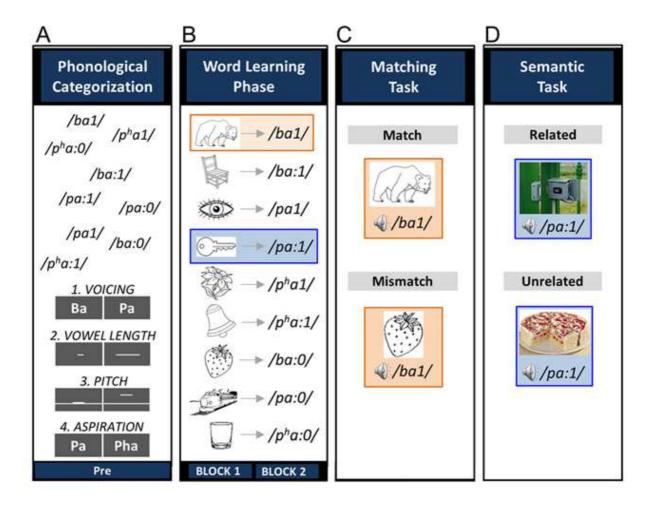


Figure 1. Experimental design. A. Phonological categorization task, participants had to categorize nine natural Thai monosyllabic words based on voicing, vowel duration, pitch or aspiration contrasts. B. Word learning phase: participants learned the meaning of the novel words through picture-word associations. C. Matching task: words were presented with a picture that matched or mismatched the previously learned association. D. Semantic task: words were presented with novel pictures that were semantically related or unrelated to the word.

2.3.1. Phonological categorization tasks

Participants performed four phonological categorization tasks that lasted for 2-3 minutes each and that were performed at the beginning of the session. All nine monosyllabic words were presented ten times in each task, in a pseudorandomized order. Participants had to categorize words according to the voicing contrast (i.e. /b. or /p/), to the aspiration contrast (i.e. /p/ or /ph/), to the duration of the vowel (i.e. short or long) and to the pitch of the vowel (i.e. low or high). Participants were told to respond as fast and accurately as possible. The phonological contrast and the side of response were illustrated on the screen. The side of response and order of the tasks were counterbalanced between participants.

2.3.2. Word learning phase

Participants had to learn the meaning of the nine words through picture-word associations. In each trial, a picture was presented on the screen, followed by the auditory word after 810 msec. Trials lasted 2000 msec. Each picture-word associations were presented 20 times, in two blocks and in pseudo-randomized order. Two lists were created so that participants learned different picture-word associations. No behavioral response was required, but participants knew that they would be evaluated in the following tasks.

2.3.3. Matching task

In each trial, participants had to decide whether the association formed by a picture followed 810 msec after by a word, did or did not match the picture-word associations previously learned in the word learning phase. They were asked to press the corresponding button as fast and accurately as possible. At the end of the trial, a row of XXX appeared on the screen for 1000 msec during which participants were asked to blink to minimize eye movement artefacts during the recording periods of interest. Trials lasted 3750 msec. Participants performed four familiarization trials to ensure that they understood the task. Each word was presented 20 times, half in the match and half in the mismatch condition. The total of 180 picture-word associations was pseudo-randomly presented within two blocks.

2.3.4. Semantic task

In each trial, participants had to decide whether the association formed by one of the new pictures followed 1560 msec after by a previously learned word, was semantically related or unrelated by pressing the corresponding button as fast and accurately as possible. At the end of the trial, a row of XXX appeared on the screen for 1000 msec during which participants were asked to blink to minimize eye movement artefacts during the recording periods of interest. Trials lasted 4500 msec. Participants performed four familiarization trials to ensure they understood the task. Each word was presented 12 times, half in semantically related and half in semantically unrelated condition. The total of 108 trials was pseudorandomly presented within two blocks.

2.4. EEG acquisition and preprocessing

Continuous EEG was recorded at a sampling rate of 512 Hz with a band-pass filter of 0-102 Hz by using a Biosemi amplifier system (BioSemi Active 2, Amsterdam, The Netherland) with 32 active Ag/Cl electrodes (Biosemi Pintype) located at standard positions according to the International 10/20 system (Jasper, 1958). Electrode impedance was kept under 5 k Ω . The EOG was recorded from flat-type active electrodes placed 1 cm away from the two external canthi and beneath the right eye. Two additional electrodes were placed on the right and left mastoids. EEG data were analyzed using Brain Vision Analyzer software (Version 1.05; Brain Products, Munchen, Germany). Data were re-referenced offline to the average of left and right mastoid and filtered with a bandpass filter from 0.1 to 30Hz (slope of 24 dB/oct). Components associated with eye movement were identified and removed using Independent Component Analysis (ICA) and inverse ICA (EEGLab, Delorme & Makeig, 2004). Baseline correction, DC-detrend and removal of artefacts above a gradient criterion of 10 μV/msec or a max-min criterion of 100 μV were applied automatically. In all tasks, ERPs were time-locked to word onset and segmented into 1200 msec epochs in the phonological categorization tasks, 1400 msec in the learning phase and 1700 msec in the matching and semantic tasks, including a 200 msec baseline. Individual averages were computed for each condition, and then averaged across all participants.

Statistical analyses were conducted using the Statistica Software (Version 12.0; StatSoft, inc. Tulsa, OK). In the phonological tasks, behavioral data (percentage of errors and response times) were analyzed using two-ways ANOVA with Group (students with dyslexia vs skilled readers) as a between-subject factor and Tasks (Voicing vs aspiration vs Duration vs Pitch) as a within-subject factor. In the matching and semantic tasks, data were analyzed using two-ways ANOVAs with Group (students with dyslexia vs skilled readers) as a between-

subjects factor and Condition (Match vs Mismatch) or Condition (related vs unrelated), as a within-subject factor.

In the matching and semantic tasks, ERPs were analyzed for correct responses only. In all experiments, ERPs analysis included 9 electrodes (F3, Fz, F4, C3, Cz, C4, P3, Pz and P4) and mean amplitudes were computed in different time windows according to the components of main interest: N100 (40-140 msec.), P200 (140-240 msec.), N200 (240-340 msec.), N400 (340-540 msec.) and LPC (540-740 msec.). For each experiment, electrophysiological data were analyzed using four-ways ANOVAs including Group (students with dyslexia vs skilled readers) as a between-subject factor and Block (1 vs 2) in the word learning phase, Condition (Match vs Mismatch) in the matching task or Condition (Related vs Unrelated) in the semantic task, together with Laterality (Left vs Midline vs Right) and Anterior/Posterior positions (Frontal vs Central vs Parietal) as within-subject factors on the mean amplitude of the ERP components of main interest. Finally, to compare the mean amplitude of the N400 component between experiments, five-ways ANOVA were conducted with Group (students with dyslexia vs skilled readers) as a between-subject factor and Task (Learning phase vs Matching vs Semantic), Condition (Block 1 vs Block 2 or Match vs Mismatch or Related vs Unrelated), Laterality (Left vs Midline vs Right) and Anterior/Posterior positions (Frontal vs Central vs Parietal) as within-subject factors.

3. Results

3.1. Phonological Categorization Tasks:

3.1.1. Behavioral data.

Students with dyslexia made overall more errors (23.33%, SE = 1.22) than skilled readers (18.24%, SE = 1.50; main effect of Group: F(1,30) = 6.91, p = .01; effect size: $\eta^2 = 0.19$; see Figure 2). In addition, all participants made significantly more errors in the Aspiration (37.08%, SE = 2.72) and Pitch Tasks (25.26%, SE = 2.94) than in the Voicing (10.28%, SE = 2.94) and duration Tasks (10.24%, SE = 1.48; Tukey test for each of the four comparisons: p < .001; main effect of Tasks: F(1,30) = 32.5, p < .001; effect size: $\eta^2 = 0.52$). The Group by Task interaction was not significant (F< 1). Response times were not analyzed in the phonological tasks because they were confounded by intrinsic differences in stimulus features (e.g., syllables are longer in the duration task than in the pitch task).

Phonological Categorisation Tasks

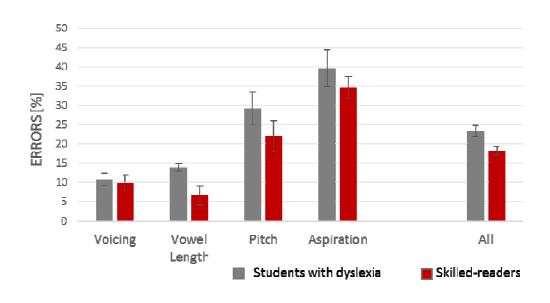


Figure 2. Percentage of errors for students with dyslexia (in grey) and for skilled readers (in red), in the four phonological categorization tasks (left) and averaged across tasks (right).

3.2. Word Learning Phase

3.2.1. Electrophysiological data.

For the N100 component, neither the main effects of Group (F< 1) and Block (F< 1) nor any interaction including these two factors were significant (see Figures 3A and 3B). For the P200 component, results showed no main effect of Group (F< 1) but the P200 was significantly more positive in block 1 (0.18 μ V, SE = 0.31) than in block 2 (-0.49 μ , SE = 0.36; main effect of Block: F(1,30) = 23.21, p < .001; effect size: η^2 = 0.42; see Figures 3A and 3B).

For the N200 component, the main effect of Group was not significant (F< 1) but the amplitude of the N200 increased from Block 1 (-0.93 μ V, SE = 0.33) to Block 2 (-1.77 μ V, SE = 0.36; main effect of Block: F(1,30) = 10.18, p = .003; effect size: η^2 = 0.25; see Figures 3A and 3B). Moreover, the N200 was more negative over frontal (-2.05 μ V, SE = 0.42) and central sites (-1.71 μ V, SE = 0.36) compared to parietal sites (-0,31 μ V, SE = 0.24; Tukey tests: frontal vs parietal and central vs parietal, p < .001; main effect of Anterior/Posterior positions: F(2,60) = 37.78, p < .001; effect size: η^2 = 0.56; see Figure 3C). The interactions including the Group or Block factors were not significant.

For the N400 component, the main effects of Group (F(1,30) = 2.06, p = .16) and Block (F< 1) were not significant, but the amplitude of the N400 component was more negative over frontal (-3.28 μ V, SE = 0.32) and central sites (-2.92 μ V, SE = 0.29) compared to parietal sites (-1.08 μ V, SE = 0.29; Tukey tests: frontal vs parietal and central vs parietal, p < .001; main effect of Anterior/Posterior positions: F(2,60) = 75.28, p < .001; effect size: η^2 = 0.71; see Figures 3A, 3B and 3C). There was no significant interaction including the Group or Blocks factors.

For the LPC, neither the main effects of Group (F(1,30) = 2.64, p = .11) and Block (F< 1) nor any significant interaction including these two factors were significant.

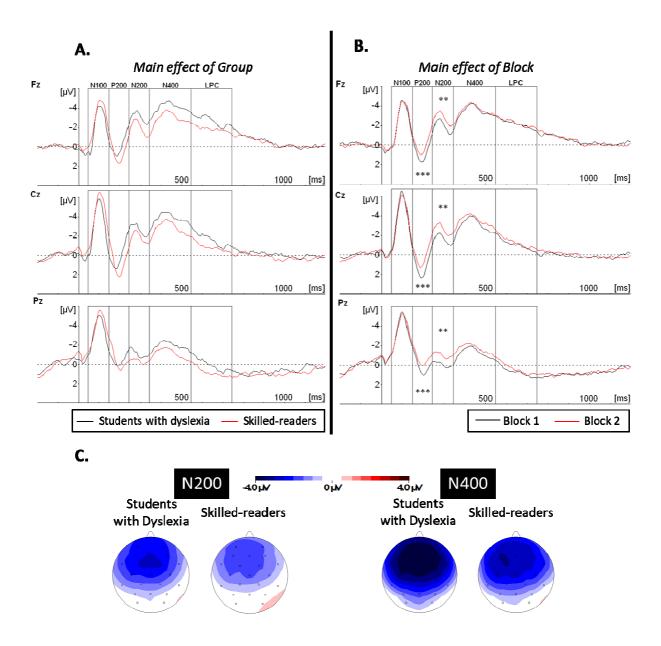


Figure 3. Word Learning Phase. A. Grand averages across the two blocks are overlapped for students with dyslexia (black line) and skilled readers (red line). B. Grand averages across participants (students with dyslexia and skilled readers) are overlapped for block 1 (black line) and block 2 (red line). ERPs are illustrated for the midline at frontal (Fz), central (Cz) and parietal (Pz) sites. C. Topographic voltage distribution maps in the N200 (left) and N400 (right) latency bands (230-340 ms and 340-550 ms, respectively) are represented for students with dyslexia and for skilled readers. Voltage values are scaled from -4.0 to +4.0 μV.

3.3. Matching Task

3.3.1. Behavioral data.

Students with dyslexia made more errors and were slower than skilled readers (Errors: students with dyslexia = 29.13% (SE = 2.09) and skilled readers = 22.05% (SE = 2.58); main effect of Group: F(1,30) = 4.55, p = .04; effect size: $\eta^2 = 0.13$, and response time: student with dyslexia = 1149 msec (SE = 47) and skilled readers = 1009 msec (SE = 43); main effect of Group: F(1,30) = 4.75, p = .04; effect size: $\eta^2 = 0.14$), with no significant differences between Match and Mismatch words (main effect of Condition, errors: F(1,30) = 1.84, p = .18 and response time: F<1) and no Group by Condition interaction (errors and response time: F<1; see Table 2).

Table 2. Percentage of errors and response time in the matching and the semantic tasks for

_	Matchi	ng Task	Seman	Semantic Task		
	Match	Mismatch	Related	Unrelated		
Students with dyslexia						
Errors (%)	26.53 (10.83)	31.74 (11.5)	41.48 (12.9)	30.21 (13.38)		
Response Time (msec)	1141 (198)	1157 (192)	1264 (237)	1354 (207)		
Skilled readers						
Errors (%)	21.11 (14.08)	22.99 (11.04)	36.34 (14.34)	23.61 (10.42)		
Response Time (msec)	1003 (191)	1016 (161)	1167 (217)	1259 (227)		

readers with and without dyslexia. Standard deviations are reported in parentheses.

3.3.2. Electrophysiological data

For the N100 component, neither the main effects of Group (F< 1) and Condition (F< 1) nor any interactions including these two factors were significant (see Figures 4A and 4B). For the P200 component, the main effect of Group was not significant (F< 1) but the P200 was more positive for Match words (-0.37 μ V, SE =0.42) compared to mismatch words (-0.81 μ V, SE = 0.41; main effect of Condition: F(1,30) = 7.93, p = .008; effect size: η^2 = 0.20 ; see Figures 4A and 4B). There was no significant interaction including the Group or Condition factor.

For the N200 component, the main effect of Group was not significant (F< 1) but, over scalp sites, the N200 was more negative to Mismatch words (-0.47 μ V, SE = 0.48) compared to Match words (0.15 μ V, SE = 0.48; main effect of Condition: F(1,30) = 9.87, p = .004; effect size: η^2 = 0.24; see Figures 4A and 4B). There was no significant interaction including the Group or Condition factors.

For the N400 component, the main effects of Group (F(1,30) = 1.53, p = .23) and Condition (F(1-30) = 1.37, p = .25) were not significant. However, the Condition by Anterior/Posterior interaction was significant (F(2,60) = 3.59, p = .03; effect size : η^2 = 0.11), showing that over parietal sites only, the N400 component was more negative for Mismatch words (0.04 μ V, SE = 0.41) than for Match words (0.58 μ V, SE =0.36; Tukey test over Frontal: p =.95; Central: = .39 and Parietal: p < .001; see Figures 4A and 4B). The N400 effect (Mismatch – Match) is illustrated on Figure 4C. Moreover, the Group by Laterality (F(2,60) = 3.19, p = .05; effect size: η^2 = 0.08) interaction was significant. For skilled readers, the N400 component was more negative over Left (-0.55 μ V, SE = 0.39) compared to Midline (0.08 μ V, SE = 0.40; Tukey test: p = .001) and Right sites (-0.06 μ V, SE = 0.35; Tukey test: p = .02) with no significant hemispheric differences for students with dyslexia (Left: -1.02 μ V, SE = 0.51;

Midline: 0.87 μ V, SE = 0.59 and Right sites: -0.98 μ V, SE = 0.46, Tukey tests always > .90, see Figure 4D).

For the LPC, the main effect of Group was significant with less positive LPC for students with dyslexia (-0.23 μ V, SE = 0.40) than for skilled readers (0.83 μ V, SE = 0.26; F(1,30) = 4.81, p = .04; effect size: η^2 = 0.14; see Figure 4A). The main effect of Condition was not significant (F< 1), but the Condition by Anterior-Posterior interaction was significant (F(2,60) = 3.73, p = .03; effect size: η^2 = 0.11) with more positive LPC to Mismatch (2.15 μ V, SE = 0.35) than to Match words (1.75 μ V, SE= 0.34) over Parietal sites (Tukey tests: Frontal: p = 1, Central: p = .99 and Parietal: p = .04; see Figure 4B). The LPC effect (Mismatch – Match) is illustrated on Figure 4C.

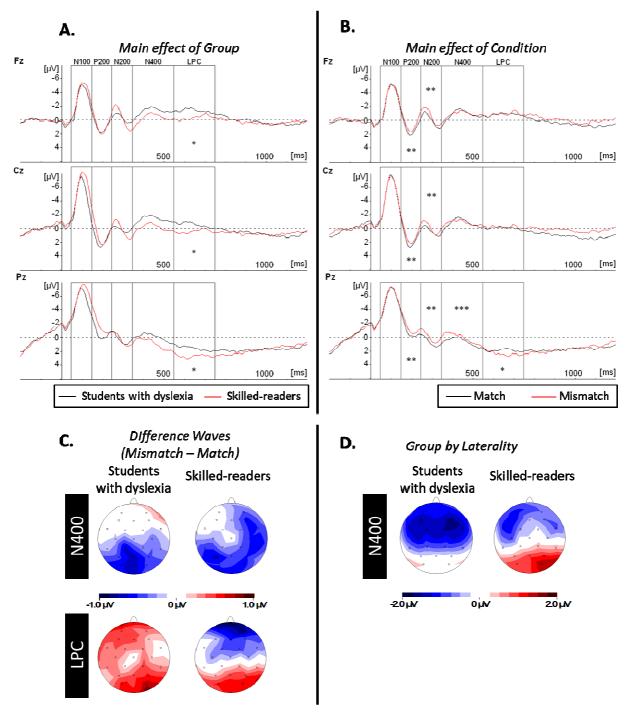


Figure 4. Matching Task. A. Grand averages across conditions (Match and Mismatch words) are overlapped for students with dyslexia (black line) and skilled readers (red line). B. Grand averages across participants (students with dyslexia and skilled readers) are overlapped for match (black line) and mismatch (red line) words. ERPs are illustrated for the midline at frontal (Fz), central (Cz) and parietal (Pz) sites. C. Topographic voltage distributions maps (from the differences waves: Mismatch – Match) of the N400 component and LPC are represented for students with dyslexia and skilled readers. Voltage values are scaled from - 1.0 to +1.0 μV. D. Topographic voltage distribution maps of the N400 component are represented for students with dyslexia and skilled readers. Voltage values are scaled from - 2.0 to +2.0 μV.

3.4. Semantic Task

3.4.1. Behavioral data.

Results showed no significant between-group differences either on errors or on response time (main effect of Group, errors: F(1,30) = 3.35, p = .08 and response time: F(1,30) = 1.61, p = .21) but participants made more errors and were faster for semantically related (errors: 38.77% (SE = 1.68) and response time: 1215 msec. (SE = 28)) than unrelated words (main effect of Condition, errors: 26.91% (SE = 1.53), F(1,30) = 13.39, p < .001, effect size: $p^2 = 0.31$, and response time: $p^2 = 0.31$, and response time: $p^2 = 0.38$. The Group by Condition interaction was not significant either on errors or on response time (F< 1 in both cases; see Table 2).

3.4.2. Electrophysiological data.

For the N100 component, the main effects of Group (F< 1) and Condition (F(1,30) = 1.18, p = .28) were not significant (see Figures 5A and 5B). For the P200 component, neither the main effects of Group (F(1,30) = 1.27, p = .27) and Condition (F(1,30) = 3.65, p = .06), nor the interactions including these two factors were significant (see Figures 5A and 5B).

For the N200 component, the main effects of Group (F< 1) and Condition (F< 1) were not significant (see Figures 5A and 5B). The Condition by Anterior/Posterior interaction was significant (F(2,60) = 3.91, p = .02) but Tukey tests did not reveal any significant differences (see Figure 5B). There was no other significant interaction including Group or Condition.

For the N400 component, neither the main effects of Group (F(1,30) = 2.44, p = .13) and Condition (F<1), nor the Group by Condition interaction (F(1,30) = 1.04, p = .32) were

significant. However, the Condition by Anterior/Posterior interaction was significant (F(2,60) = 13.12, p < .001; effect size: η^2 = 0.30), showing that over parietal sites (Tukey test: p = .04), the N400 was more negative for Unrelated words (-0.65 μ V, SE = 0.34) than for Related words (1.20 μ V, SE = 0,32). By contrast, over frontal sites (Tukey tests, Frontal: p = .001; Central: p = .18), the N400 was more negative for Related words (-2.92 μ V, SE = 0.45) than for Unrelated words (-2.17 μ V, SE = 0.37; see Figures 5A and 5B). The N400 effect (Unrelated – Related) is illustrated on Figure 5C.

For the LPC, the main effect of group was significant with less positive LPC for students with dyslexia (-0.87 μ V, SE = 0.34) than for skilled readers (0.17 μ V, SE = 0.31; F(1,30) = 4.27, p = .05, effect size: η^2 = 0.12). The main effect of Condition was not significant (F< 1; see Figures 5A and 5B). However, the sustained negativity that developed over Frontal sites in the same latency band was more negative to related words (-2.81 μ V, SE = 0.41) than to unrelated words (-2.10 μ V, SE = 0.31; Tukey tests, Frontal: p = .01; Central: p = .70; and Parietal: p = .99; Condition by Anterior/Posterior interaction: F(2,60) = 3.47, p = .04; effect size: η^2 = 0.10; see Figure 5B). The LPC effect (Unrelated – Related) is illustrated on Figure 5C.

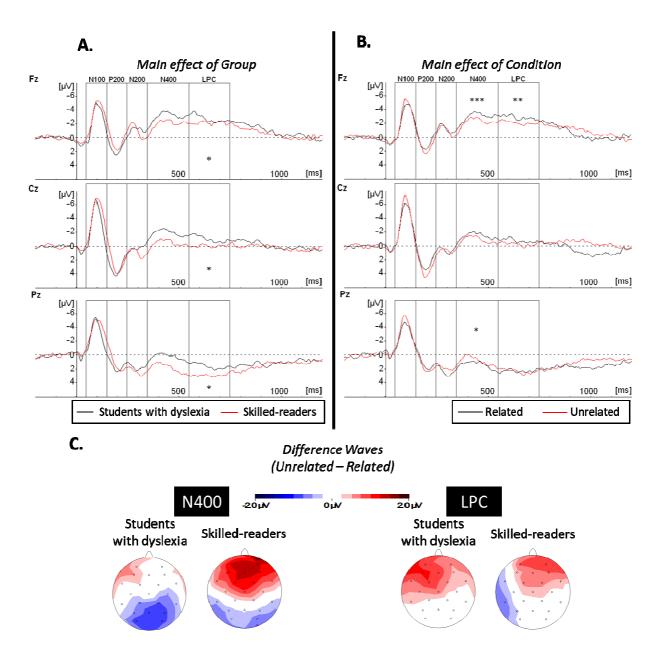


Figure 5. Semantic Task. A. Grand averages across conditions (semantically related and unrelated words) are overlapped for students with dyslexia (black line) and skilled readers (red line). B, Grand averages across participants (students with dyslexia and skilled readers) are overlapped for match (black line) and mismatch (red line) words. ERPs are illustrated for the midline at frontal (Fz), central (Cz) and parietal (Pz) sites. C. Topographic voltage distributions maps (from the differences waves: Unrelated – Related) of the N400 component and LPC are represented for students with dyslexia and skilled readers. Voltage values are scaled from -2.0 to +2.0 μV.

3.5. Between-tasks comparison

3.5.1. Electrophysiological data.

Results showed no main effect of Group (F(1,30) = 2.56, p < .12) but a significant main effect of Task F(2,60) = 32.03, p < .001; effect size: η^2 = 0.51) with more negative sustained negativity in the word learning phase (-2.43 μ V, SE = 0.26) than in the semantic (-0.99 μ V, SE = .031) and matching tasks (-0.57 μ V, SE = 0.32). For students with dyslexia, the sustained negativity at frontal sites was largest in the word learning phase (-3.75 μ V, SE = 0.36), intermediate in the semantic task (-2.79, SE = 0.49; Tukey test: p < .001) and smallest in the matching task (-1.45, SE = 0.57; Tukey test: p < .001). For skilled readers, it was more negative in the learning phase (-2.81 μ V, SE = 0.49) and in the semantic task (-2.30 μ V, SE = 0.52; Tukey test: p = .44) than in the matching task (-0.71 μ V, SE = 0.42; Tukey test for each comparisons: p < .001; Group x Task x Anterior-Posterior: F(4,120) = 3.07, p < .02; effect size: η^2 = 0.05 see Figure 6).

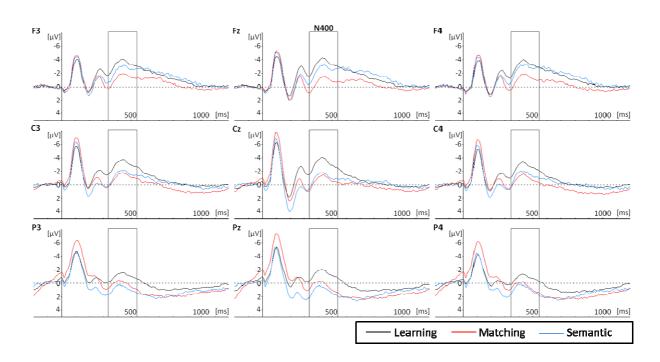


Figure 6. Grand averages across participants (students with dyslexia and skilled readers) and conditions are overlapped for the word learning phase (black line), the matching task (red line) and the semantic task (blue). ERPs are illustrated for nine recording sites of interest (F3, Fz, F4, C3, Cz, C4, P3, Pz, P4).

4. Discussion

The main aim of this experiment was to determine the consequences of phonological deficits, typically encountered in children and in adults with dyslexia (Elbro et al., 1994; Martin et al., 2010; Ramus, 2003; Saksida et al., 2016), on novel word learning. We aimed at disentangling two main hypotheses. Following the "phonetic-phonological-lexical continuity" or "cascading" hypotheses (Cooper & Wang, 2012, 2013; Dittinger et al., 2016, 2017; Wong & Perrachione, 2007), deficits in phonological processing should negatively impact the level of performance in the matching and semantic tasks. By contrast, the semantic compensation hypothesis (Arnbak & Elbro, 2000; Cavalli et al., 2016a; 2016b; 2017; Elbro & Arnbak, 1996; Haft et al., 2016; Martin et al., 2013) predicts that students with dyslexia may have developed knowledge and skills to cope with their phonological deficits so that their level of performance in the matching and semantic tasks would be similar to skilled readers. Results are discussed below in light of these two hypotheses.

4.1. Evidence for persisting phonological deficits in university students with dyslexia

In line with previous results (for example, Cavalli & al., 2018; Elbro et al., 1994; Ramus et al., 2003; Martin et al., 2010, see also the meta-analysis by Swanson & Hsieh 2009), students with dyslexia showed persistent phonological deficits, as evidenced by higher error rates than skilled readers in the four phonological tasks. While between-group differences seemed larger in the duration, pitch and aspiration tasks than in the voicing task, the Group by Task interaction was not significant (see Figure 2). Thus, these results clearly showed that several components of phonological processing were still impaired in the group of university students with dyslexia tested here. Moreover, results of a power analysis

showed that 34 participants are needed to detect an effect with 80% power. Since 32 participants were tested in our experiment, we are confident that the effects that we report are reliable. Interestingly, for all participants, the aspiration and pitch tasks were more difficult than the voicing and duration tasks, as reflected by higher error rates. This finding is not surprising since non-native phonological contrasts, such as aspiration and pitch, that are not relevant to discriminate phonological word forms in the French phonemic system, are typically more difficult to perceive than native contrasts, such as voicing (Tyler et al., 2014). Nevertheless, the ability to discriminate non-native phonological contrasts vary according to individual differences and training (Sadakata & McQueen, 2013). For instance, using the same syllables as here, Dittinger et al. (2018) showed that professional musicians were more sensitive than non-musicians to aspiration contrasts with no difference for voicing contrasts.

4.2. Word learning phase: similar processes in students with dyslexia and skilled readers

Results in the Learning phase for skilled readers replicated those found by Dittinger et al. (2016), with a fast development of the N200 component that increased from block 1 to block 2, that is after only ten repetitions of each association. These results extend to the N200 component, previous findings with the N400 component, showing fast brain plasticity when participants are learning the meaning of novel words through a limited number of repetitions (Borovsky et al., 2010; 2012; Batterink et Neville, 2011). The N200 component has been described in different types of categorization tasks and, in phonological categorization tasks (Connolly et Phillips, 1994; Dittinger et al., 2018; Van Den Brink et al., 2001). In this context, increased N200 amplitude from block 1 to block 2 of the word learning phase may reflect enhanced categorization of the novel words based on their phonological components.

Importantly for our present goal, the increase in N200 amplitude from block 1 to Block 2 was not significantly different for students with dyslexia and for skilled readers (no Group by Block interaction). This finding is somewhat surprising based on the results reported both in the phonological pre-tests and in the four phonological tasks described above, evidencing clear phonological deficits in students with dyslexia. It may be that the different processes involved in novel word learning override between-group differences in phonological processing or that word repetition did facilitate word learning equally well in both groups of participants. Previous results already showed semantic knowledge to be actively used to stabilize phonological forms when participants are learning new words. For instance, Angwin, Phua and Copland (2014) showed that the N400 component was more negative when the meaning of novel words was learned from their semantic attributes than from proper names giving no semantic information. Similarly, Savill, Ellis and Jefferies (2017) demonstrated the importance of semantic knowledge to help correctly recall phonological information. Thus, to learn the meaning of novel words, students with dyslexia may use the semantic information derived from the picture-word associations as well as skilled readers. An argument in favor of this interpretation is that an N400 component also developed in the learning phase, that was not significantly different between the two groups of participants and that was larger over fronto-central than over parietal sites. This frontal scalp distribution has been taken as a signature of the learning processes, when participants mobilize frontal resources to extract word meaning from sentence contexts (Borovsky et al., 2010; Mestres-Missé et al., 2007), from statistical learning (François et al., 2017) or from picture-word associations (Dittinger et al., 2016; 2017). It possibly reflects the formation of new associations in working or short-term memory (Hagoort, 2014) and the building-up of word representations in episodic memory (Rodriguez-Fornells et al., 2009; Wagner et al., 1998). It may also be that there is spatial and temporal overlap between the N200 and the N400, two components that are often difficult to dissociate. However, as noted by Nieuwland (2019), evidence for dissociating the N200 and N400 components is stronger when the two components are clearly visible in the waveforms which is the case in our experiments (see Figures 3, 4 and 5). In sum, there was no evidence in the word learning phase that the phonological deficits evidenced in the phonological tasks impede learning the meaning of novel words through picture-word associations in students with dyslexia.

4.3. Mixed evidence for the cascading and compensation hypotheses in the matching and semantic tasks: behavioral data

Interestingly, the pattern of results was clearly different in the matching and semantic tasks, with no between-group differences in the semantic task (either on error rates or on response times), but with lower level of performance (both on error rates and on response times, no speed-accuracy trade-off) for students with dyslexia than for skilled readers in the matching task. Therefore, these behavioral results provided mixed evidence for the compensation and cascading hypotheses. In the matching task, the overall lower level of performance of students with dyslexia compared to skilled readers is in favor of the "phonetic-phonological-lexical continuity" or "cascading" hypothesis (Cooper & Wang, 2012, 2013; Dittinger et al., 2016, 2017; Wong & Perrachione, 2007), following which the persistent phonological deficits in students with dyslexia impeded them to build clear representations of the novel words and to decide whether or not they matched previously learned associations. By contrast, new pictures, not seen before in the experiment, were presented in the semantic task and participants had to decide whether they were

semantically related or unrelated to the newly learned words. This task more likely reflects semantic priming from new to old related pictures in semantic memory. Thus, in line with the semantic compensation hypothesis (Cavalli et al., 2017a; Schiff et al., 2016; 2019; Van der Kleij et al., 2019), these results suggest that students with dyslexia used semantic knowledge to compensate for their phonological deficits and reach a level of performance similar to skilled readers. However, results of power analyses showed that a total of 48 (for error rate) and 62 (for RTs) participants in the semantic task and of 44 participants (both error rate and RTs) in the matching task would be needed to detect effects with 80% power. Since we tested 32 participants in our experiment, the statistical power is low and more evidence is needed to make strong conclusions.

4.4. Students with dyslexia and control readers use similar knowledge in the semantic task

Evidence that both students with dyslexia and skilled readers used similar knowledge in the semantic task is that both groups showed reversed semantic priming effects on error rates. While semantically related words are typically associated with fewer errors and faster response time than unrelated words (Meyer & Schvaneveldt, 1971), the present results showed more errors to semantically related than to semantically unrelated words. This result was already reported by Dittinger et al. (2016) and was interpreted as a response bias toward rejection. When the task is difficult (the overall error rate across participants is higher in the semantic task (33%) than in the matching task (25%)), response uncertainty is high, and participants are more likely to consider words as semantically unrelated than semantically related to the new pictures. By contrast, response times differences conformed to the classic semantic priming effect, with faster response times to semantically related than unrelated pictures. Since response times were analyzed for correct responses only,

these results confirmed that words that were correctly categorized as semantically related benefitted from semantic priming. In other words, these results suggest that new pictures (never seen in the experiment) activated the newly formed representations in semantic memory of related pictures seen in the learning phase and in the matching task, thereby facilitating the processing of the associations with the novel words.

Another interpretation is that students with dyslexia benefitted more from the mere repetition of the picture-word associations in the word learning phase and in the matching task, thereby allowing them to reach the same level of performance as skilled readers in the semantic task. This would suggest that dyslexic participants did not use different knowledge than skilled readers to learn the meaning of novel words but rather, that they were slower in learning the associations, thereby needing more repetitions to reach a level of performance similar to skilled readers. This interpretation is in line with previous results from Smith-Spark and Fisk (2007) who reported that integrating novel task demands was more problematic for adult students with dyslexia than for skilled readers.

4.5. Match and mismatching words are associated with differences in the ERPs but not in behavior

In contrast to the semantic task, results in the matching task showed no significant differences, either on error rates or on response time, between words that matched or mismatched with the pictures. It is therefore unclear if participants, whether students with dyslexia or skilled readers, could discriminate the two types of words and more generally, whether they had learned the novel picture-word associations. Interestingly, however, ERPs revealed contrasting information. As expected, based on previous results in matching tasks (Dittinger et al., 2016), both the N200 and the N400 components were significantly more

negative to mismatch than to match words, thereby showing that participants were able to retrieve some information related to the picture-word associations from episodic memory (Rodriguez-Fornells et al., 2009). While for the N200, this difference was widely distributed across scalp sites, for the N400 component it was localized over parietal sites (see Figure 4). This parietal scalp distribution, that corresponds to the typical distribution of the N400 for known words (Bentin et al., 1985; Kutas et al., 1988) is taken as evidence that the meaning of novel words has already been integrated into semantic memory (Dittinger et al., 2016; Borovsky et al., 2012; Batterink & Neville, 2011; Mestres-Missé et al., 2007). Finally, and in line with previous results, the LPC was more positive to mismatch than to match words, possibly because mismatching words were less expected than matching words (Besson et al., 1992), because they required more demanding retrieval processes (Batterink and Neville, 2011) or because they have not been fully lexicalized (Bakker et al., 2015). In sum, as shown by previous results in auditory learning, the discrepancy between results at the behavioral and electrophysiological levels in the matching task reveals that changes in the ERPs can occur rapidly during training, before changes can be seen in behavior (Tremblay et al., 1998). 4.6. Students with dyslexia mobilize more neural resources to reach the same level of

performance than skilled readers in the semantic task

May be most importantly regarding the main aim of this study, results revealed no significant between-groups differences, either in the matching task or in the semantic task, on the N200 and N400 components. These findings are in line with the semantic compensation hypothesis in dyslexia and more generally with the conscious compensation hypothesis proposed by Nicolson & Fawcett (1990) to overcome automatization deficits. Interestingly, however the sustained negativity over frontal sites was more negative for students with dyslexia than for skilled readers. By contrast, the LPC over parietal sites was more positive for skilled readers than for students with dyslexia. This contrastive pattern of results is in line with the interpretation following which N400 and sustained negativities over frontal sites reflect the on-going demanding processing of forming new associations (Borovsky et al., 2010, Mestres-Misse et al., 2007; Dittinger et al., 2016, 2017). Results of the between-tasks comparison add support to this interpretation in showing that frontal negativities were largest in the word learning phase and in the semantic task that were more demanding (high error rates in the semantic task) than the matching task (see Figure 6). Thus, the more negative sustained negativities over frontal sites in students with dyslexia than in skilled readers possibly reflect the fact that the semantic task was more resourcedemanding for students with dyslexia. This interpretation is in line with previous ones in terms of compensation mechanisms (Nicolson & Fawcett, 1990; Smith-Spark and Fisk, 2007) and with results from Robichon et al. (2002) showing that adults with dyslexia mobilize more resources than skilled readers to integrate the meaning of congruous words into sentence contexts. By contrast, more positive LPC over parietal sites for skilled readers than for students with dyslexia possibly reflects faster integration into semantic memory of newly learned words (Batterink & Neville, 2011) and/or more controlled semantic access to newly formed word representations (Bakker et al., 2015. In sum, students with dyslexia may mobilize more frontal resources to perform the tasks at hand and, in line with the semantic compensation hypothesis and more generally with the conscious compensation hypothesis (Nicolson & Fawcett, 1990), this would allow them to perform as well as skilled readers in the semantic task.

Between-group differences in the scalp distribution of the N400 component in the matching task also suggest that students with dyslexia mobilize more neural resources than skilled readers. In skilled readers, and in contrast to the typical parietal right-hemisphere predominance of the N400 component in the visual modality (Kutas et al., 1988), the distribution of the auditory N400 was slightly larger over the left compared to midline and right hemisphere locations (Holcomb and Neville, 1990). No such inter-hemispheric differences were found for students with dyslexia who showed an equipotential distribution of the N400 component across scalp sites. Again, the finding that students with dyslexia equally recruited the two hemispheres possibly reflects that more neural resources are mobilized to perform the task at hand (see Silva et al., 2016, for a similar interpretation).

4.7. Limitations

The main hypothesis of no between-group differences in the matching and semantic task could be problematic in that it implies accepting the null hypothesis. However, we also predicted between-groups differences in the phonological tasks. Results were in line with this hypothesis. Moreover, even if at the behavioral level, results showed no significant between-group differences in the semantic task (possibly because of lack of statistical power), such differences were significant in the matching task. Finally, analyses of the ERPs revealed between-group differences for the sustained frontal negativities and for the LPC.

In the discussion above, we focused on the components of main interest, N200, N400, sustained negativities and LPC, that have been examined in previous word learning experiments (Bakker et al., 2015; Borovsky et al., 2010, Mestres-Misse et al., 2007; Dittinger et al., 2016, 2017; Batterink & Neville, 2011). However, significant differences were also found on the amplitude of the P200 component that was less positive in block 1 than in

block 2 in the word learning phase and that was more positive to match than to mismatch words in the matching task. These modulations of P200 amplitude possibly influenced the development of later components, in particular the N200 component. This may consequently impact on the interpretations proposed above. However, these P200 results first need to be replicated to better understand how they possibly influenced later components.

5. Conclusions

Although results in the matching task suggest a cascading influence of phonological deficits on the formation of picture-word associations in episodic memory in students with dyslexia, taken together behavioral and electrophysiological results are more in favor of the semantic compensation hypothesis. As expected, students with dyslexia made more errors than skilled readers in the phonological tasks. By contrast, the between-group differences, either on error rates or on response time, were not significant in the semantic task. Similar results were found at the electrophysiological level with analyses of the ERPs data showing no significant between-group differences in the matching and semantic tasks, except for some differences in the sustained negativity, LPC and scalp distribution of the N400 component that may reflect that students with dyslexia needed more neural resources to perform the task at hand. Importantly, results in skilled readers largely replicated those found previously using the same design with an independent group of participants (Dittinger et al., 2016). An interesting perspective for future studies would be to re-test participants after a short (e.g., one day) and a long (e.g., one month) delay to determine whether consolidation processes (Bakker et al., 2015) would also be similar for university students with dyslexia and for skilled readers.

The concept of compensation (Nicolson & Fawcett, 1990) has received little empirical attention and there is currently no agreed technical definition of compensation regarding its behavioral, cognitive and neural characteristics. Recently, Livingstone and Happé (2017) proposed that: "compensation contributes to a mismatch between behavior and the relevant underpinning cognition, whereby a "compensated" individual's behavioral presentation is better than would otherwise be expected based on their underlying cognitive profile" (page 731). In line with this working definition, we showed that in order to learn novel word meaning, students with dyslexia performed the semantic task better than predicted based on their impaired phonological skills (as revealed by results at the phonological pre-tests and at the phonological categorization tasks). In fact, no significant between-groups differences, either in behavior or in electrophysiological data, were found in the semantic task, except that students with dyslexia seemed to activate more frontal resources when performing this task. This set of data suggest that high-achieving individuals with dyslexia (university students) may normally increase their vocabulary skills and may limit the negative effects of the phonological deficits they suffer from, by activating semantic knowledge already stored in memory (that is, connections between semantically related words). This could explain why previous results showed that their vocabulary skills are not impacted by their phonological deficits (Cavalli et al., 2016). One may hypothesize that one of the main characteristics of the cognitive compensation in these individuals depends on the use of top-down processes (not only activating semantic knowledge but also information provided by the context of the tasks). This proposal is in line with the semantic binding hypothesis by Patterson et al. (1994) and recently tested by Savill et al. (2017) according to which when learning new words, semantic knowledge would increase the stability of phonological trace very early in the process by virtue of bidirectional connections between the semantic and phonological systems. More data are needed to test this hypothesis and if it is to be confirmed, new forms of remediation in dyslexia could then be considered.

References

- Ahissar, M., Lubin, Y., Putter-Katz, H., & Banai, K. (2006). Dyslexia and the failure to form a perceptual anchor. *Nature neuroscience*, *9*(12), 1558.
- American Psychiatric Association. (2013). *Diagnostic and statistical manual of mental disorders (DSM-5®)*. American Psychiatric Pub.
- Angwin, A. J., Phua, B., & Copland, D. A. (2014). Using semantics to enhance new word learning: An ERP investigation. *Neuropsychologia*, *59*, 169-178.
- Arnbak, E., & Elbro, C. (2000). The effects of morphological awareness training on the reading and spelling skills of young dyslexics. *Scandinavian Journal of Educational Research*, 44(3), 229-251.
- Bakker, I., Takashima, A., van Hell, J. G., Janzen, G., & McQueen, J. M. (2015). Tracking lexical consolidation with ERPs: Lexical and semantic-priming effects on N400 and LPC responses to newly-learned words. *Neuropsychologia*, *79*, 33-41.
- Batterink, L., & Neville, H. (2011). Implicit and explicit mechanisms of word learning in a narrative context: an event-related potential study. *Journal of cognitive neuroscience*, 23(11), 3181-3196.
- Bentin, S., McCarthy, G., & Wood, C. C. (1985). Event-related potentials, lexical decision and semantic priming. *Electroencephalography and clinical Neurophysiology*, *60*(4), 343-355.
- Besson, M., Kutas, M., & Petten, C. V. (1992). An event-related potential (ERP) analysis of semantic congruity and repetition effects in sentences. *Journal of Cognitive Neuroscience*, *4*(2), 132-149.
- Betjemann, R. S., & Keenan, J. M. (2008). Phonological and semantic priming in children with reading disability. *Child Development*, *79*(4), 1086-1102.
- Boets, B., de Beeck, H. P. O., Vandermosten, M., Scott, S. K., Gillebert, C. R., Mantini, D., ... & Ghesquière, P. (2013). Intact but less accessible phonetic representations in adults with dyslexia. *Science*, *342*(6163), 1251-1254.

- Boets, B., Ghesquière, P., Van Wieringen, A., & Wouters, J. (2007). Speech perception in preschoolers at family risk for dyslexia: Relations with low-level auditory processing and phonological ability. *Brain and language*, *101*(1), 19-30.
- Borovsky, A., Elman, J. L., & Kutas, M. (2012). Once is enough: N400 indexes semantic integration of novel word meanings from a single exposure in context. *Language Learning and Development*, 8(3), 278-302.
- Borovsky, A., Kutas, M., & Elman, J. (2010). Learning to use words: Event-related potentials index single-shot contextual word learning. *Cognition*, *116*(2), 289-296.
- Carey, S. (1978). The child as word learner. In Halle, M., Bresnan, J., Miller, G.A. (Eds.), Linguistic theory and psychological reality (p. 264-293). Cambridge, MA: MIT Press
- Cavalli, E., Colé, P., Badier, J. M., Zielinski, C., Chanoine, V., & Ziegler, J. C. (2016a).

 Spatiotemporal dynamics of morphological processing in visual word recognition. *Journal of cognitive neuroscience*, 28(8), 1228-1242.
- Cavalli, E., Casalis, S., El Ahmadi, A., Zira, M., Poracchia-George, F., & Cole, P. (2016b).

 Vocabulary skills are well developed in university students with dyslexia: Evidence from multiple case studies. *Research in developmental disabilities*, *51*, 89-102.
- Cavalli, E., Cole, P., Leloup, G., Poracchia-George, F., Sprenger-Charolles, L., & El Ahmadi, A. (2018). Screening for dyslexia in French-speaking university students: An evaluation of the detection accuracy of the Alouette test (vol 51, pg 268, 2018). *Journal of learning disabilities*, *51*(3), NP1-NP1.
- Cavalli, E., Duncan, L. G., Elbro, C., El Ahmadi, A., & Colé, P. (2017a). Phonemic—Morphemic dissociation in university students with dyslexia: an index of reading compensation?.

 Annals of dyslexia, 67(1), 63-84.
- Cavalli, E., Colé, P., Pattamadilok, C., Badier, J. M., Zielinski, C., Chanoine, V., & Ziegler, J. C. (2017b). Spatiotemporal reorganization of the reading network in adult dyslexia. *cortex*, *92*, 204-221.
- Connolly, J. F., & Phillips, N. A. (1994). Event-related potential components reflect phonological and semantic processing of the terminal word of spoken sentences.

 Journal of cognitive neuroscience, 6(3), 256-266.

- Cooper, A., & Wang, Y. (2012). The influence of linguistic and musical experience on Cantonese word learning. *The Journal of the Acoustical Society of America*, *131*(6), 4756-4769.
- Cooper, A., & Wang, Y. (2013). Effects of tone training on Cantonese tone-word learning. *The Journal of the Acoustical Society of America*, *134*(2), EL133-EL139.
- Deacon, S. H., Cook, K., & Parrila, R. (2012). Identifying high-functioning dyslexics: is self-report of early reading problems enough?. *Annals of Dyslexia*, *62*(2), 120-134.
- Delorme, A., & Makeig, S. (2004). EEGLAB: an open source toolbox for analysis of single-trial EEG dynamics including independent component analysis. *Journal of neuroscience methods*, 134(1), 9-21.
- Dittinger, E., Barbaroux, M., D'Imperio, M., Jäncke, L., Elmer, S., & Besson, M. (2016).

 Professional music training and novel word learning: from faster semantic encoding to longer-lasting word representations. *Journal of cognitive neuroscience*, *28*(10), 1584-1602.
- Dittinger, E., Chobert, J., Ziegler, J. C., & Besson, M. (2017). Fast brain plasticity during word learning in musically-trained children. *Frontiers in human neuroscience*, *11*, 233.
- Dittinger, E., D'Imperio, M., & Besson, M. (2018). Enhanced neural and behavioural processing of a nonnative phonemic contrast in professional musicians. *European Journal of Neuroscience*, *47*(12), 1504-1516.
- Dunn, L. M., Dunn, L. M., & Theriault-Whalen, C. (1993). *EVIP: échelle de vocabulaire en images Peabody*. Pearson Canada Assessment.
- Elbro, C. (1989). Morphological awareness in dyslexia. In *Brain and Language* (pp. 279-291). Palgrave Macmillan.
- Elbro, C., & Arnbak, E. (1996). The role of morpheme recognition and morphological awareness in dyslexia. *Annals of dyslexia*, *46*(1), 209-240.
- Elbro, C., Nielsen, I., & Petersen, D. K. (1994). Dyslexia in adults: Evidence for deficits in non-word reading and in the phonological representation of lexical items. *Annals of dyslexia*, *44*(1), 203-226.

- François, C., Cunillera, T., Garcia, E., Laine, M., & Rodriguez-Fornells, A. (2017).

 Neurophysiological evidence for the interplay of speech segmentation and word-referent mapping during novel word learning. *Neuropsychologia*, *98*, 56-67.
- Haft, S. L., Myers, C. A., & Hoeft, F. (2016). Socio-emotional and cognitive resilience in children with reading disabilities. *Current Opinion in Behavioral Sciences*, *10*, 133-141.
- Hagoort, P. (2014). Nodes and networks in the neural architecture for language: Broca's region and beyond. *Current opinion in Neurobiology*, *28*, 136-141.
- Hebert, M., Zhang, X., & Parrila, R. (2018). Examining reading comprehension text and question answering time differences in university students with and without a history of reading difficulties. *Annals of dyslexia*, *68*(1), 15-24.
- Hennessey, N. W., Deadman, A., & Williams, C. (2012). Semantic effects on word naming in children with developmental dyslexia. *Journal of Research in Reading*, 35(3), 267-286.
- Holcomb, P. J., & Neville, H. J. (1990). Auditory and visual semantic priming in lexical decision: A comparison using event-related brain potentials. *Language and cognitive processes*, *5*(4), 281-312.
- Jasper, H. H. (1958). The ten-twenty electrode system of the International Federation. *Electroencephalogr. Clin. Neurophysiol.*, *10*, 370-375.
- Junge, C., Cutler, A., & Hagoort, P. (2012). Electrophysiological evidence of early word learning. *Neuropsychologia*, *50*(14), 3702-3712.
- Kimppa, L., Shtyrov, Y., Partanen, E., & Kujala, T. (2018). Impaired neural mechanism for online novel word acquisition in dyslexic children. *Scientific reports*, 8(1), 12779.
- Kutas, M., & Hillyard, S. A. (1980). Reading senseless sentences: Brain potentials reflect semantic incongruity. *Science*, *207*(4427), 203-205.
- Kutas, M., & Hillyard, S. A. (1984). Brain potentials during reading reflect word expectancy and semantic association. *Nature*, *307*(5947), 161.
- Kutas, M., Van Petten, C., & Besson, M. (1988). Event-related potential asymmetries during the reading of sentences. *Electroencephalography and clinical neurophysiology*, 69(3), 218-233.

- Law, J. M., Wouters, J., & Ghesquière, P. (2015). Morphological awareness and its role in compensation in adults with dyslexia. Dyslexia, 21(3), 254-272.
- Law, J. M., Veispak, A., Vanderauwera, J., & Ghesquière, P. (2017). Morphological awareness and visual processing of derivational morphology in high-functioning adults with dyslexia: An avenue to compensation?. *Applied Psycholinguistics*, *39*(3), 483-506.
- Livingston, L. A., & Happé, F. (2017). Conceptualising compensation in neurodevelopmental disorders: Reflections from autism spectrum disorder. *Neuroscience & Biobehavioral Reviews*, 80, 729-742.
- Martin, J., Colé, P., Leuwers, C., Casalis, S., Zorman, M., & Sprenger-Charolles, L. (2010).

 Reading in French-speaking adults with dyslexia. *Annals of Dyslexia*, 60(2), 238-264.
- Martin, J., Frauenfelder, U. H., & Cole, P. (2013). Morphological awareness in dyslexic university students. *Applied Psycholinguistics*, 1-21.
- Mestres-Missé, A., Rodriguez-Fornells, A., & Münte, T. F. (2006). Watching the brain during meaning acquisition. *Cerebral Cortex*, *17*(8), 1858-1866.
- Meyer, D. E., & Schvaneveldt, R. W. (1971). Facilitation in recognizing pairs of words: evidence of a dependence between retrieval operations. *Journal of experimental psychology*, 90(2), 227.
- Nobre, A. D. P., & Salles, J. F. D. (2016). Lexical-semantic processing and reading: Relations between semantic priming, visual word recognition and reading comprehension. *Educational Psychology*, *36*(4), 753-770.
- Noordenbos, M. W., Segers, E., Serniclaes, W., Mitterer, H., & Verhoeven, L. (2012). Neural evidence of allophonic perception in children at risk for dyslexia. *Neuropsychologia*, 50(8), 2010-2017.
- Noordenbos, M. W., & Serniclaes, W. (2015). The categorical perception deficit in dyslexia: A meta-analysis. *Scientific Studies of Reading*, *19*(5), 340-359.
- Perry, C., Zorzi, M., & Ziegler, J. C. (2019). Understanding Dyslexia Through Personalized Large-Scale Computational Models. *Psychological science*, *30*(3), 386-395.

- Pritchard, S. C., Coltheart, M., Palethorpe, S., & Castles, A. (2012). Nonword reading:

 Comparing dual-route cascaded and connectionist dual-process models with human data. *Journal of Experimental Psychology: Human Perception and Performance, 38*(5), 1268.
- Quémart, P., & Casalis, S. (2015). Visual processing of derivational morphology in children with developmental dyslexia: Insights from masked priming. *Applied Psycholinguistics*, *36*(2), 345-376.
- Ramus, F. (2003). Developmental dyslexia: specific phonological deficit or general sensorimotor dysfunction?. *Current opinion in neurobiology*, *13*(2), 212-218.
- Ramus, F. (2014). Should there really be a 'Dyslexia debate'?. Brain, 137(12), 3371-3374.
- Ramus, F., & Szenkovits, G. (2008). What phonological deficit?. *The Quarterly Journal of Experimental Psychology*, *61*(1), 129-141.
- Ramus, F., Rosen, S., Dakin, S. C., Day, B. L., Castellote, J. M., White, S., & Frith, U. (2003).

 Theories of developmental dyslexia: insights from a multiple case study of dyslexic adults. *Brain*, *126*(4), 841-865.
- Raven, J. R., & Raven, J. C., & Court JH. (1998). *Manual for Raven's progressive matrices and vocabulary scales*.
- Robichon, F., Besson, M., & Habib, M. (2002). An electrophysiological study of dyslexic and control adults in a sentence reading task. *Biological psychology*, *59*(1), 29-53.
- Rodríguez-Fornells, A., Cunillera, T., Mestres-Missé, A., & de Diego-Balaguer, R. (2009).

 Neurophysiological mechanisms involved in language learning in adults. *Philosophical Transactions of the Royal Society B: Biological Sciences*, *364*(1536), 3711-3735.
- Sadakata, M., & McQueen, J. M. (2014). Individual aptitude in Mandarin lexical tone perception predicts effectiveness of high-variability training. *Frontiers in psychology*, *5*, 1318.
- Saksida, A., Iannuzzi, S., Bogliotti, C., Chaix, Y., Démonet, J. F., Bricout, L., ... & George, F. (2016). Phonological skills, visual attention span, and visual stress in developmental dyslexia. *Developmental psychology*, *52*(10), 1503.

- Savill, N., Ellis, A. W., & Jefferies, E. (2017). Newly-acquired words are more phonologically robust in verbal short-term memory when they have associated semantic representations. *Neuropsychologia*, *98*, 85-97.
- Schiff, R., Cohen, M., Ben-Artzi, E., Sasson, A., & Ravid, D. (2016). Auditory morphological knowledge among children with developmental dyslexia. *Scientific Studies of Reading*, *20*(2), 140-154.
- Schiff, R., Cohen, M., Marton, R., & Sasson, A. (2019). Auditory Morphological Knowledge in Adults with Dyslexia: The Importance of Semantic Information. *Scientific Studies of Reading*, 1-17.
- Serniclaes, W., Van Heghe, S., Mousty, P., Carré, R., & Sprenger-Charolles, L. (2004).

 Allophonic mode of speech perception in dyslexia. *Journal of experimental child*psychology, 87(4), 336-361.
- Silva, P. B., Ueki, K., Oliveira, D. G., Boggio, P. S., & Macedo, E. C. (2016). Early Stages of Sensory Processing, but Not Semantic Integration, Are Altered in Dyslexic Adults. *Frontiers in psychology*, 7, 430.
- Snodgrass, J. G., & Vanderwart, M. (1980). A standardized set of 260 pictures: norms for name agreement, image agreement, familiarity, and visual complexity. *Journal of experimental psychology: Human learning and memory*, *6*(2), 174.
- Sprenger-Charolles, L., Colé, P., Béchennec, D., & Kipffer-Piquard, A. (2005). French normative data on reading and related skills from EVALEC, a new computerized battery of tests (end Grade 1, Grade 2, Grade 3, and Grade 4). Revue européenne de psychologie appliquée/European Review of Applied Psychology, 55(3), 157-186.
- Swanson, H. L., & Hsieh, C. J. (2009). Reading disabilities in adults: A selective meta-analysis of the literature. *Review of educational Research*, *79*(4), 1362-1390.
- Szenkovits, G., Darma, Q., Darcy, I., & Ramus, F. (2016). Exploring dyslexics' phonological deficit II: Phonological grammar. *First language*, *36*(3), 316-337.
- Thomson, J. M., & Goswami, U. (2010). Learning novel phonological representations in developmental dyslexia: Associations with basic auditory processing of rise time and phonological awareness. *Reading and Writing*, *23*(5), 453-473.

- Tremblay, K., Kraus, N., & McGee, T. (1998). The time course of auditory perceptual learning: neurophysiological changes during speech-sound training. *Neuroreport*, *9*(16), 3557-3560.
- Tyler, M. D., Best, C. T., Faber, A., & Levitt, A. G. (2014). Perceptual assimilation and discrimination of non-native vowel contrasts. *Phonetica*, 71(1), 4-21.
- Van Den Brink, D., Brown, C. M., & Hagoort, P. (2001). Electrophysiological evidence for early contextual influences during spoken-word recognition: N200 versus N400 effects. *Journal of cognitive neuroscience*, 13(7), 967-985.
- van der Kleij, S. W., Groen, M. A., Segers, E., & Verhoeven, L. (2019). Enhanced semantic involvement during word recognition in children with dyslexia. *Journal of experimental child psychology*, *178*, 15-29.
- van Rijthoven, R., Kleemans, T., Segers, E., & Verhoeven, L. (2018). Beyond the phonological deficit: Semantics contributes indirectly to decoding efficiency in children with dyslexia. *Dyslexia*, *24*(4), 309-321.
- Wagner, A. D., Schacter, D. L., Rotte, M., Koutstaal, W., Maril, A., Dale, A. M., ... & Buckner, R. L. (1998). Building memories: remembering and forgetting of verbal experiences as predicted by brain activity. *Science*, *281*(5380), 1188-1191.
- White, S., Milne, E., Rosen, S., Hansen, P., Swettenham, J., Frith, U., & Ramus, F. (2006). The role of sensorimotor impairments in dyslexia: a multiple case study of dyslexic children. *Developmental science*, *9*(3), 237-255.
- Wong, P. C., & Perrachione, T. K. (2007). Learning pitch patterns in lexical identification by native English-speaking adults. *Applied Psycholinguistics*, *28*(4), 565-585.